Project name: / Project type: /

# PH 3/2 Glass Table

The fixture is designed based on the principle of a reflective three-shade system, which directs the majority of the light downwards. The shades are made of hand blown opal three-layer glass, which is glossy on top and sandblasted matte on the underside, giving a soft and diffused light distribution.





Chapung SeBali Resort & Spa



**American Heart Institute** 



## **Product info**

## Mounting

Cord type: Black. Cord length: 10'. Switch: In-line on/off switch provided.

#### Finish

Black metalized or high lustre chrome plated. White opal glass.

#### Materials

Base: Black metalized or high lustre chrome plated, brass. Shades: Hand blown white opal glass. Top plate: Black metalized or high lustre chrome plated, spun brass. Stem: Black metalized or high lustre chrome plated, brass.

## Sizes and weight

Width x Height x Length (in.) | 11.4 x 18.6 x 11.4 Max 6.6 lbs

#### Compliance

cULus, Dry location.

## Light source

1x10W G16.5/candelabra

# **Product family**



PH 3/2 Pendant

# 0 11.3" 0 6.1"

# **Product variants**

Color	Cable type	Light source	Voltage frequency
Black metalized	BLK	1x10W G16.5/candelabra	120V
Brass metalized	WHT		
High lustre chrome plated			



# **Product description**

Portable fixture.
Terse and iconic design.
The size of the three shades is adjusted for optimum performance and comfort.
Interior surfaces of glass shades sandblasted to diffuse light.
Member of a family products of various sizes and type.

# Mounting

Portable fixture plugs into standard wall outet.

# Light description

The fixture emits glare free, comfortable light.

## Design

Poul Henningsen

## Material

Shades:mouth blown white glass, 1. 5mm (0. 06") thick.
Struts: chrome plated steel.
Base: steel with black or silver chrome-plated brass cover.
Stem: extruded steel, black or silver chrome plated, 1. 5mm (0. 06") thick.

Switch: on/off, phenolic, on base. Socket: phenolic, candelabra base for G16. 5, frosted envelope lamps.

# Weight

Min: 6.548 lbs Max: 6.629 lbs

## **Finish**

Black metalized, Brass metalized, High lustre chrome plated

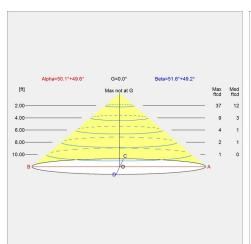


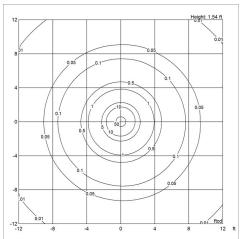
# Voltage

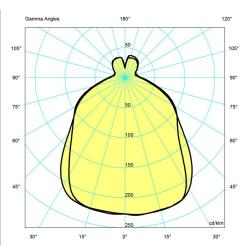
120V

# Light distribution diagrams

Cartesian Isolux Polar







# Spare parts & accessories

Product	Variant number
FINGER SCREW SS M3X12 (3PCS) LOWER	5744610528
PH 3-2, MIDDLE SHADE, GLASS	5741481598
PH 3-2, LOWER SHADE, GLASS	5741481608
PH 3-2 TABLE/WALL, TOP SHADE, GLASS	5741481585
FINGER SCREW SS M2X8 (3PCS) MIDDLE	5744611116
FINGER SCREW BRASS RAW M2X8 (3PCS)MIDDLE	5744611271
FINGER SCREW BRASS RAW M3X12 (3PCS)LOWER	5744611284

