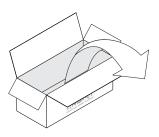
# Ethnicraft

## 12345 - 12346 OAK BURUNG STORAGE CUPBOARD - BLACK ASSEMBLY INSTRUCTION FOR CUPBOARD INSTALLATION

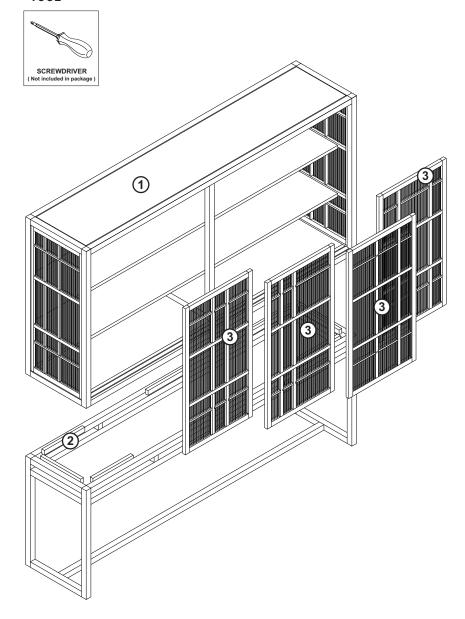
### **HARDWARE**







#### **TOOL**



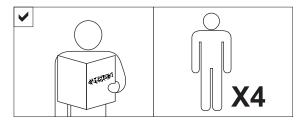
## **IN YOUR PACKAGE:**

ASSEMBLY INSTRUCTION HARDWARE ( AS LISTED ABOVE)

- PARTS TO BE INSTALLED

  1. STORAGE CUPBOARD 1pc
  2. LEG 1 set
  3. DOORS 4pcs

### **NOTICE**



#### **SYMBOLS**



DIRECTION





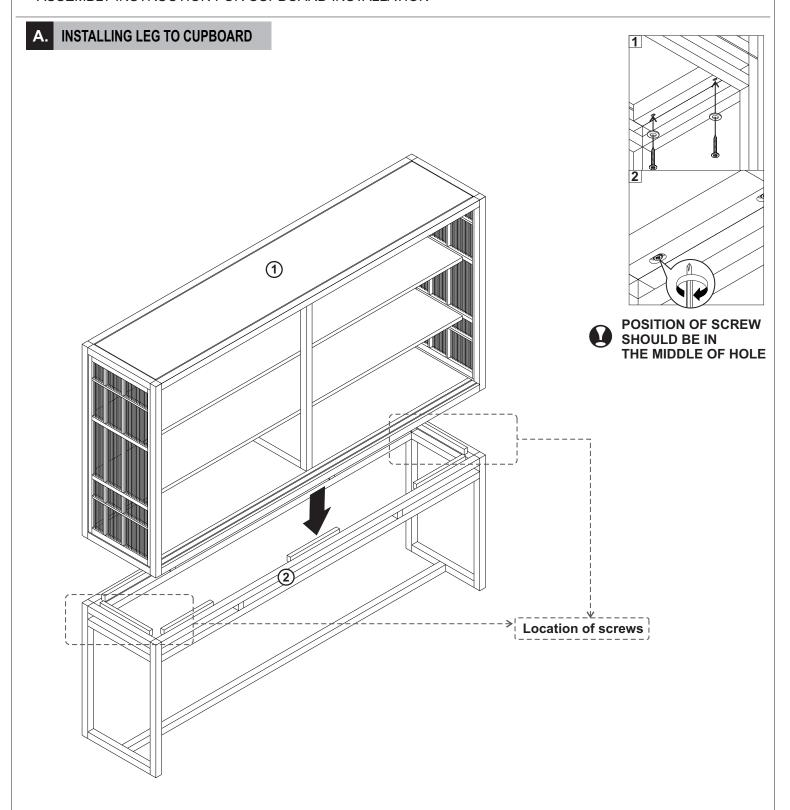
TO TIGHTEN



USE HAND



12345 - 12346 OAK BURUNG STORAGE CUPBOARD - BLACK ASSEMBLY INSTRUCTION FOR CUPBOARD INSTALLATION





# Ethnicraft

12345 - 12346 OAK BURUNG STORAGE CUPBOARD - BLACK ASSEMBLY INSTRUCTION FOR CUPBOARD INSTALLATION

INSTALLING THE DOORS

