


281, 351 and 1431 Series Parts Manual



For assistance, contact SARGENT at 800-727-5477 or www.sargentlock.com

This product can expose you to lead which is known to the state of California to cause cancer and birth defects or other reproductive harm. For more information go to www.P65warnings.ca.gov. 08/2018

ASSA ABLOY, the global leader in door opening solutions



Table of Contents	2
281 Series Door Closer Body Assembly & Cover	3
351 Series Door Closer Body Assembly & Cover	4
1430/1431 Series Door Closer Body Assembly & Cover	5
25-O/OZ/OZA Regular Arm	6
25-H / PH9 "UH" Holder Arm	7
25-P9 Parallel Arm	8
25-PF9 Fusible Link Holder Arm	9
25-P10/SP10 Heavy Duty Parallel Arm	10
25-CPS Heavy Duty Parallel Arm with Compression Stop	11
25-CPSH Heavy Duty Parallel Arm with Hold Open and Compression Stop	12
25-PS Heavy Duty Parallel Arm with Stop	13
25-PSH Heavy Duty Parallel Arm with Hold Open and Stop	14
25-OT Track Type Arm, Pull Side	15
25-OTB Track Type Arm With Bumper, Pull Side	16
25-HT Track Type Arm With Hold Open, Pull Side	17
25-HTB Track Type, Hold Open With Bumper, Pull Side	18
25-POT Track Type Arm, Push Side	19
25-POTB Track Type Arm With Bumper, Push Side	20
25-PHT Track Type Arm With Hold Open, Push Side	21
25-PHTB Track Type Arm, Hold Open With Bumper, Push Side	22
25-0D Track Type Arm, Double Egress	23
25-0DB Track Type Arm with Bumper, Double Egress	24
25-HD Track Type Arm With Hold Open, Double Egress	25
25-HDB Arm And Track Assembly	26
25-ODS Arm And Track Assembly	27
25- ODSB Arm And Track Assembly	28
25- HDS Arm And Track Assembly	29
25- HDSB Arm And Track Assembly	30
25-OTP Pocket Application Arm & Track Assembly	31
25-OP Pocket Arm Assembly	32

The warranty on SARGENT[®] products becomes void if the product is modified in any way, regardless of whether the modification causes or contributes to any alleged defect. If a SARGENT product is modified it may no longer meet industry certification and quality control standards applicable to the original product and is no longer a genuine SARGENT product.

Copyright ©2018 Sargent Manufacturing Company, an ASSA ABLOY Group company. All rights reserved. Reproduction in whole or in part without the express written permission of Sargent Manufacturing Company is prohibited.

2/19

281 Series Door Closer Body Assembly & Cover

SARGENT ASSA ABLOY

ltem	Assy No.	Part No.	Description	Req'd	
		13-281 281	Case		
1		13-281-DA 281	Delayed action case	1	
		13-281-ABC 281	Advanced backcheck case		
2		63-0555	Mounting bracket	1	
3		281-C**	Plastic cover non-handed		
4		281-MC-LH*	Metal cover L.H. (see note)	1	
4		281-MC-RH*	Metal cover R.H. (see note)	1	
			Arm mounting screw #12-24 x 3/8"	1	
			Arm mounting screw washer	1	
5	5 63-3481* Screw pack		Cover screw #8-32 x 5/16"	2	
			Case/bracket mounting screw #12-24 x 5/8"	8	
		01-9118	Self drilling tapping case mounting screw	4	
6		01-2300	Wood screw #12 x 1-1/2" (optional)	4	

*Finish required:

Powder coat finishes - EB, EN, ED, EP, EAB Plated finishes - 3, 4, 9, 10, 1 OB, 26, 26D **Powder coat finishes only Note: Specify arm being used

> > The warranty on SARGENT® products becomes void if the product is modified in any way, regardless of whether the modification causes or contributes to any alleged defect. If a SARGENT product is modified it may no longer meet industry certification and quality control standards applicable to the original product and is no longer a genuine SARGENT product.

Copyright ©2019 Sargent Manufacturing Company, an ASSA ABLOY Group company. All rights reserved. Reproduction in whole or in part without the express written permission of Sargent Manufacturing Company is prohibited.

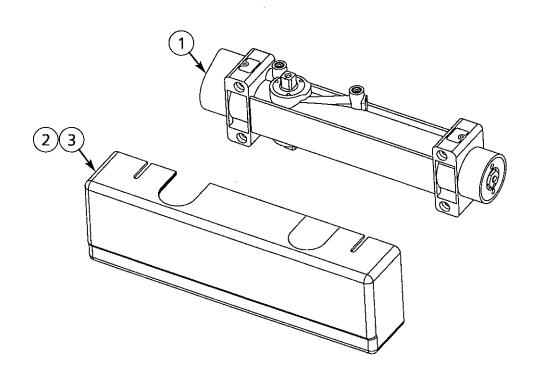
351 Series Door Closer Body Assembly & Cover

SARGENT ASSA ABLOY

ltem	Assy No.	Part No.	Description	Req'd	
1		13-351 351	Case	1	
		13-351-DA 351	Delayed action case		
2		351-C**	Plastic cover non-handed	1	
3		351-MC-	351-MC-LH*	Metal cover L.H. (see note)	1
3		351-MC-RH*	Metal cover R.H. (see note)		
	4 63-3684* Screw pack		Arm mounting screw #12-24 x 3/8"	1	
			Arm mounting screw washer	1	
4			Cover screw #8-32 x 5/16"	2	
			Case mounting screw #12-24 x 2-1/4"	4	
		01-9120	Self drilling tapping case mounting screw	4	
5		01-2306	Wood screw #12 x 3" (optional)	4	

*Finish required:

Powder coat finishes - EB, EN, ED, EP, EAB Plated finishes - 3, 4, 9, 10, 108, 26, 26D ** Powder coat finishes only Note: Specify arm being used



The warranty on SARGENT® products becomes void if the product is modified in any way, regardless of whether the modification causes or contributes to any alleged defect. If a SARGENT product is modified it may no longer meet industry certification and quality control standards applicable to the original product and is no longer a genuine SARGENT product.

Copyright ©2019 Sargent Manufacturing Company, an ASSA ABLOY Group company. All rights reserved. Reproduction in whole or in part without the express written permission of Sargent Manufacturing Company is prohibited.

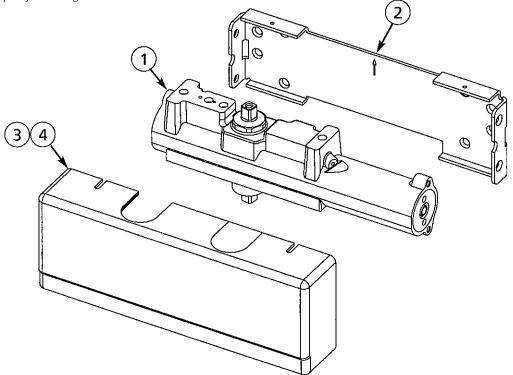
1430/1431 Series Door Closer Body Assembly & Cover

SARGENT
ASSA ABLOY

ltem	Assy. No.	Part No.	Description	Req'd
		13-1430 1430	Case	
_		13-1430-DA 1	430 Delayed action case	1
1		13-1431 1431	Case	
		13-1431-DA	1431 Delayed action case	
2		1430-C**	Plastic cover non-handed	1
2		1430-MC-LH*	Metal cover L.H. (see note)	1
3		1430-MC-RH*	Metal cover R.H. (see note)	
4		64-0180	Metal cover sunnort	1
			Arm mounting screw 1112-24 x 3/8"	1
			Arm mounting screw washer	1
5			Cover screw 118-32 x 5/16"	1
5	64-2407* Screw pack		Cover screw 118-32 x 1-1/4"	1
			Case mounting screw 1112-24 x 5/8"	4
		01-9118	Self drilling tapping case mounting screw	4
6] [64-0175	Plastic cover support	1
7		01-2300	Wood screw 1112 x 1-1/2" (optional)	4

*Finish required:

Powder coat finishes - EB, EN, ED, EP, EAB Plated finishes - 3, 4, 9, 10, 108, 26, 26D **Powder coat finishes only Note: Specify arm being used

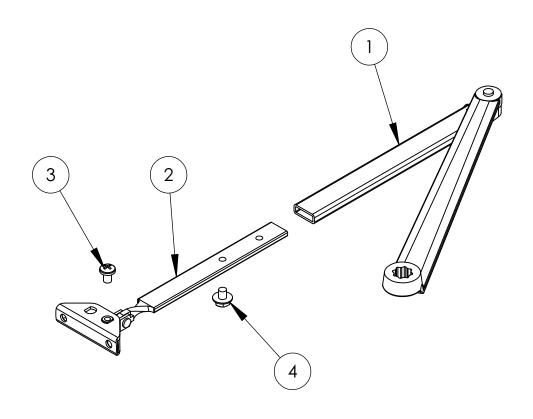


The warranty on SARGENT[®] products becomes void if the product is modified in any way, regardless of whether the modification causes or contributes to any alleged defect. If a SARGENT product is modified it may no longer meet industry certification and quality control standards applicable to the original product and is no longer a genuine SARGENT product.



Item No.	Part No.	Description	Qty.
1	*63-2607	Main arm & link assembly	1
	*63-2216	O foot assembly (Ref. swivel arm length 7 - 9/16") standard	
2	*63-2217	OZ foot assembly (Ref. swivel arm length 10 - 11/16")	1
	*63-2218	OZA foot assemblt (Ref. swivel arm length 13 - 13/16")	
3	*01-1140	1/4 -24 UNC x 3/8" length	1
4	61-0308	Swivel arm screw	1

* Specify finish



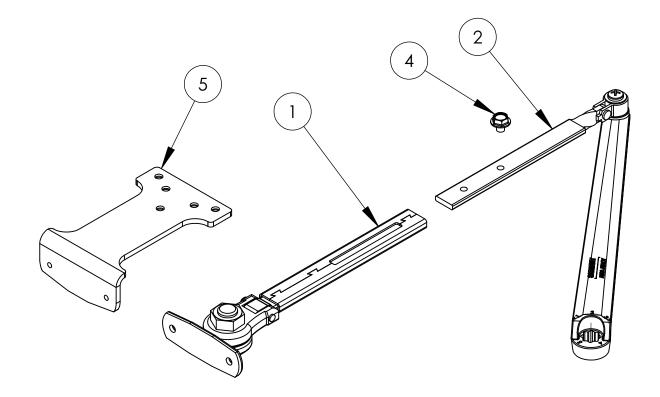
Finish Required: Powder Coat Finishes - EB, EN, ED, EP, EAB

2/19

6

The warranty on SARGENT® products becomes void if the product is modified in any way, regardless of whether the modification causes or contributes to any alleged defect. If a SARGENT product is modified it may no longer meet industry certification and quality control standards applicable to the original product and is no longer a genuine SARGENT product.

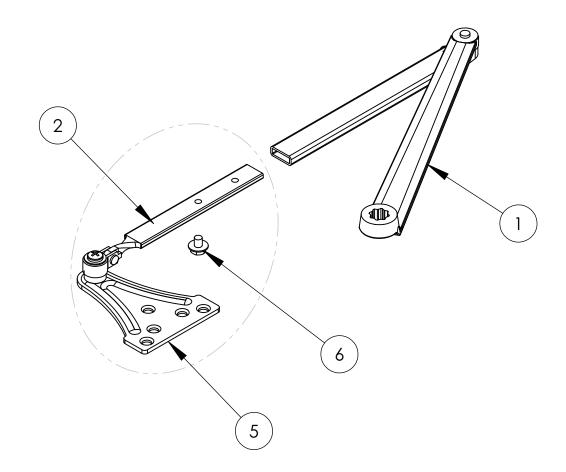
ltem No.	Part No.	Description	Qty.
1	*61-2303	Foot Assembly	1
2	*63-3070	Main Arm & Swivel Assembly	1
3	*64-2407	H Arm Mounting Screw Pack (Not Shown)	1
4	* 61-0308	Swivel Arm Screw	1
5	*125-PH9	Foot Bracket (Only Use For Ph9 Holder Arm)	1



The warranty on SARGENT[®] products becomes void if the product is modified in any way, regardless of whether the modification causes or contributes to any alleged defect. If a SARGENT product is modified it may no longer meet industry certification and quality control standards applicable to the original product and is no longer a genuine SARGENT product.

Copyright ©2018 Sargent Manufacturing Company, an ASSA ABLOY Group company. All rights reserved. Reproduction in whole or in part without the express written permission of Sargent Manufacturing Company is prohibited.

Part No.	Description	Qty.
*63-2607	Main Arm & Link Assembly	1
*63-2271	Foot Assembly	1
*64-2407	P9 Arm Mounting Screw Pack (Not Shown)	1
*01-2300	Wood Screw #12 X 1-1/2" (Not Shown)	5
*125 - P9	Foot Bracket	1
*61-0308	Swivel Arm Screw	1
	*63-2607 *63-2271 *64-2407 *01-2300 *125 - P9	*63-2607 Main Arm & Link Assembly *63-2271 Foot Assembly *64-2407 P9 Arm Mounting Screw Pack (Not Shown) *01-2300 Wood Screw #12 X 1-1/2" (Not Shown) *125 - P9 Foot Bracket



* Finish required: powder coat finishes - EB, EN, ED, EP, EAB For plated finishes consult factory

The warranty on SARGENT® products becomes void if the product is modified in any way, regardless of whether the modification causes or contributes to any alleged defect. If a SARGENT product is modified it may no longer meet industry certification and quality control standards applicable to the original product and is no longer a genuine SARGENT product.

Copyright ©2019 Sargent Manufacturing Company, an ASSA ABLOY Group company. All rights reserved. Reproduction in whole or in part without the express written permission of Sargent Manufacturing Company is prohibited.

 \sim

ltem	Part No.	Description	Qty
1	*63-2487	Foot bracket assembly L.H.	1
	*63-2488	Foot bracket assembly R.H.	1
2	*63-2229	Main arm and link assembly	1
3	*61-0308	Swivel arm screw	1
4	61-0294	Washer	2
5	61-0007	Fusible link 165°	1
	61-0010	Fusible link 135°	1
6	61-0293	Bushing	2
7	01-1140	Screw	2
8	*64-2407	PF9 arm mounting screw pack (not shown)	1
9	*01-2300	Wood screw #12 x 1-1/2" (not shown)	5

* Finish required: Powder coat finishes - EB, EN, ED, EP, EAB

0 ی

0

6

ଭ

0

5

4

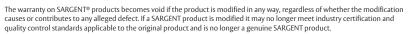
6

6

7

6

۲



Right hand shown

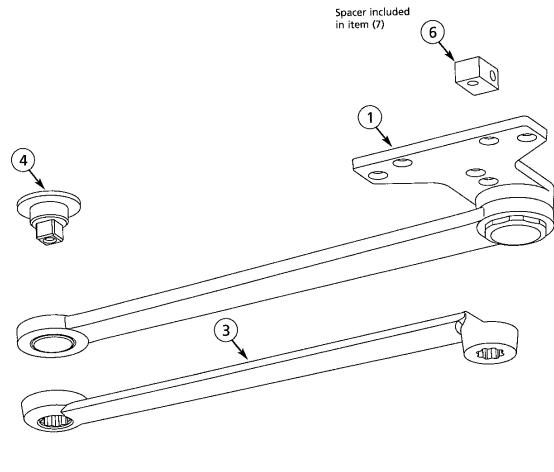
3

Copyright ©2018 Sargent Manufacturing Company, an ASSA ABLOY Group company. All rights reserved. Reproduction in whole or in part without the express written permission of Sargent Manufacturing Company is prohibited.



ltem	Part No.	Description	Qty
1	*63-3727	P10 arm and bracket assembly	1
2	*25-SP10	SP10 security arm assembly (not shown) consists of items 1, 3, 4, 5 permanently assembled	1
3	*63-0641	Main arm	1
4	*63-0700	Pivot	1
5	*01-9145	Screw (pivot)	1
6	63-0191	Spacer	1
7	*63-2392	PI 0/SP10 arm mounting screw pack (not shown)	1
8	*01-2300	Wood screw #12 x 1-1/2" (not shown)	4
9	*01-2303	Wood screw #12 x 2-1/4" (not shown)	1

*Finish required: Powder coat finishes - EB, EN, ED, EP, EAB Plated finishes- 3, 4, 9, 10, 108, 26, 26D





The warranty on SARGENT[®] products becomes void if the product is modified in any way, regardless of whether the modification causes or contributes to any alleged defect. If a SARGENT product is modified it may no longer meet industry certification and quality control standards applicable to the original product and is no longer a genuine SARGENT product.

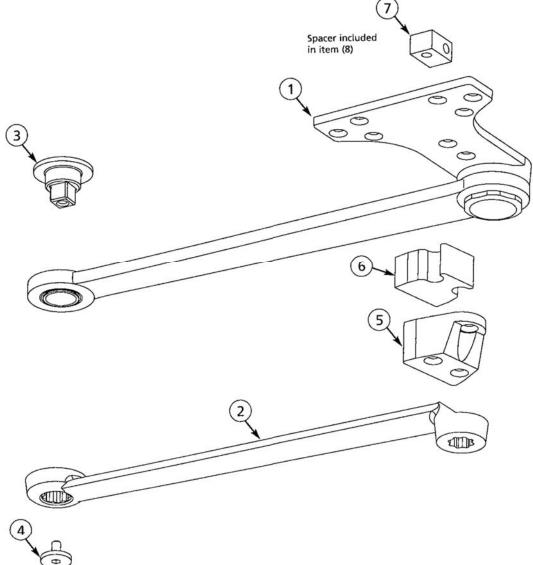
Copyright ©2019 Sargent Manufacturing Company, an ASSA ABLOY Group company. All rights reserved. Reproduction in whole or in part without the express written permission of Sargent Manufacturing Company is prohibited.

25-CPS Heavy Duty Parallel Arm with Compression Stop

SARGENT ASSA ABLOY

ltem	Part No.	Description	Qty	Comments
1	*63-3830	CPS arm and bracket assembly	1	
2	*63-0641	Main arm	1	
3	*63-0700	Pivot	1	
4	4 *01-9145 s *63-0516 6 63-3493 7 63-0191	Screw (pivot)	1	
S		Bumper holder	1	
6		Bumper	1	Included in item (8)
7		Spacer	1	
8	*63-2398	CPS arm mounting screwpack (not shown)	1	
9	*01-2300 Wood screw #12 x 1-1 /2" (not showr		4	
10	*01-2303	Wood screw #12 x 2-1/4" (not shown)	3	

* Finish required: Powder coat finishes - EB, EN, ED, EP, EAB Plated finishes - 3, 4, 9, 10, 1 OB, 26, 26D



The warranty on SARGENT® products becomes void if the product is modified in any way, regardless of whether the modification causes or contributes to any alleged defect. If a SARGENT product is modified it may no longer meet industry certification and quality control standards applicable to the original product and is no longer a genuine SARGENT product.

Copyright ©2018 Sargent Manufacturing Company, an ASSA ABLOY Group company. All rights reserved. Reproduction in whole or in part without the express written permission of Sargent Manufacturing Company is prohibited.

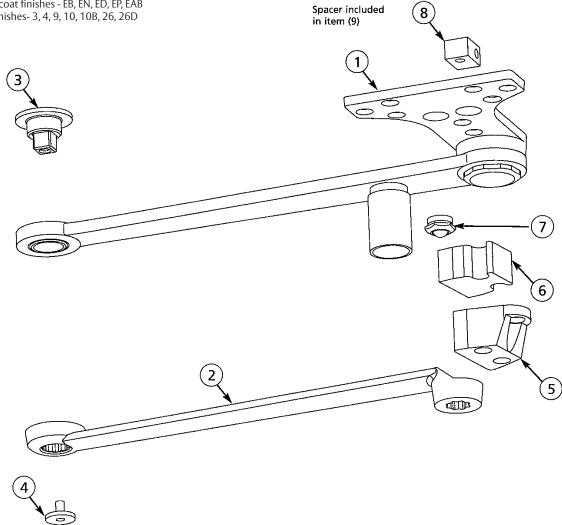
25-CPSH Heavy Duty Parallel Arm with Hold Open and Compression Stop

SARGENT	
ASSA ABLOY	Г

ltem	Part No.	Description	Qty	Comments
1	*63-3836	CPSH arm assembly	1	
2	*63-0641	Main arm	1	
3	*63-0700	Pivot	1	
4	*01-9145	Screw (pivot)	1	
5	*63-0516	Bumper holder	1	
6	63-3493	Bumper	1	Included in item
7	63-3788	Insert	1	(9)
8	63-0191	Spacer	1	
9	*63-3487	CPSH arm mounting screw pack (not shown)	1	
10	*01-2300	Wood screw #12 x 1-1/2" (not shown)	4	
11	*01-2303	Wood screw #12 x 2-1/4" (not shown)	3	

*Finish required:

Powder coat finishes - EB, EN, ED, EP, EAB Plated finishes- 3, 4, 9, 10, 10B, 26, 26D



2/19

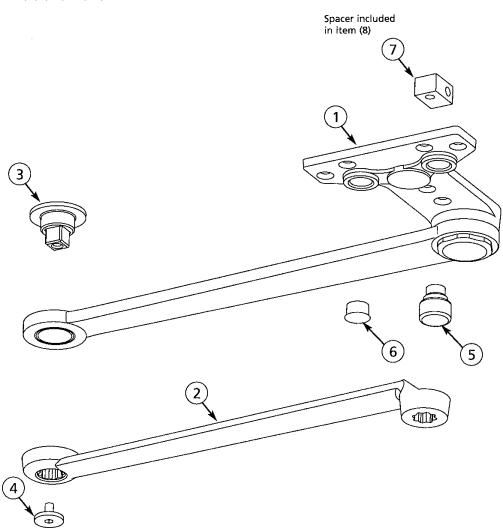
12

The warranty on SARGENT® products becomes void if the product is modified in any way, regardless of whether the modification causes or contributes to any alleged defect. If a SARGENT product is modified it may no longer meet industry certification and quality control standards applicable to the original product and is no longer a genuine SARGENT product.

ltem	Part No.	Description	Qty
1	*63-3837	PS arm and bracket assembly	1
2	*63-0641	Main arm	1
3	*63-0700	Pivot	1
4	*01-9145	Screw (pivot)	1
5	*63-0211	Stop	1
6	01-0864	Hole plug	1
7	63-0191	Spacer	1
8	*63-2392	PS arm mounting screw pack (not shown)	1
9	*01-2300	Wood screw #12 x 1-1/2" (not shown)	4
10	*01-2303	Wood screw #12 x 2-1/4" (not shown)	1

* Finish required:

Powder coat finishes - EB, EN, ED, EP, EAB Plated finishes - 3, 4, 9, 10, 10B, 26, 26D



The warranty on SARGENT® products becomes void if the product is modified in any way, regardless of whether the modification causes or contributes to any alleged defect. If a SARGENT product is modified it may no longer meet industry certification and quality control standards applicable to the original product and is no longer a genuine SARGENT product.

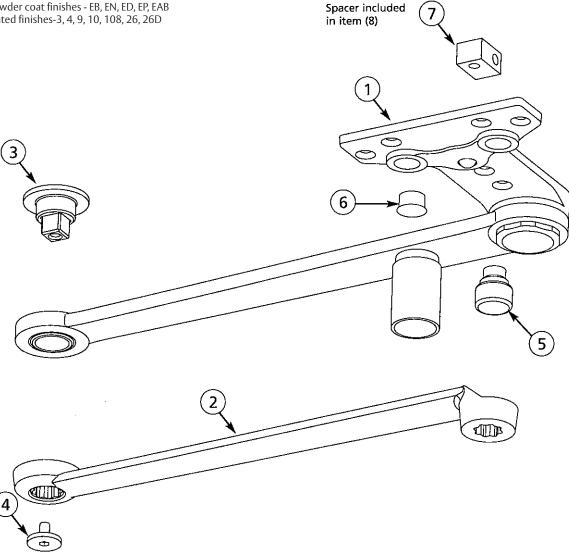
25-PSH Heavy Duty Parallel Arm with Hold Open and Stop



ltem	Part No.	Description	Qty.
1	*63-3833	PSH arm and bracket assembly	1
2	*63-0641	Main arm	1
3	*63-0700	Pivot	1
4	*01-9145	Screw (pivot)	1
5	*63-0211	Stop	1
6	01-0864	Hole plug	1
7	63-0191	Spacer	1
8	*63-2392	PSH arm mounting screw pack (not shown)	1
9	*01-2300	Wood screw #12 x 1-1/2"" (not shown)	4
10	*01-2303	Wood screw #12 x 2-1/4" (not shown)	1

* Finish required:

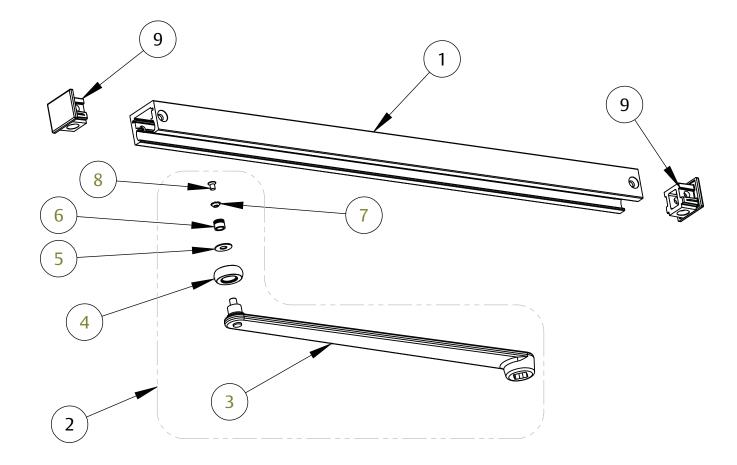
Powder coat finishes - EB, EN, ED, EP, EAB Plated finishes-3, 4, 9, 10, 108, 26, 26D



2/19

The warranty on SARGENT® products becomes void if the product is modified in any way, regardless of whether the modification causes or contributes to any alleged defect. If a SARGENT product is modified it may no longer meet industry certification and quality control standards applicable to the original product and is no longer a genuine SARGENT product.

Item No.	Part No.	Description	Qty.
1	63-0157	Channel Pull	1
2	63-3901	Main Arm Assembly (Track Type)	1
3	63-0629	Main Arm	1
4	63-3900	Roller Assemly	1
5	63-0687	Washer	1
6	63-0738	Roller Bushing	1
7	01-0930	Countersunk Lock Washer	1
8	01-1028	8-32 X 1/4 Flat Undercut Head Screw	1
9	63-0682	End Cap	2



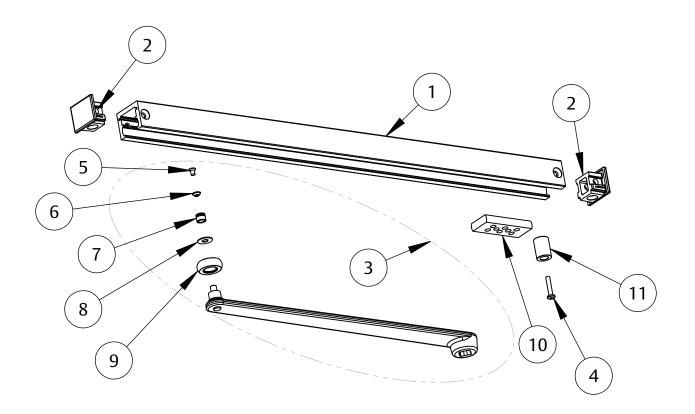
The warranty on SARGENT[®] products becomes void if the product is modified in any way, regardless of whether the modification causes or contributes to any alleged defect. If a SARGENT product is modified it may no longer meet industry certification and quality control standards applicable to the original product and is no longer a genuine SARGENT product.

25-OTB Track Type Arm With Bumper, Pull Side

SARGENT ASSA ABLOY

Item No.	Part No.	Description	Qty.
1	*63-0157	Channel Pull	1
2	*63-0682	End Cap	2
3	*63-3901	Main Arm Assembly (Track Type)	1
4	01-0134	#8-32 X 13/16" Phillips Pan Head Machine Screw	1
5	01-1028	#8-32 X 1/4" Flat Undercut Head Screw	1
6	01-0930	Countersunk Lock Washer	1
7	63-0738	Roller Bushing	1
8	63-0687	Washer	1
9	63-3900	Roller & Bearing Assembly	1
10	63-0377	Bumper	1
11	63-0396	Bumper Stop	1
12	*63-3482	Screw Pack (Not Shown)	1

*Finish Required: Powder Coat Finishes - EB, EN, ED, EP, EA



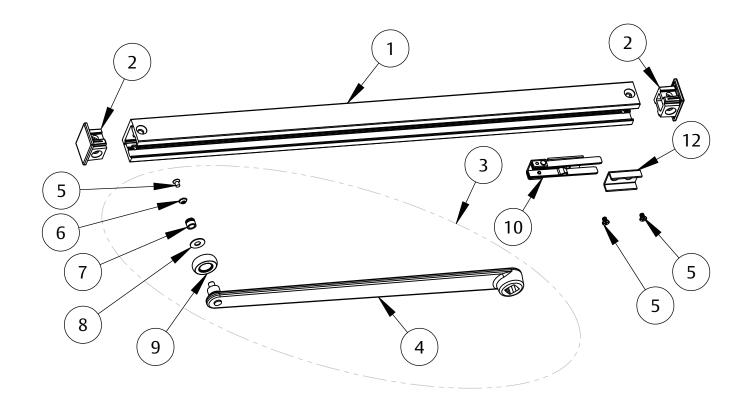
2/19

16

The warranty on SARGENT® products becomes void if the product is modified in any way, regardless of whether the modification causes or contributes to any alleged defect. If a SARGENT product is modified it may no longer meet industry certification and quality control standards applicable to the original product and is no longer a genuine SARGENT product.

ltem No.	Part No.	Description	Qty.
1	*63-0157	Channel Pull	1
2	*63-0682	End Cap	2
3	*63-3901	Main Arm Assembly (Track Type)	1
4	*63-0629	Main Arm	1
5	01-1028	8-32 X 1/4" Flat Undercut Head Screw	3
6	01-0930	Countersunk Lock Washer	1
7	63-0738	Roller Bushing	1
8	63-0687	Washer	1
9	63-3900	Roller & Bearing Assembly	1
10	63-2063	Spring Slide Assembly	1
11	*63-3482	Screw Pack (Not Shown)	1
12	63-0678	Spring Support	1

* Finish Required: Powder Coat Finishes - EB, EN, ED, EP, EAB



The warranty on SARGENT® products becomes void if the product is modified in any way, regardless of whether the modification causes or contributes to any alleged defect. If a SARGENT product is modified it may no longer meet industry certification and quality control standards applicable to the original product and is no longer a genuine SARGENT product.

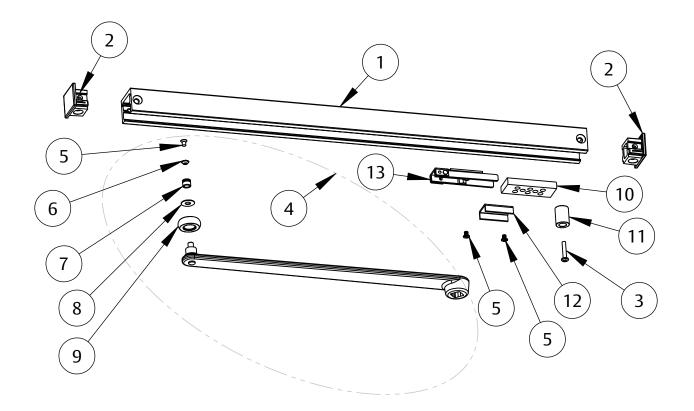
Copyright ©2018 Sargent Manufacturing Company, an ASSA ABLOY Group company. All rights reserved. Reproduction in whole or in part without the express written permission of Sargent Manufacturing Company is prohibited.

25-HTB Track Type, Hold Open With Bumper, Pull Side



Item No.	Part No.	Description	Qty.
1	* 63-0157	Channel Pull	1
2	*63-0682	End Cap	2
3	01-0134	#8-32 X 7/8" Ph Pn Head Machiine Screw	1
4	*63-3901	Main Arm Assembly (Track Type)	1
5	01-1028	#8-32 X 1/4" Flat Undercut Head Screw	3
6	01-0930	Countersunk Lock Washer	1
7	63-0738	Roller Bushing	1
8	63-0687	Washer	1
9	63-3900	Roller & Bearing Assembly	1
10	63-0377	Bumper	1
11	63-0396	Bumper Stop	1
12	63-0678	Spring Support	1
13	63-2063	Spring Slide Assembly	1
14	*63-3482	Screw Pack (Not Shown)	1

*Finish Required: Powder Coat Finishes - EB, EN, ED, EP, EAB



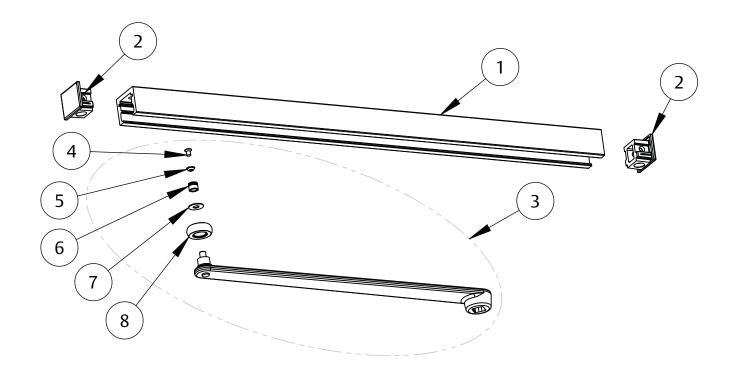
2/19

18

The warranty on SARGENT® products becomes void if the product is modified in any way, regardless of whether the modification causes or contributes to any alleged defect. If a SARGENT product is modified it may no longer meet industry certification and quality control standards applicable to the original product and is no longer a genuine SARGENT product.

ltem No.	Part No.	Description	Qty.
1	63-0159	*Channel Push	1
2	63-0682	*End Cap	2
3	63-3901	*Main Arm Assembly (Track Type)	1
4	01-1028	8-32 X 1/4" Flat Undercut Head Screw	1
5	01-0930	Countersunk Lock Washer	1
6	63-0738	Roller Bushing	1
7	63-0687	Washer	1
8	63-3900	Roller & Bearing Assembly	1
9	63-3482	*Screw Pack (Not Shown)	1

* Finish Required: Powder Coat Finishes - EB, EN, ED, EP, EAB



The warranty on SARGENT[®] products becomes void if the product is modified in any way, regardless of whether the modification causes or contributes to any alleged defect. If a SARGENT product is modified it may no longer meet industry certification and quality control standards applicable to the original product and is no longer a genuine SARGENT product.

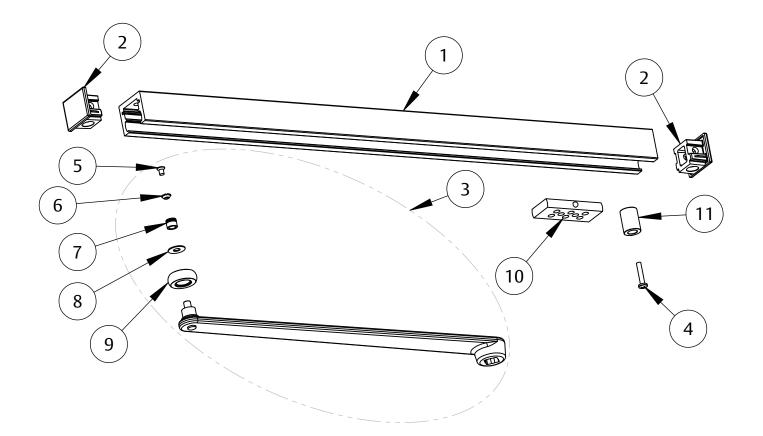
Copyright ©2018 Sargent Manufacturing Company, an ASSA ABLOY Group company. All rights reserved. Reproduction in whole or in part without the express written permission of Sargent Manufacturing Company is prohibited.

25-POTB Track Type Arm With Bumper, Push Side

S	AR	GE	NT
A	SSA	AB	

Item No.	Part No.	Description	Qty.
1	*63-0159	Channel Push	1
2	*63-0682	End Cap	2
3	*63-3901	Main Arm Assembly (Track Type)	1
4	01-0134	#8-32 X 7/8" Phillips Pan Head Machine Screw	1
5	01-1028	8-32 X 1/4" Flat Undercut Head Screw	1
6	01-0930	Countersunk Lock Washer	1
7	63-0738	Roller Bushing	1
8	63-0687	Washer	1
9	63-3900	Roller & Bearing Assembly	1
10	63-0377	Bumper	1
11	63-0396	Bumper Stop	1
12	*63-3482	Screw Pack (Not Shown)	1

*Finish Required: Powder Coat Finishes - EB, EN, ED, EP, EAB



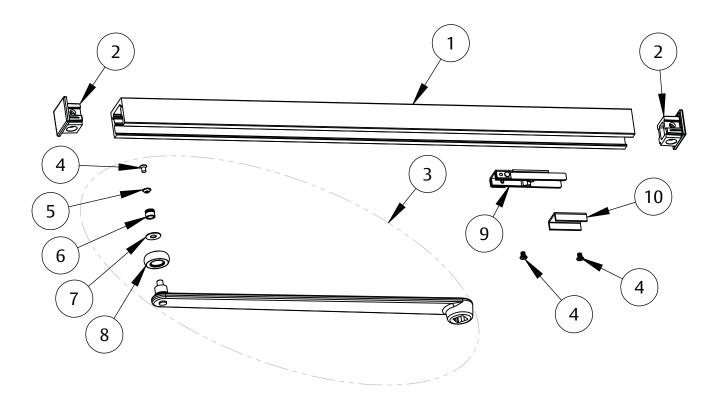
The warranty on SARGENT® products becomes void if the product is modified in any way, regardless of whether the modification causes or contributes to any alleged defect. If a SARGENT product is modified it may no longer meet industry certification and quality control standards applicable to the original product and is no longer a genuine SARGENT product.

Copyright ©2019 Sargent Manufacturing Company, an ASSA ABLOY Group company. All rights reserved. Reproduction in whole or in part without the express written permission of Sargent Manufacturing Company is prohibited.

25-PHT Track Type Arm With Hold Open, Push Side

ltem No.	Part No.	Description	Qty.
1	*63-0159	Channel Push	1
2	*63-0682	End Cap	2
3	*63-3901	Main Arm Assembly (Track Type)	1
4	01-1028	8-32 X 1/4" Flat Undercut Head Screw	3
5	01-0930	Countersunk Lock Washer	1
6	63-0738	Roller Bushing	1
7	63-0687	Washer	1
8	63-3900	Roller & Bearing Assembly	1
9	63-2063	Spring Slide Assembly	1
10	63-0678	Spring Support	1
11	*63-3482	Screw Pack (Not Shown)	1

*Finish Required: Powder Coat Finishes - EB, EN, ED, EP, EAB



The warranty on SARGENT® products becomes void if the product is modified in any way, regardless of whether the modification causes or contributes to any alleged defect. If a SARGENT product is modified it may no longer meet industry certification and quality control standards applicable to the original product and is no longer a genuine SARGENT product.

Copyright ©2018 Sargent Manufacturing Company, an ASSA ABLOY Group company. All rights reserved. Reproduction in whole or in part without the express written permission of Sargent Manufacturing Company is prohibited.

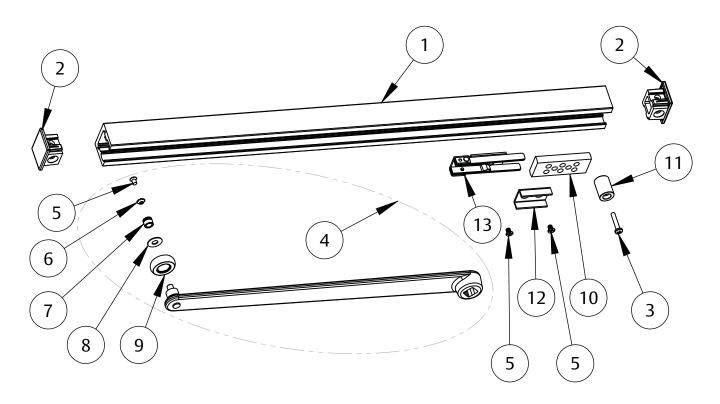
2/19

25-PHTB Track Type Arm, Hold Open With Bumper, Push Side

SARGENT	
ASSA ABLOY	

Item No.	Part No.	Description	Qty.
1	*63-0159	Channel Push	1
2	*63-0682	End Cap	2
3	01-0134	#8-32 X 7/8" Ph Pn Head Machine Screw	1
4	*63-3901	Main Arm Assembly (Track Type)	1
5	01-1028	#8-32 X 1/4" Flat Undercut Head Screw	3
6	01-0930	Countersunk Lock Washer	1
7	63-0738	Roller Bushing	1
8	63-0687	Washer	1
9	63-3900	Roller & Bearing Assembly	1
10	63-0377	Bumper	1
11	63-0396	Bumper Stop	1
12	63-0678	Spring Support	1
13	63-2063	Spring Slide Assembly	1
14	*63-3482	Screw Pack (Not Shown)	1

*Finish Required: Powder Coat Finishes - EB, EN, ED, EP, EAB



22

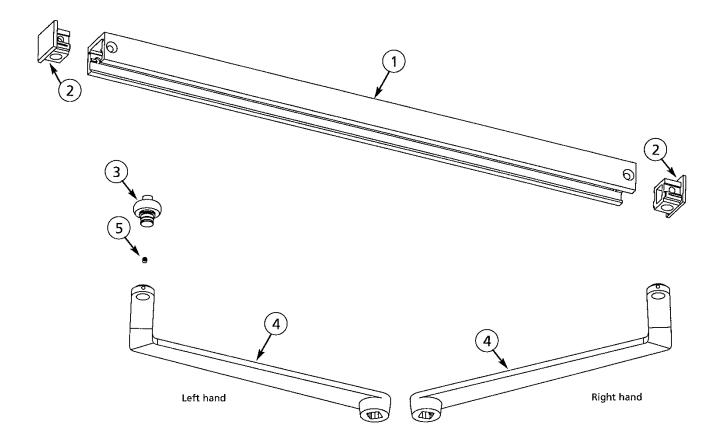
The warranty on SARGENT® products becomes void if the product is modified in any way, regardless of whether the modification causes or contributes to any alleged defect. If a SARGENT product is modified it may no longer meet industry certification and quality control standards applicable to the original product and is no longer a genuine SARGENT product.

25-0D Track Type Arm, Double Egress

SARGENT ASSA ABLOY

ltem	Part No.	Description	Qty
1	* 63-0157	Channel - pull	1
2	* 63-0682	Channel end cap	2
3	63-3905	Roller assembly	1
	* 63-0627	Double egress arm (left hand)	1
4	* 63-0628	Double egress arm (right hand)	1
5	01-0287	Socket set screw	1
6	* 63-3482	Screw pack (not shown)	1

*Finish required: Powder coat finishes - EB, EN, ED, EP, EAB



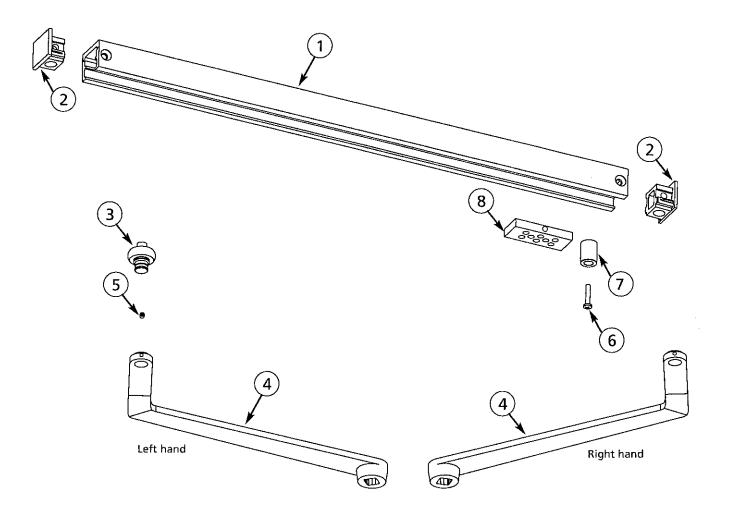
The warranty on SARGENT[®] products becomes void if the product is modified in any way, regardless of whether the modification causes or contributes to any alleged defect. If a SARGENT product is modified it may no longer meet industry certification and quality control standards applicable to the original product and is no longer a genuine SARGENT product.

25-0DB Track Type Arm with Bumper, Double Egress



ltem	Part No.	Description	Qty
1	* 63-0157	Channel - pull	1
2	* 63-0682	Channel end cap	2
3	63-3905	Roller assembly	1
	* 63-0627	Double egress arm (left hand)	1
4	* 63-0628	Double egress arm (right hand)	1
5	01-0287	Socket set screw	1
6	01-0134	#8-32 x 13/16"" Phillips pan head machine screw	1
7	63-0396	Bumper stop	1
8	63-0377	Bumper	1
9	* 63-3482	Screw pack (not shown)	1

*Finish required: Powder coat finishes - EB, EN, ED, EP, EAB



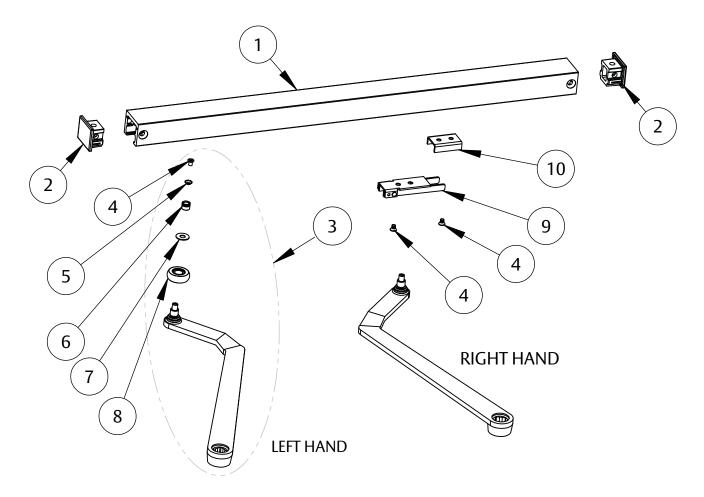
24

The warranty on SARGENT® products becomes void if the product is modified in any way, regardless of whether the modification causes or contributes to any alleged defect. If a SARGENT product is modified it may no longer meet industry certification and quality control standards applicable to the original product and is no longer a genuine SARGENT product.

25-HD Track Type Arm With Hold Open, Double Egress

ltem No.	Part No.	Description	Qty.
1	*63-0157	Channel Pull	1
2	*63-0682	End Cap	2
3	*63-3656	Double Egress Arm Assembly (Left Hand)	1
5	*63-3657	Double Egress Arm (Right Hand)	
4	01-1028	8-32 X 1/4" Flat Undercut Head Screw	2
5	01-0930	Countersunk Lock Washer	1
6	63-0738	Roller Bushing	1
7	63-0687	Washer	1
8	63-3900	Roller & Bearing Assembly	1
9	63-2063	Spring Slide Assembly	1
10	63-0678	Spring Support	1
11	*63-3482	Screw Pack (Not Shown)	1

*Finish Required: Powder Coat Finishes - EB, EN, ED, EP, EAB



The warranty on SARGENT® products becomes void if the product is modified in any way, regardless of whether the modification causes or contributes to any alleged defect. If a SARGENT product is modified it may no longer meet industry certification and quality control standards applicable to the original product and is no longer a genuine SARGENT product.

Copyright ©2018 Sargent Manufacturing Company, an ASSA ABLOY Group company. All rights reserved. Reproduction in whole or in part without the express written permission of Sargent Manufacturing Company is prohibited.

2/19

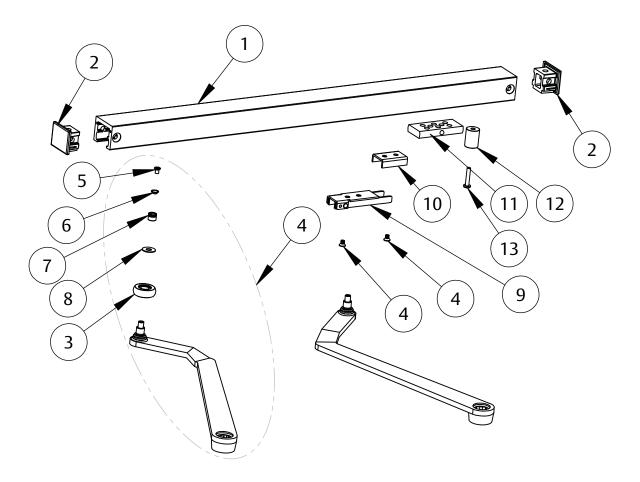
SARGENT

ASSA ABLOY



ltem No.	Part No.	Description	Qty.
1	*63-0157	Channel Pull	1
2	*63-0682	End Cap	2
3	63-3900	Roller & Bearing Assembly	1
4	*63-3656	Double Egress Arm Assembly (Left Hand)	1
4	*63-3657	Double Egress Arm Assembly (Right Hand)	- 1
5	01-1028	8-32 X 1/4 Flat Undercut Head Screw	3
6	01-0930	Countersunk Lock Washer	1
7	63-0738	Roller Bushing	1
8	63-0687	Washer	1
9	63-2063	Spring Slide Assembly	1
10	63-0678	Spring Support	1
11	63-0377	Bumper	1
12	63-0396	Bumper Stop	1
13	01-0134	#8-32 X 13/16" Phillips Pan Head Machine Screw	1
14	*63-3482	Screw Pack (Not Shown) 1	

*Finish Required: Powder Coat Finishes - EB, EN, ED, EP & EAB



The warranty on SARGENT® products becomes void if the product is modified in any way, regardless of whether the modification causes or contributes to any alleged defect. If a SARGENT product is modified it may no longer meet industry certification and quality control standards applicable to the original product and is no longer a genuine SARGENT product.

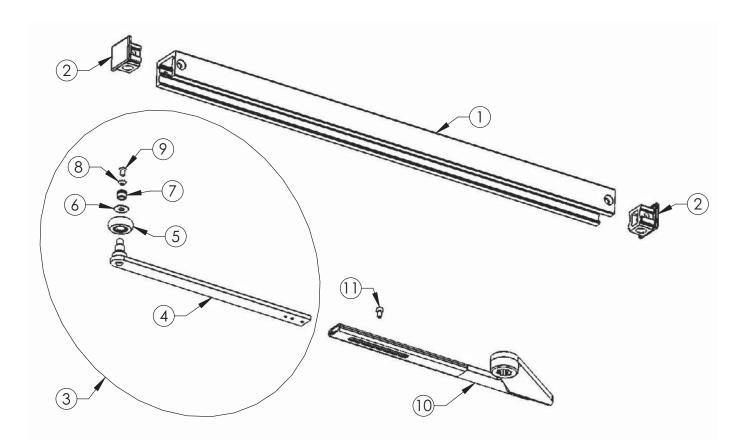
Copyright ©2019 Sargent Manufacturing Company, an ASSA ABLOY Group company. All rights reserved. Reproduction in whole or in part without the express written permission of Sargent Manufacturing Company is prohibited.

25-ODS Arm And Track Assembly -Use With 351 Series Door Closer Only-

SARGENT ASSA ABLOY

ltem	Part No.	Description	Qty.
1	63-0157*	Channel	1
2	63-0682*	End Cap	2
3	63-4206*	Arm And Roller Assembly	1
4	63-4276*	Arm And Stud Assembly	1
5	63-3900	Roller Assembly	1
6	63-0687	Washer	1
7	63-0738	Bushing	1
8	01-0930	Countersunk Lock Washer	1
9	01-1028	Flat Head Machine Screw 8-32 x 5/16"	1
10	63-3056*	Double Egress Arm, Right Hand	1
10	63-3057*	Double Egress Arm, Left Hand	1
11	01-1463	Adjusting Rod Screw	1
12	63-4212*	Mounting Screw Pack (Not Shown)	1

*Finish Required (Finishes: EB, EN, ED, EP, EAB)



The warranty on SARGENT® products becomes void if the product is modified in any way, regardless of whether the modification causes or contributes to any alleged defect. If a SARGENT product is modified it may no longer meet industry certification and quality control standards applicable to the original product and is no longer a genuine SARGENT product.

Copyright ©2018 Sargent Manufacturing Company, an ASSA ABLOY Group company. All rights reserved. Reproduction in whole or in part without the express written permission of Sargent Manufacturing Company is prohibited.

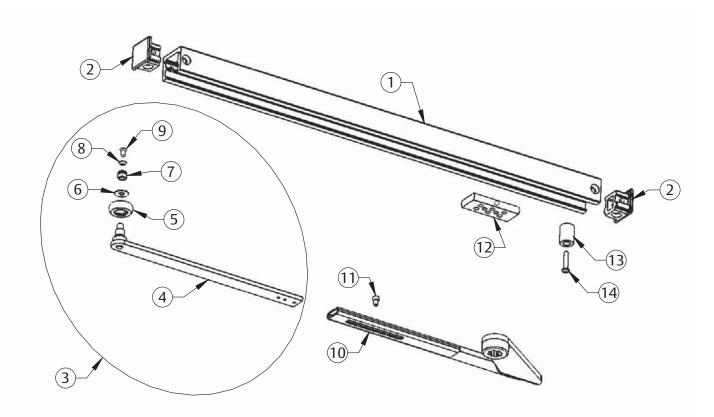
2/19

25- ODSB Arm And Track Assembly - Use With 351 Series Door Closer Only -



ltem	Part No.	Description	Qty.
1	63-0157*	Channel	1
2	63-0682*	End Cap	2
3	63-4206*	Arm And Roller Assembly	1
4	63-4276*	Arm And Stud Assembly	1
5	63-3900	Roller Assembly	1
6	63-0687	Washer	1
7	63-0738	Bushing	1
8	01-0930	Countersunk Lock Washer	1
9	01-1028	Flat Head Machine Screw 8-32 x 5/16"	1
10	63-3056*	Double Egress Arm, Right Hand	1
	63-3057*	Double Egress Arm, Left Hand	1
11	01-1463	Adjusting Rod Screw	1
12	63-0377	Bumper	1
13	63-0396	Bumper Stop	1
14	01-0134	Pan Head machine Screw 8-32 X 13/16"	1
15	63-4212*	Mounting Screw Pack (Not Shown)	1

* Finish Required (Finishes: EB, EN, ED, EP, EAB)



The warranty on SARGENT® products becomes void if the product is modified in any way, regardless of whether the modification causes or contributes to any alleged defect. If a SARGENT product is modified it may no longer meet industry certification and quality control standards applicable to the original product and is no longer a genuine SARGENT product.

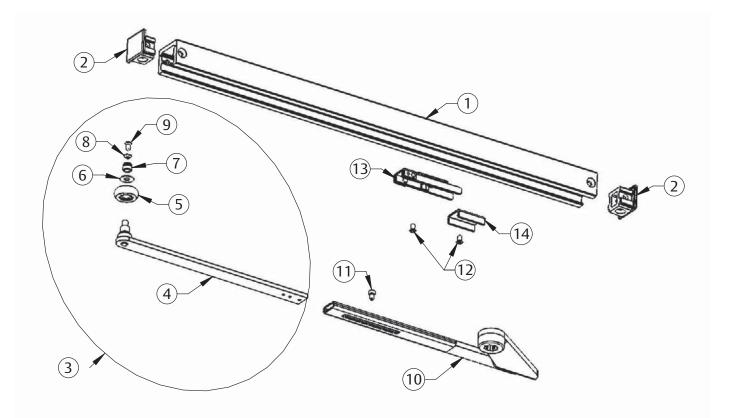
Copyright ©2019 Sargent Manufacturing Company, an ASSA ABLOY Group company. All rights reserved. Reproduction in whole or in part without the express written permission of Sargent Manufacturing Company is prohibited.

25- HDS Arm And Track Assembly - Use With 351 Series Door Closer Only -

SARGENT ASSA ABLOY

ltem	Part No.	Description	Qty.
1	63-0157*	Channel	1
2	63-0682*	End Cap	2
3	63-4206*	Arm And Roller Assembly	1
4	63-4276*	Arm And Stud Assembly	1
5	63-3900	Roller Assembly	1
6	63-0687	Washer	1
7	63-0738	Bushing	1
8	01-0930	Countersunk Lock Washer	1
9	01-1028	Flat Head Machine Screw 8-32 x 5/16"	1
10	63-3056*	Double Egress Arm, Right Hand	1
	63-3057*	Double Egress Arm, Left Hand	1
11	01-1463	Adjusting Rod Screw	1
12	01-1028	Machine Screw 8-32 X 1/4"	2
13	63-2063	Spring Slide Assembly	1
14	63-0678	Spring Support	1
15	63-4212*	Mounting Screw Pack (Not Shown)	1

* Finish Required (Finishes: EB, EN, ED, EP, EAB)



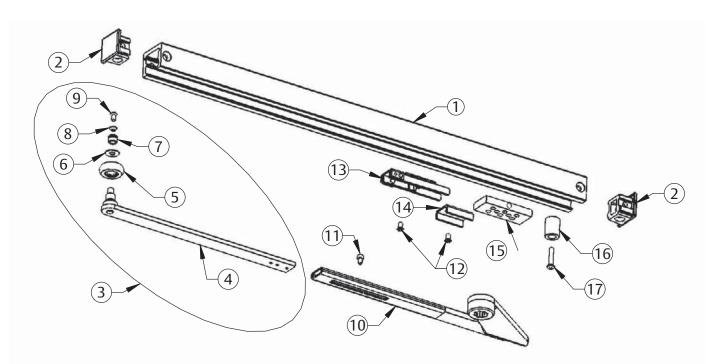
The warranty on SARGENT® products becomes void if the product is modified in any way, regardless of whether the modification causes or contributes to any alleged defect. If a SARGENT product is modified it may no longer meet industry certification and quality control standards applicable to the original product and is no longer a genuine SARGENT product.

25- HDSB Arm And Track Assembly - Use With 351 Series Door Closer Only -



ltem	Part No.	Description	Qty.
1	63-0157*	Channel	1
2	63-0682*	End Cap	2
3	63-4206*	Arm And Roller Assembly	1
4	63-4276*	Arm And Stud Assembly	1
5	63-3900	Roller Assembly	1
6	63-0687	Washer	1
7	63-0738	Bushing	1
8	01-0930	Countersunk Lock Washer	1
9	01-1028	Flat Head Machine Screw 8-32 x 5/16"	1
10	63-3056*	Double Egress Arm, Right Hand	1
	63-3057*	Double Egress Arm, Left Hand	1
11	01-1463	Adjusting Rod Screw	1
12	01-1028	Machine Screw 8-32 X 1/4"	2
13	63-2063	Spring Slide Assembly	1
14	63-0678	Spring Support	1
15	63-0377	Bumper	1
16	63-0396	Bumper Stop	1
17	01-0134	Pan Head Machine Screw 8-32 X 13/16"	1
18	63-4212*	Mounting Screw Pack (Not Shown)	1

*Finishes Required (Finishes: EB, EN, ED, EP, EAB)



The warranty on SARGENT® products becomes void if the product is modified in any way, regardless of whether the modification causes or contributes to any alleged defect. If a SARGENT product is modified it may no longer meet industry certification and quality control standards applicable to the original product and is no longer a genuine SARGENT product.

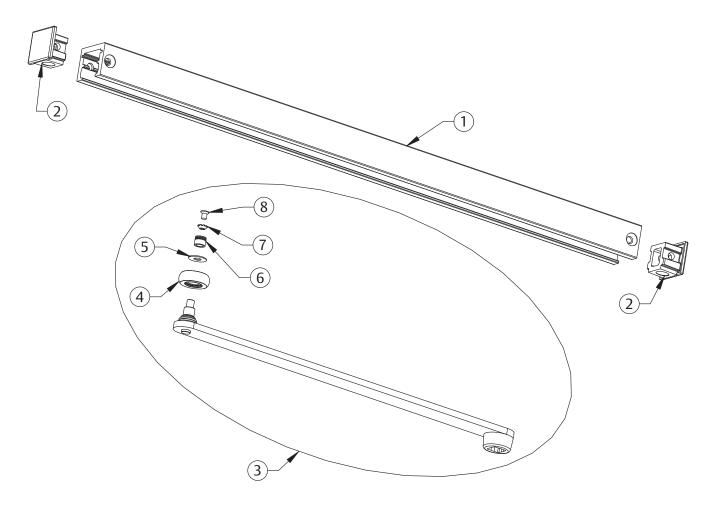
Copyright ©2019 Sargent Manufacturing Company, an ASSA ABLOY Group company. All rights reserved. Reproduction in whole or in part without the express written permission of Sargent Manufacturing Company is prohibited.

25-OTP Pocket Application Arm & Track Assembly - Use With 351 Series Door Closer Only -

SARGENT
ASSA ABLOY

ltem	Part No.	Description	Qty.
1	63-0157*	Channel	1
2	63-0682*	End Caps	2
3	63-3408*	Arm & Roller Assembly	1
4	63-3900	Roller Assembly	1
5	63-0687	Washer	1
6	63-0738	Bushing	1
7	01-0930	Countersunk Lock Washer	1
8	01-1028	Flat Head Machine Screw 8-32 x 5/16"	1
9	63-4212*	Mounting Screw Pack (Not Shown)	1

*Finishes Required (Finishes: EB, EN, ED, EP, EAB)



The warranty on SARGENT[®] products becomes void if the product is modified in any way, regardless of whether the modification causes or contributes to any alleged defect. If a SARGENT product is modified it may no longer meet industry certification and quality control standards applicable to the original product and is no longer a genuine SARGENT product.

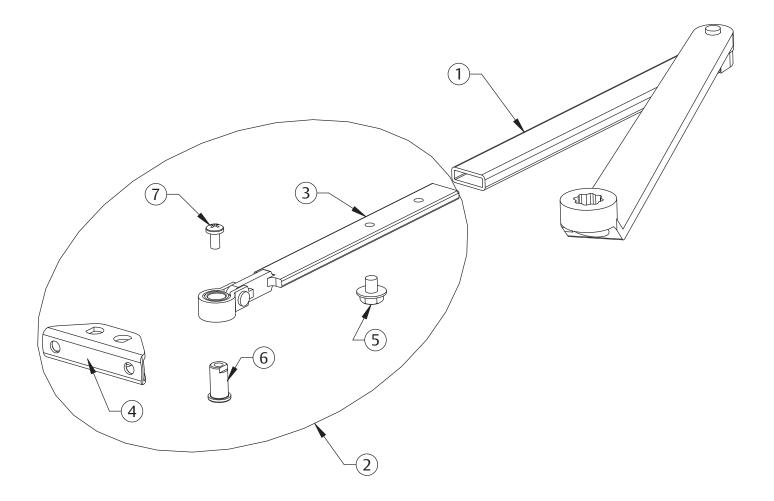
Copyright ©2018 Sargent Manufacturing Company, an ASSA ABLOY Group company. All rights reserved. Reproduction in whole or in part without the express written permission of Sargent Manufacturing Company is prohibited.

25-OP Pocket Arm Assembly - Use With 351 Series Door Closer Only -



			_
Item	Part No.	Description	Qty.
1	63-2607*	Main Arm & Link Assembly	1
2	63-2216*	Complete "O" Foot Assembly	1
3	63-2212*	Swivel Arm	1
4	64-0023*	Foot	1
5	61-0308*	Swivel Arm Screw	1
6	64-0025*	Foot Pivot	1
7	01-1140*	Screw	1
8	63-3684*	Mounting Screw Pack (Not Shown)	1

*Must Specify Finish: (Painted Finishes EB, EN, ED, EP, EAB)



32

The warranty on SARGENT® products becomes void if the product is modified in any way, regardless of whether the modification causes or contributes to any alleged defect. If a SARGENT product is modified it may no longer meet industry certification and quality control standards applicable to the original product and is no longer a genuine SARGENT product.

Notes



The warranty on SARGENT® products becomes void if the product is modified in any way, regardless of whether the modification causes or contributes to any alleged defect. If a SARGENT product is modified it may no longer meet industry certification and quality control standards applicable to the original product and is no longer a genuine SARGENT product.

Copyright ©2018 Sargent Manufacturing Company, an ASSA ABLOY Group company. All rights reserved. Reproduction in whole or in part without the express written permission of Sargent Manufacturing Company is prohibited.

2/19



SARGENT Manufacturing Company 100 Sargent Drive New Haven, CT 06511 USA 800-727-5477 www.sargentlock.com

ASSA ABLOY is the global leader in door opening solutions, dedicated to satisfying end-user needs for security, safety and convenience

Founded in the early 1800s, SARGENT® is a market leader in locksets, cylinders, door closers, exit devices, electro-mechanical products and access control systems for new construction, renovation, and replacement applications. The company's customer base includes commercial construction, institutional, and industrial markets. Copyright © 2019, Sargent Manufacturing Company, an ASSA ABLOY Group company. All rights reserved. Reproduction in whole or in part without the express written permission of SARCENT Manufacturing is prohibited.