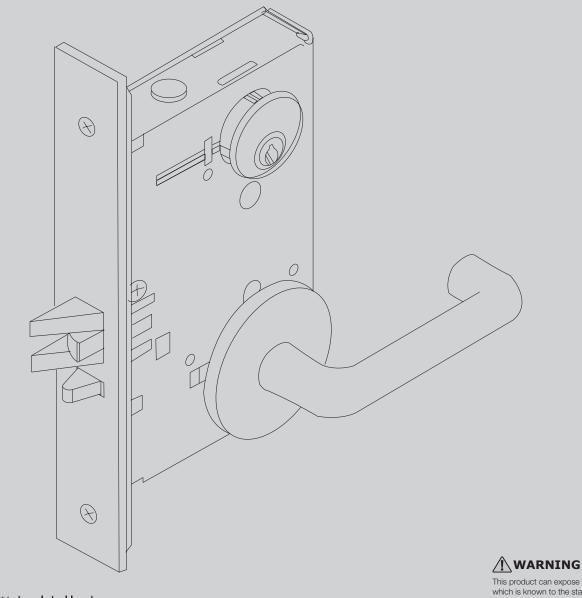


ML2000 Series

Mortise Lock Parts Manual For Locks Made After January 2016



ASSA ABLOY, the global leader in door opening solutions

This product can expose you to lead which is known to the state of California to cause cancer and birth defects or other reproductive harm. For more information go to www.P65warnings.ca.gov.

ML20114
ML20124
ML20134
ML20176
Lockset Functions
ML2002 - Classroom
ML2003 - Classroom Intruder8
ML2010 - Passage or Closet10
ML2020 - Privacy, Bedroom or Bathroom12
ML2022 - Store Door12
ML2024 - Entrance or Storeroom12
ML2029 - Hotel or Motel14
ML2030 - Privacy, Bedroom or Bathroom16
ML2032 - Institution or Utility18
ML2042 - Entrance or Public Restroom20
ML2048 - Entrance or Apartment22
ML2049 - Storeroom Deadbolt14
ML2051 - Entrance or Office23
ML2052 - Classroom Intruder Multi-Function Lock20
ML2053 - Entrance or Office, Multi-Function Lock20
ML2054 - Entrance or Office, Multi-Function Lock20
ML2055 - Classroom, Multi-Function Lock20
ML2056 - Classroom Holdback26
ML2057 - Storeroom or Closet28
ML2058 - Entrance or Office Holdback
ML2059 - Security Storeroom or Closet14
ML2060 - Privacy
ML2062 - Intruder Deadbolt16
ML2065 - Dormitory or Entrance16
ML2067 - Apartment or Dormitory32
ML2068 - Privacy or Apartment
ML2069 - Institutional Privacy
ML2072 - Classroom Intruder
ML2073 - Classroom Security
ML2075 - Security Entrance or Office

Lockset Functions (cont.)

ML2080 - Half Active Dummy Trim	40
ML2082 - Dormitory or Exit	42
ML2087 Security Vestibule	44
ML2090 - Fully Active Dummy Trim	46
ML2092 - Security Institution or Utility	48
Mortise Crossbar Exit Device Functions	
MLE08	50
MLE09	52
Strikes	52
Armored Fronts	53
Trim Components	
Lever or Knob x Wrought Escutcheon	54
Lever or Knob x Cast Escutcheon	54
Vandal Resistant Lever Trim	55
Lever or Knob x Rose	55
Half Trim - Lever or Knob x Escutcheon	56
Half Trim - Lever or Knob x Rose	56
Inside Levers & Outside Lever & Spindle Assemblies	57
Inside Knobs & Outside Knob & Spindle Assemblies	60
Escutcheons	
M Escutcheon	61
N Escutcheon	62
P Escutcheon	63
R Escutcheon	64
L Escutcheon	65
V Escutcheon	67
Rose Packets	68
Rose Packets - Muséo	69
Adapter Packets	70
Spindles and Component Parts	73
Screws & Screw Packets	74
Miscellaneous Parts	75
Cylinders	77
Cylinder Collars	78
ML2000 Series Hand Reversing Instructions	83

The warranty on Corbin Russwin products becomes void if the product is modified in any way, regardless of whether the modifications causes or contributes to any alleged defect. If a Corbin Russwin product is modified it may no longer meet industry certification and quality control standards applicable to the original product and is no longer a genuine Corbin Russwin product.



To order parts, use the appropriate Part Number and specify Finish (FIN) as directed. For example, to order ten Toggle Levers for the ML2067 Function, use the following configuration:

Quantity	Part Number
10	461F012

- □ In order to simplify the ordering procedure, parts are only available as listed.
- **Q** Refer to the installation instructions for complete installation.
- □ Limited warranty against defects in materials and workmanship under normal use and service. Corbin Russwin is not responsible for alterations or modifications made to our products by others. (See full limited warranty for further details.)
- □ For assistance, contact your authorized Corbin Russwin distributor or Corbin Russwin directly at:

In US:	In Canada:
Corbin Russwin Architectural Hardware	ASSA ABLOY Door Security Solutions Canada
225 Episcopal Road	160 Four Valley Drive
Berlin, CT 06037	Vaughan, Ontario
Phone: 800-543-6714	Canada L4K 4T9
Fax: 800-447-6714	Phone: 800-461-3007
www.corbinrusswin.com	Fax: 905-738-2478
	www.assaabloy.ca

Notes:

- 1. This parts manual contains information on parts specific to locksets shipped after Jan. 2016 For units shipped prior to Jan. 2016 refer to parts manual document #45305 or contact technical support.
- 2. The knobs referenced in this parts manual are for GZ and YZ knobs only. For other knob designs, contact technical product support.

Phone: (888) 607-5703 Email: support@corbinrusswin.com

The warranty on Corbin Russwin products becomes void if the product is modified in any way, regardless of whether the modifications causes or contributes to any alleged defect. If a Corbin Russwin product is modified it may no longer meet industry certification and quality control standards applicable to the original product and is no longer a genuine Corbin Russwin product.



Deadlock

ITEM NO.	PART NUMBER	DESCRIPTION	SELLABLE
1	820F268	Case & Front SA, Standard	No
2	700F278	Cap, Case Standard	No
8	813F505	Hub, Turnpiece Standard	Yes
10	702F987	Deadbolt, Standard	Yes
11	701F228	Spring, Deadbolt	Yes
30	402F738	Bracket, Cylinder Set Screw	Yes
34	684F188	Screw, FHUM-PH-TITE #8-32 x 3/8"	Yes
See page 53	079F00 FIN*	Armored Front	Yes
See page 52	236L72018	Std. Strike	Yes
See page 74	429F41 FIN*	Mortise Lock Mounting Packet NOTE: For double cylinder functions an additional cylinder set screw is required.	Yes
	488F088	Cylinder Set Screw	

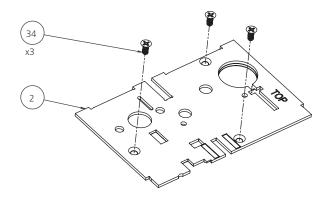
*Specify finish

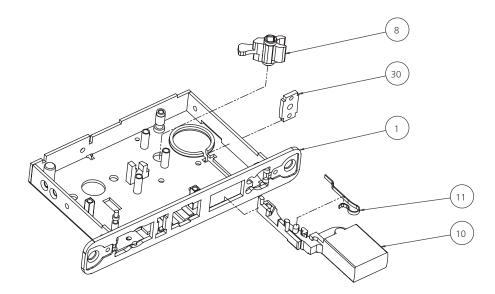
The warranty on Corbin Russwin products becomes void if the product is modified in any way, regardless of whether the modifications causes or contributes to any alleged defect. If a Corbin Russwin product is modified it may no longer meet industry certification and quality control standards applicable to the original product and is no longer a genuine Corbin Russwin product.



ML2000 Parts Manual

Deadlock





The warranty on Corbin Russwin products becomes void if the product is modified in any way, regardless of whether the modifications causes or contributes to any alleged defect. If a Corbin Russwin product is modified it may no longer meet industry certification and quality control standards applicable to the original product and is no longer a genuine Corbin Russwin product.



Classroom Deadlock

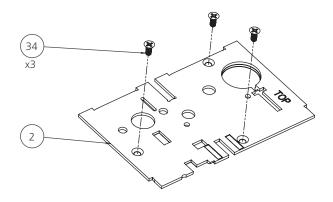
ITEM NO.	PART NUMBER	DESCRIPTION	SELLABLE
1	820F268	Case & Front SA, Standard	No
2	700F278	Cap, Case Standard	No
8	813F505	Hub, Turnpiece Standard	Yes
10	702F987	Deadbolt, Standard	Yes
11	701F228	Spring, Deadbolt	Yes
18	852F318	Spring, Func. 17	Yes
19	852F307	Bracket, Classroom Func. 17	Yes
30	402F738	Bracket, Cylinder Set Screw	Yes
34	684F188	Screw, FHUM-PH-TITE #8-32 x 3/8"	Yes
See page 53	079F00 FIN*	Armored Front	Yes
See page 52	236L72018	Std. Strike	Yes
See page 74	429F41 FIN*	Mortise Lock Mounting Packet	Yes

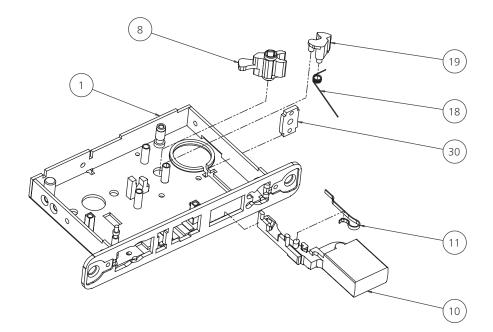
*Specify finish

The warranty on Corbin Russwin products becomes void if the product is modified in any way, regardless of whether the modifications causes or contributes to any alleged defect. If a Corbin Russwin product is modified it may no longer meet industry certification and quality control standards applicable to the original product and is no longer a genuine Corbin Russwin product.



Classroom Deadlock





The warranty on Corbin Russwin products becomes void if the product is modified in any way, regardless of whether the modifications causes or contributes to any alleged defect. If a Corbin Russwin product is modified it may no longer meet industry certification and quality control standards applicable to the original product and is no longer a genuine Corbin Russwin product.



Classroom Intruder, Classroom

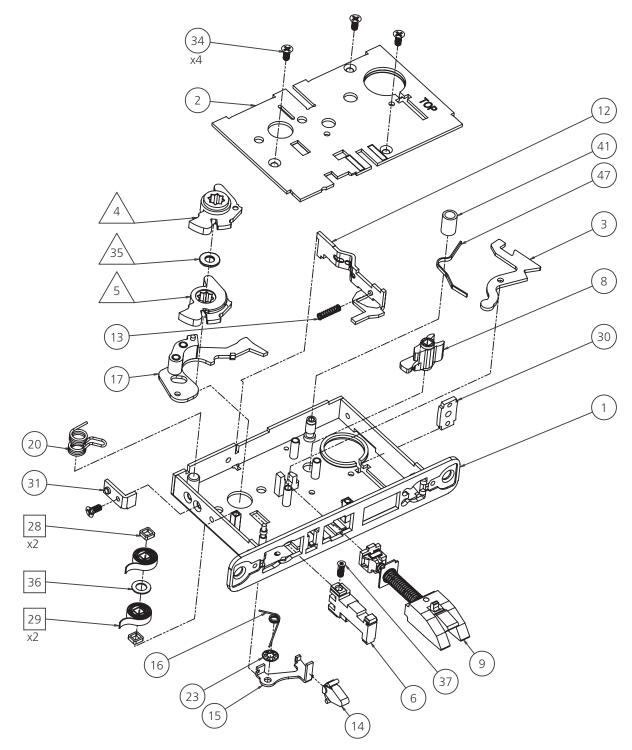
ITEM NO.	PART NUMBER	DESCRIPTION	SELLABLE
1	820F268	Case & Front SA, Standard	No
2	700F278	Cap, Case Standard	No
3	702F598	Lever, Stop	Yes
		Hub (Cap Side)	
∧ 4	820F068	Lever	Yes
<u> </u>	853F068	Knob	
		Hub (Case Side)	
∆ 5	820F078	Lever	Yes
	853F078	Knob	
6	684F055	Stop	Yes
8	813F505	Hub, Turnpiece Standard	Yes
9	688F177	Latchbolt Sub-Assembly, Standard	Yes
12	624F488	Lever, Deadlocking	Yes
13	700F907	Spring, Deadlocking Spring	Yes
14	403F677	Latch, Axuiliary	Yes
15	678F548	Lever, Auxiliary	Yes
16	678F677	Spring, Auxiliary Lever	Yes
17	820F008	Lever, Hub Assembly	Yes
20	820F048	Spring, Hub Lever	Yes
23	436F177	Ring, Retaining	Yes
28	466F229	Spacer, Square	Yes
29	404F858	Spring, Lever Return	Yes
30	402F738	Bracket, Cylinder Set Screw	Yes
31	404F868	Bracket, Align	Yes
34	684F188	Screw, FHUM-PH-TITE #8-32 x 3/8"	Yes
		Spacer, Hub	
35	684F119	Lever	Yes
	853F089	Knob	
36	684F129	Spacer, Lever Return Spring	Yes
41	624F439	Spacer, Tall	Yes
47	790F027	Spring, Turn-Piece Hub	Yes
See page 53	624F49 FIN*	Armored Front	Yes
See page 52	236L72018	Std. Strike	Yes
	429F41 FIN*	Mortise Lock Mounting Packet	
See page 74		NOTE: For double cylinder functions an additional cylinder set screw is required.	Yes
	488F088	Cylinder Set Screw	

*Specify finish

The warranty on Corbin Russwin products becomes void if the product is modified in any way, regardless of whether the modifications causes or contributes to any alleged defect. If a Corbin Russwin product is modified it may no longer meet industry certification and quality control standards applicable to the original product and is no longer a genuine Corbin Russwin product.



Classroom Intruder, Classroom



Parts common to both lever and knob trim designs.

Parts for lever trim designs only.

igtriangle Lever and knob trim designs utilize different part numbers. See table.

The warranty on Corbin Russwin products becomes void if the product is modified in any way, regardless of whether the modifications causes or contributes to any alleged defect. If a Corbin Russwin product is modified it may no longer meet industry certification and quality control standards applicable to the original product and is no longer a genuine Corbin Russwin product.



Passage or Closet

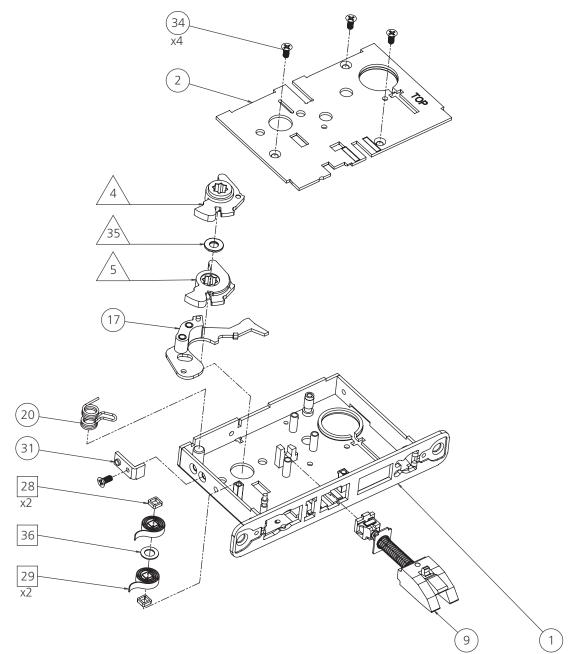
ITEM NO.	PART NUMBER	DESCRIPTION	SELLABLE
1	820F268	Case & Front SA, Standard	No
2	700F278	Cap, Case Standard	No
		Hub (Cap Side)	
△ 4	820F068	Lever	Yes
	853F068	Knob	
		Hub (Case Side)	
∆ 5	820F078	Lever	Yes
	853F078	Knob	
9	688F177	Latchbolt Sub-Assembly, Standard	Yes
17	820F008	Lever, Hub Assembly	Yes
20	820F048	Spring, Hub Lever	Yes
28	466F229	Spacer, Square	Yes
29	404F858	Spring, Lever Return	Yes
31	404F868	Bracket, Align	Yes
34	684F188	Screw, FHUM-PH-TITE #8-32 x 3/8"	Yes
		Spacer, Hub	
∆ 35	684F119	Lever	Yes
	853F089	Knob	
36	684F129	Spacer, Lever Return Spring	Yes
See page 53	423F55 FIN*	Armored Front	Yes
See page 52	236L72018	Std. Strike	Yes
See page 74	429F41 FIN*	Mortise Lock Mounting Packet	Yes

*Specify finish

The warranty on Corbin Russwin products becomes void if the product is modified in any way, regardless of whether the modifications causes or contributes to any alleged defect. If a Corbin Russwin product is modified it may no longer meet industry certification and quality control standards applicable to the original product and is no longer a genuine Corbin Russwin product.



Passage or Closet



Parts common to both lever and knob trim designs.

Parts for lever trim designs only.

 \triangle Lever and knob trim designs utilize different part numbers. See table.

The warranty on Corbin Russwin products becomes void if the product is modified in any way, regardless of whether the modifications causes or contributes to any alleged defect. If a Corbin Russwin product is modified it may no longer meet industry certification and quality control standards applicable to the original product and is no longer a genuine Corbin Russwin product.



Privacy, Bedroom or Bathroom, Store Door, Entrance or Storeroom

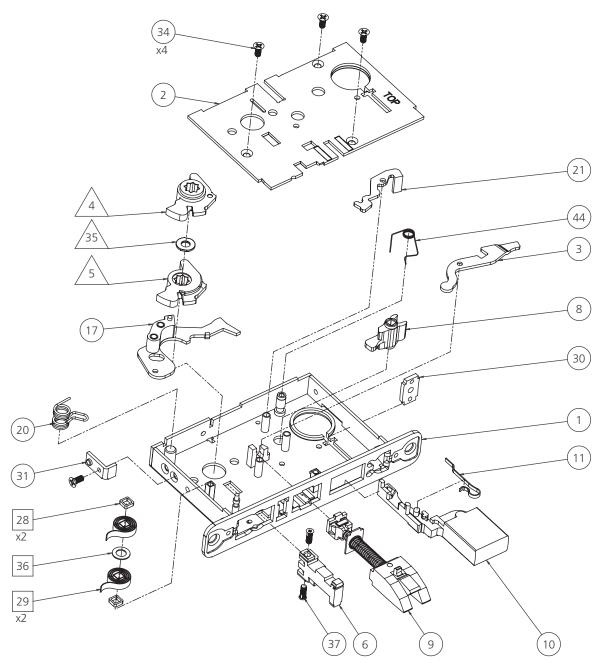
ITEM NO.	PART NUMBER	DESCRIPTION	SELLABLE
1	820F268	Case & Front SA, Standard	No
2	700F278	Cap, Case Standard	No
3	700F708	Lever, Stop	Yes
		Hub (Cap Side)	
<u> </u>	820F068	Lever	Yes
	853F068	Клов	
		Hub (Case Side)	
5	820F078	Lever	Yes
	853F078	Knob	
6	684F055	Stop	Yes
8	813F505	Hub, Turnpiece Standard	Yes
9	688F177	Latchbolt Sub-Assembly, Standard	Yes
10	702F987	Deadbolt, Standard	Yes
11	701F228	Spring, Deadbolt	Yes
17	820F008	Lever, Hub Assembly	Yes
20	820F048	Spring, Hub Lever	Yes
21	701F748	Lever, Cylinder Latch Lever	Yes
28	466F229	Spacer, Square	Yes
29	404F858	Spring, Lever Return	Yes
30	402F738	Bracket, Cylinder Set Screw	Yes
31	404F868	Bracket, Align	Yes
34	684F188	Screw, FHUM-PH-TITE #8-32 x 3/8"	Yes
		Spacer, Hub	
35	684F119	Lever	Yes
	853F089	Кпов	
36	684F129	Spacer, Lever Return Spring	Yes
37	684F067	Screw, Stop	Yes
44	700F957	Spring, Cylinder Latch Lever	Yes
See page 53	423F55 FIN*	Armored Front	Yes
See page 52	236L72018	Std. Strike	Yes
	429F41 FIN*	Mortise Lock Mounting Packet	
See page 74		NOTE: For double cylinder functions an additional cylinder set screw is required.	Yes
	488F088	Cylinder Set Screw	

*Specify finish

The warranty on Corbin Russwin products becomes void if the product is modified in any way, regardless of whether the modifications causes or contributes to any alleged defect. If a Corbin Russwin product is modified it may no longer meet industry certification and quality control standards applicable to the original product and is no longer a genuine Corbin Russwin product.



Privacy, Bedroom or Bathroom, Store Door, Entrance or Storeroom



Parts common to both lever and knob trim designs.

Parts for lever trim designs only.

 \triangle Lever and knob trim designs utilize different part numbers. See table.

The warranty on Corbin Russwin products becomes void if the product is modified in any way, regardless of whether the modifications causes or contributes to any alleged defect. If a Corbin Russwin product is modified it may no longer meet industry certification and quality control standards applicable to the original product and is no longer a genuine Corbin Russwin product.



Hotel or Motel, Security Storeroom or Closet

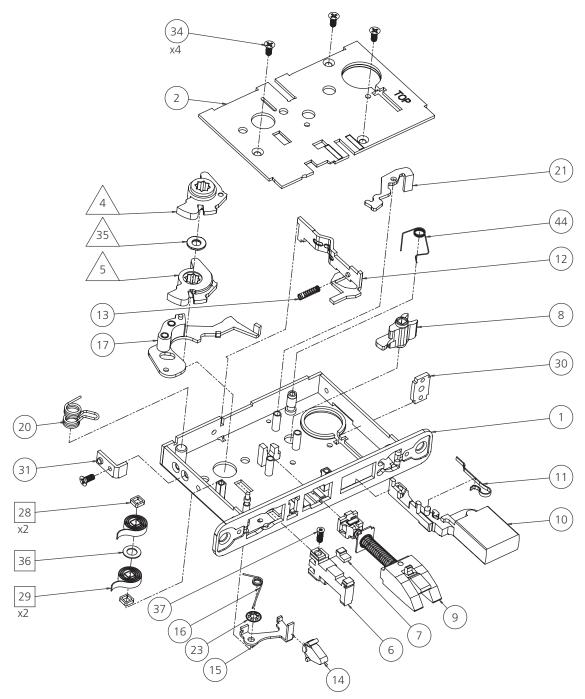
ITEM NO.	PART NUMBER	DESCRIPTION	SELLABLE
1	820F268	Case & Front SA, Standard	No
2	700F278	Cap, Case Standard	No
		Hub (Cap Side)	
∆ 4	820F068	Lever	Yes
	853F068	Knob	
		Hub (Case Side)	
5	820F078	Lever	Yes
	853F078	Knob	
6	684F055	Stop	Yes
7	684F559	Stop, Fixed	Yes
8	813F505	Hub, Turnpiece Standard	Yes
9	688F177	Latchbolt Sub-Assembly, Standard	Yes
10	702F987	Deadbolt, Standard	Yes
11	701F228	Spring, Deadbolt	Yes
12	624F488	Lever, Deadlocking	Yes
13	700F907	Spring, Deadlocking Spring	Yes
14	403F677	Latch, Axuiliary	Yes
15	678F548	Lever, Auxiliary	Yes
16	678F677	Spring, Auxiliary Lever	Yes
17	820F148	Lever, Hub Assembly With Hook	Yes
20	820F048	Spring, Hub Lever	Yes
21	701F748	Lever, Cylinder Latch Lever	Yes
23	436F177	Ring, Retaining	Yes
28	466F229	Spacer, Square	Yes
29	404F858	Spring, Lever Return	Yes
30	402F738	Bracket, Cylinder Set Screw	Yes
31	404F868	Bracket, Align	Yes
34	684F188	Screw, FHUM-PH-TITE #8-32 x 3/8"	Yes
		Spacer, Hub	
∆ 35	684F119	Lever	Yes
	853F089	Knob	
36	684F129	Spacer, Clock Spring	Yes
37	684F067	Screw, Stop	Yes
44	700F957	Spring, Cylinder Latch Lever	Yes
See page 53	402F30 FIN*	Armored Front	Yes
See page 52	236L72018	Std. Strike	Yes
See page 74	429F41 FIN*	Mortise Lock Mounting Packet	Yes

*Specify finish

The warranty on Corbin Russwin products becomes void if the product is modified in any way, regardless of whether the modifications causes or contributes to any alleged defect. If a Corbin Russwin product is modified it may no longer meet industry certification and quality control standards applicable to the original product and is no longer a genuine Corbin Russwin product.



Hotel or Motel, Security Storeroom or Closet



Parts common to both lever and knob trim designs.

Parts for lever trim designs only.

 \triangle Lever and knob trim designs utilize different part numbers. See table.

The warranty on Corbin Russwin products becomes void if the product is modified in any way, regardless of whether the modifications causes or contributes to any alleged defect. If a Corbin Russwin product is modified it may no longer meet industry certification and quality control standards applicable to the original product and is no longer a genuine Corbin Russwin product.



Privacy, Bedroom or Bathroom, Intruder Deadbolt, Dormitory or Entrance

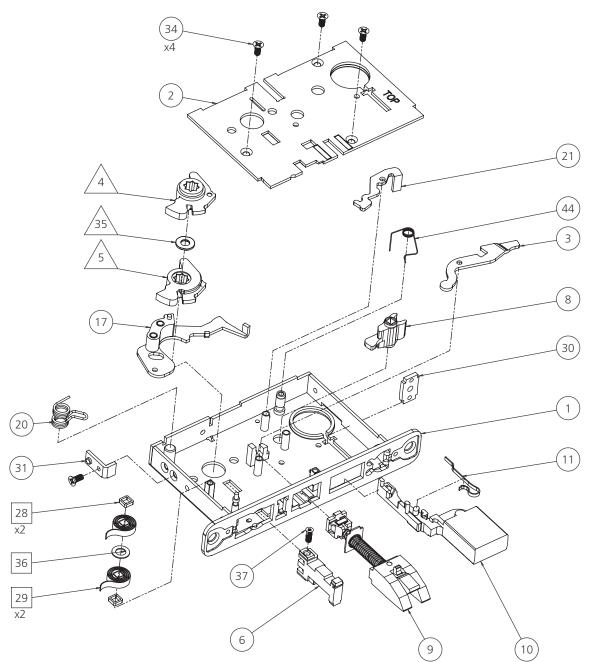
ITEM NO.	PART NUMBER	DESCRIPTION	SELLABLE
1	820F268	Case & Front SA, Standard	No
2	700F278	Cap, Case Standard	No
3	700F708	Lever, Stop	Yes
		Hub (Cap Side)	
4	820F068	Lever	Yes
	853F068	Knob	
		Hub (Case Side)	
5	820F078	Lever	Yes
	853F078	Knob	
6	684F055	Stop	Yes
8	813F505	Hub, Turnpiece Standard	Yes
9	688F177	Latchbolt Sub-Assembly, Standard	Yes
10	702F987	Deadbolt, Standard	Yes
11	701F228	Spring, Deadbolt	Yes
17	820F148	Lever, Hub Assembly With Hook	Yes
20	820F048	Spring, Hub Lever	Yes
21	701F748	Lever, Cylinder Latch Lever	Yes
28	466F229	Spacer, Square	Yes
29	404F858	Spring, Lever Return	Yes
30	402F738	Bracket, Cylinder Set Screw	Yes
31	404F868	Bracket, Align	Yes
34	684F188	Screw, FHUM-PH-TITE #8-32 x 3/8"	Yes
		Spacer, Hub	
35	684F119	Lever	Yes
	853F089	Knob	
36	684F129	Spacer, Lever Return Spring	Yes
37	684F067	Screw, Stop	Yes
44	700F957	Spring, Cylinder Latch Lever	Yes
See page 53	423F54 FIN*	Armored Front	Yes
See page 52	236L72018	Std. Strike	Yes
	429F41 FIN*	Mortise Lock Mounting Packet	
See page 74		NOTE: For double cylinder functions an additional cylinder set screw is required.	Yes
	488F088	Cylinder Set Screw	

*Specify finish

The warranty on Corbin Russwin products becomes void if the product is modified in any way, regardless of whether the modifications causes or contributes to any alleged defect. If a Corbin Russwin product is modified it may no longer meet industry certification and quality control standards applicable to the original product and is no longer a genuine Corbin Russwin product.



Privacy, Bedroom or Bathroom, Intruder Deadbolt, Dormitory or Entrance



O Parts common to both lever and knob trim designs.

Parts for lever trim designs only.

 \triangle Lever and knob trim designs utilize different part numbers. See table.

The warranty on Corbin Russwin products becomes void if the product is modified in any way, regardless of whether the modifications causes or contributes to any alleged defect. If a Corbin Russwin product is modified it may no longer meet industry certification and quality control standards applicable to the original product and is no longer a genuine Corbin Russwin product.



Institution or Utility

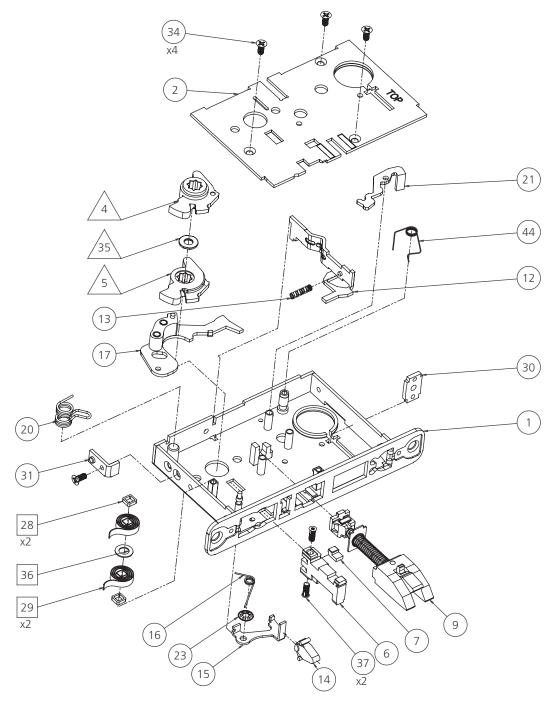
ITEM NO.	PART NUMBER	DESCRIPTION	SELLABLE
1	820F268	Case & Front SA, Standard	No
2	700F278	Cap, Case Standard	No
		Hub (Cap Side)	
△ 4	820F068	Lever	Yes
	853F068	Knob	
		Hub (Case Side)	
∆ 5	820F078	Lever	Yes
	853F078	Knob	
6	684F055	Stop	Yes
7	684F559	Stop, Fixed	Yes
9	688F177	Latchbolt Sub-Assembly, Standard	Yes
12	624F488	Lever, Deadlocking	Yes
13	700F907	Spring, Deadlocking Spring	Yes
14	403F677	Latch, Axuiliary	Yes
15	678F548	Lever, Auxiliary	Yes
16	678F677	Spring, Auxiliary Lever	Yes
17	820F008	Lever, Hub Assembly	Yes
20	820F048	Spring, Hub Lever	Yes
21	701F748	Lever, Cylinder Latch Lever	Yes
23	436F177	Ring, Retaining	Yes
28	466F229	Spacer, Square	Yes
29	404F858	Spring, Lever Return	Yes
30	402F738	Bracket, Cylinder Set Screw	Yes
31	404F868	Bracket, Align	Yes
34	684F188	Screw, FHUM-PH-TITE #8-32 x 3/8"	Yes
		Spacer, Hub	
∆ 35	684F119	Lever	Yes
	853F089	Knob	
36	684F129	Spacer, Lever Return Spring	Yes
37	684F067	Screw, Stop	Yes
44	700F957	Spring, Cylinder Latch Lever	Yes
See page 53	624F49 FIN*	Armored Front For Standard	Yes
See page 52	236L72018	Std. Strike	Yes
	429F41 FIN*	Mortise Lock Mounting Packet	
See page 74		NOTE: For double cylinder functions an additional cylinder set screw is required.	Yes
	488F088	Cylinder Set Screw	

*Specify finish

The warranty on Corbin Russwin products becomes void if the product is modified in any way, regardless of whether the modifications causes or contributes to any alleged defect. If a Corbin Russwin product is modified it may no longer meet industry certification and quality control standards applicable to the original product and is no longer a genuine Corbin Russwin product.



Institution or Utility



Parts common to both lever and knob trim designs.

Parts for lever trim designs only.

 \triangle Lever and knob trim designs utilize different part numbers. See table.

The warranty on Corbin Russwin products becomes void if the product is modified in any way, regardless of whether the modifications causes or contributes to any alleged defect. If a Corbin Russwin product is modified it may no longer meet industry certification and quality control standards applicable to the original product and is no longer a genuine Corbin Russwin product.



Entrance or Public Restroom, Classroom Intruder, Entrance or Office, Classroom Multi-Function Lock

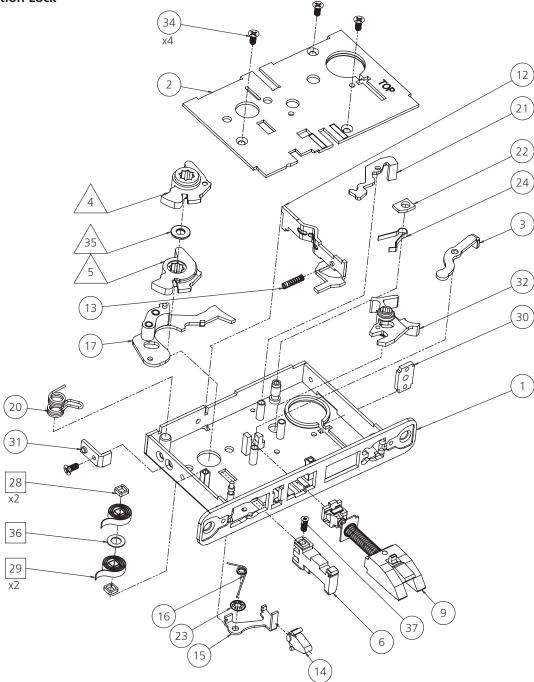
ITEM NO.	PART NUMBER	DESCRIPTION	SELLABLE
1	820F268	Case & Front SA, Standard	No
2	700F278	Cap, Case Standard	No
3	681F448	Lever, Stop	Yes
		Hub (Cap Side)	
△ 4	820F068	Lever	Yes
	853F068	Клов	
		Hub (Case Side)	
5	820F078	Lever	Yes
	853F078	Клов	
6	684F055	Stop	Yes
9	688F177	Latchbolt Sub-Assembly, Standard	Yes
12	624F488	Lever, Deadlocking	Yes
13	700F907	Spring, Deadlocking Spring	Yes
14	403F677	Latch, Axuiliary	Yes
15	678F548	Lever, Auxiliary	Yes
16	678F677	Spring, Auxiliary Lever	Yes
17	820F008	Lever, Hub Assembly	Yes
20	820F048	Spring, Hub Lever	Yes
21	701F748	Lever, Cylinder Latch Lever	Yes
22	705F959	Stop, Cylinder Latch Lever	Yes
23	436F177	Ring, Retaining	Yes
24	685F387	Spring, Stop	Yes
28	466F229	Spacer, Square	Yes
29	404F858	Spring, Lever Return	Yes
30	402F738	Bracket, Cylinder Set Screw	Yes
31	404F868	Bracket, Align	Yes
32	701F705	Hub, Turnpiece Large	Yes
34	684F188	Screw, FHUM-PH-TITE #8-32 x 3/8"	Yes
		Spacer, Hub	
∖ 35	684F119	Lever	Yes
_	853F089	Клов	
36	684F129	Spacer, Lever Return Spring	Yes
37	684F067	Screw, Stop	Yes
See page 53	624F49 FIN*	Armored Front	Yes
See page 52	236L72018	Std. Strike	Yes
	429F41 FIN*	Mortise Lock Mounting Packet	
See page 74		NOTE: For double cylinder functions an additional cylinder set screw is required.	Yes
	488F088	Cylinder Set Screw	

*Specify finish

The warranty on Corbin Russwin products becomes void if the product is modified in any way, regardless of whether the modifications causes or contributes to any alleged defect. If a Corbin Russwin product is modified it may no longer meet industry certification and quality control standards applicable to the original product and is no longer a genuine Corbin Russwin product.



Entrance or Public Restroom, Classroom Intruder, Entrance or Office, Classroom Multi-Function Lock



Parts common to both lever and knob trim designs.

Parts for lever trim designs only.

 \triangle Lever and knob trim designs utilize different part numbers. See table.

The warranty on Corbin Russwin products becomes void if the product is modified in any way, regardless of whether the modifications causes or contributes to any alleged defect. If a Corbin Russwin product is modified it may no longer meet industry certification and quality control standards applicable to the original product and is no longer a genuine Corbin Russwin product.



Entrance or Apartment

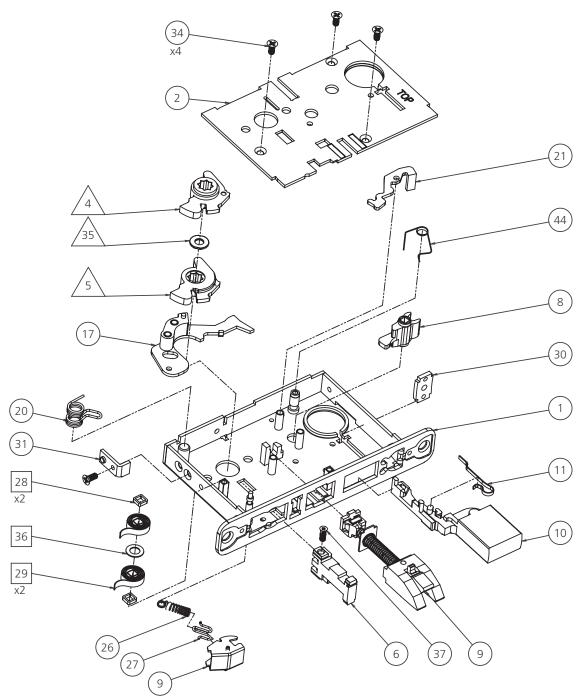
ITEM NO.	PART NUMBER	DESCRIPTION	SELLABLE
1	820F268	Case & Front SA, Standard	No
2	700F278	Cap, Case Standard	No
		Hub (Cap Side)	
△ 4	820F068	Lever	Yes
	853F068	Knob	
		Hub (Case Side)	
∆ 5	820F078	Lever	Yes
	853F078	Knob	
6	684F055	Stop	Yes
8	813F505	Hub, Turnpiece Standard	Yes
9	688F177	Latchbolt Sub-Assembly, Standard	Yes
10	702F987	Deadbolt, Standard	Yes
11	701F228	Spring, Deadbolt	Yes
17	820F008	Lever, Hub Assembly	Yes
20	820F048	Spring, Hub Lever	Yes
21	701F748	Lever, Cylinder Latch Lever	Yes
25	461F012	Toggle Sub-Assembly	Yes
26	402F637	Spring, Toggle	Yes
27	402F617	Toggle Spring Seat	Yes
28	466F229	Spacer, Square	Yes
29	404F858	Spring, Lever Return	Yes
30	402F738	Bracket, Cylinder Set Screw	Yes
31	404F868	Bracket, Align	Yes
34	684F188	Screw, FHUM-PH-TITE #8-32 x 3/8"	Yes
		Spacer, Hub	
∆ 35	684F119	Lever	Yes
	853F089	Knob	
36	684F129	Spacer, Lever Return Spring	Yes
37	684F067	Screw, Stop	Yes
44	700F957	Spring, Cylinder Latch Lever	Yes
See page 53	402F31 FIN*	Armored Front	Yes
See page 52	236L72018	Std. Strike	Yes
See page 74	429F41 FIN*	Mortise Lock Mounting Packet	Yes

*Specify finish

The warranty on Corbin Russwin products becomes void if the product is modified in any way, regardless of whether the modifications causes or contributes to any alleged defect. If a Corbin Russwin product is modified it may no longer meet industry certification and quality control standards applicable to the original product and is no longer a genuine Corbin Russwin product.



Entrance or Apartment



Parts common to both lever and knob trim designs.

Parts for lever trim designs only.

 \triangle Lever and knob trim designs utilize different part numbers. See table.

The warranty on Corbin Russwin products becomes void if the product is modified in any way, regardless of whether the modifications causes or contributes to any alleged defect. If a Corbin Russwin product is modified it may no longer meet industry certification and quality control standards applicable to the original product and is no longer a genuine Corbin Russwin product.



Entrance or Office

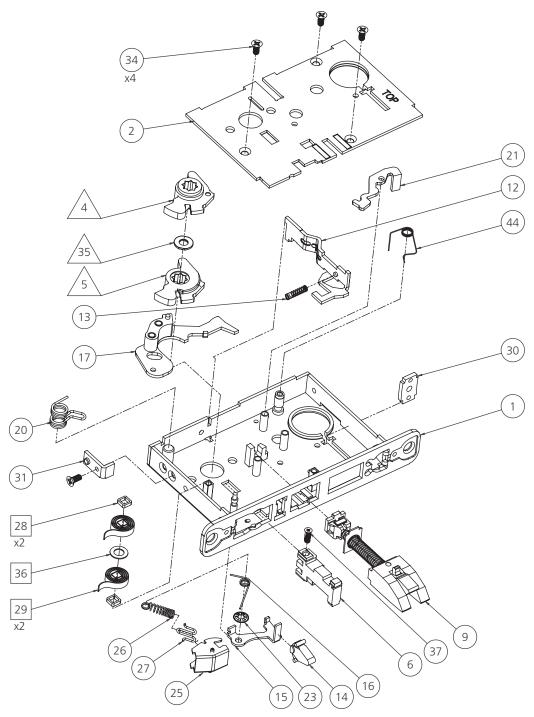
ITEM NO.	PART NUMBER	DESCRIPTION	SELLABLE
1	820F268	Case & Front SA, Standard	No
2	700F278	Cap, Case Standard	No
		Hub (Cap Side)	
∆ 4	820F068	Lever	Yes
	853F068	Knob	
		Hub (Case Side)	
∆ 5	820F078	Lever	Yes
	853F078	Knob	
6	684F055	Stop	Yes
9	688F177	Latchbolt Sub-Assembly, Standard	Yes
12	602F198	Lever, Deadlocking	Yes
13	700F907	Spring, Deadlocking Spring	Yes
14	403F677	Latch, Axuiliary	Yes
15	678F548	Lever, Auxiliary	Yes
16	678F677	Spring, Auxiliary Lever	Yes
17	820F008	Lever, Hub Assembly	Yes
20	820F048	Spring, Hub Lever	Yes
21	701F748	Lever, Cylinder Latch Lever	Yes
23	436F177	Ring, Retaining	Yes
25	461F012 - 26	Toggle Sub-Assembly	Yes
26	402F637	Spring, Toggle	Yes
27	402F617	Toggle Spring Seat	Yes
28	466F229	Spacer, Square	Yes
29	404F858	Spring, Lever Return	Yes
31	404F868	Bracket, Align	Yes
30	402F738	Bracket, Cylinder Set Screw	Yes
34	684F188	Screw, FHUM-PH-TITE #8-32 x 3/8"	Yes
		Spacer, Hub	
∆ 35	684F119	Lever	Yes
	853F089	Knob	
36	684F129	Spacer, Lever Return Spring	Yes
37	684F067	Screw, Stop	Yes
44	700F957	Spring, Cylinder Latch Lever	Yes
See page 53	681F31 FIN*	Armored Front	Yes
See page 52	236L72018	Std. Strike	Yes
See page 74	429F41 FIN*	Mortise Lock Mounting Packet	Yes

*Specify finish

The warranty on Corbin Russwin products becomes void if the product is modified in any way, regardless of whether the modifications causes or contributes to any alleged defect. If a Corbin Russwin product is modified it may no longer meet industry certification and quality control standards applicable to the original product and is no longer a genuine Corbin Russwin product.



Entrance or Office



Parts common to both lever and knob trim designs.

Parts for lever trim designs only.

 \triangle Lever and knob trim designs utilize different part numbers. See table.

The warranty on Corbin Russwin products becomes void if the product is modified in any way, regardless of whether the modifications causes or contribute Corbin Russwin product is modified it may no longer meet industry certification and quality control standards applicable to the original product and is no lo



Classroom Holdback, Entrance or Office Holdback

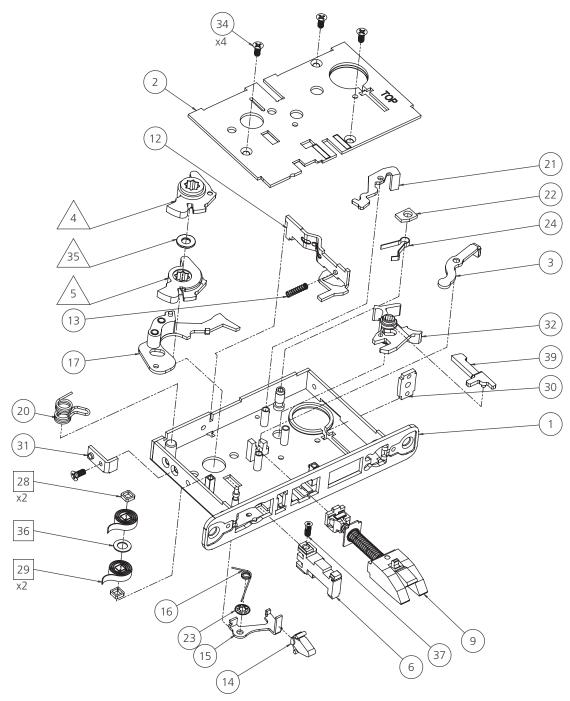
ITEM NO.	PART NUMBER	DESCRIPTION	SELLABLE
1	820F268	Case & Front SA, Standard	No
2	700F278	Cap, Case Standard	No
3	681F448	Lever, Stop	Yes
		Hub (Cap Side)	
△ 4	820F068	Lever	Yes
	853F068	Knob	
		Hub (Case Side)	
∆ 5	820F078	Lever	Yes
	853F078	Knob	
6	684F055	Stop	Yes
9	688F177	Latchbolt Sub-Assembly, Standard	Yes
12	624F488	Lever, Deadlocking	Yes
13	700F907	Spring, Deadlocking Spring	Yes
14	403F677	Latch, Axuiliary	Yes
15	678F548	Lever, Auxiliary	Yes
16	678F677	Spring, Auxiliary Lever	Yes
17	820F008	Lever, Hub Assembly	Yes
20	820F048	Spring, Hub Lever	Yes
21	701F748	Lever, Cylinder Latch Lever	Yes
22	705F949	Stop, Cylinder Latch Lever	Yes
23	436F177	Ring, Retaining	Yes
24	685F387	Spring, Stop	Yes
28	466F229	Spacer, Square	Yes
29	404F858	Spring, Lever Return	Yes
30	402F738	Bracket, Cylinder Set Screw	Yes
31	404F868	Bracket, Align	Yes
32	701F705	Hub, Turnpiece Large	Yes
34	684F188	Screw, FHUM-PH-TITE #8-32 x 3/8"	Yes
		Spacer, Hub	
∆ 35	684F119	Lever	Yes
	853F089	Knob	
36	684F129	Spacer, Lever Return Spring	Yes
37	684F067	Screw, Stop	Yes
39	701F565	Lever, Latch Hold Back	Yes
See page 53	681F34 FIN*	Armored Front	Yes
See page 52	236L72018	Std. Strike	Yes
See page 74	429F41 FIN*	Mortise Lock Mounting Packet	Yes

*Specify finish

The warranty on Corbin Russwin products becomes void if the product is modified in any way, regardless of whether the modifications causes or contributes to any alleged defect. If a Corbin Russwin product is modified it may no longer meet industry certification and quality control standards applicable to the original product and is no longer a genuine Corbin Russwin product.



Classroom Holdback, Entrance or Office Holdback



Parts common to both lever and knob trim designs.

Parts for lever trim designs only.

 \triangle Lever and knob trim designs utilize different part numbers. See table.

The warranty on Corbin Russwin products becomes void if the product is modified in any way, regardless of whether the modifications causes or contributes to any alleged defect. If a Corbin Russwin product is modified it may no longer meet industry certification and quality control standards applicable to the original product and is no longer a genuine Corbin Russwin product.



Storeroom or Closet

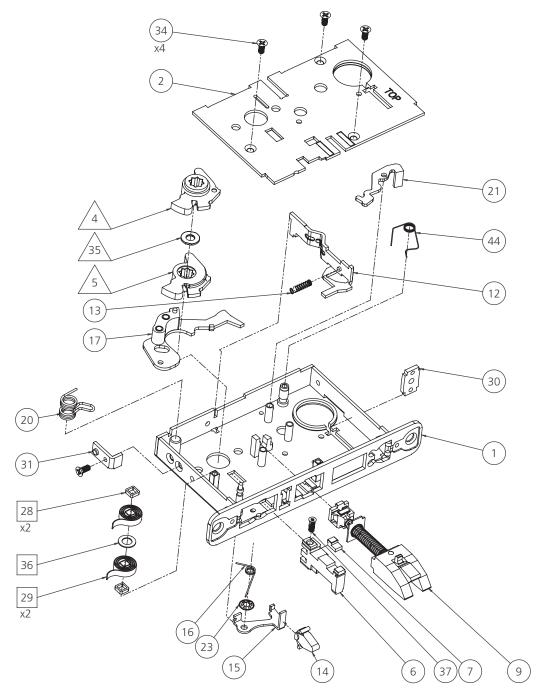
ITEM NO.	PART NUMBER	DESCRIPTION	SELLABLE
1	820F268	Case & Front SA, Standard	No
2	700F278	Cap, Case Standard	No
		Hub (Cap Side)	
4	820F068	Lever	Yes
	853F068	Knob	
		Hub (Case Side)	
5	820F078	Lever	Yes
	853F078	Knob	
6	684F055	Stop	Yes
7	684F559	Stop, Fixed	Yes
9	688F177	Latchbolt Sub-Assembly, Standard	Yes
12	624F488	Lever, Deadlocking	Yes
13	700F907	Spring, Deadlocking Spring	Yes
14	403F677	Latch, Axuiliary	Yes
15	678F548	Lever, Auxiliary	Yes
16	678F677	Spring, Auxiliary Lever	Yes
17	820F008	Lever, Hub Assembly	Yes
20	820F048	Spring, Hub Lever	Yes
21	701F748	Lever, Cylinder Latch Lever	Yes
28	466F229	Spacer, Square	Yes
29	404F858	Spring, Lever Return	Yes
23	436F177	Ring, Retaining	Yes
30	402F738	Bracket, Cylinder Set Screw	Yes
31	404F868	Bracket, Align	Yes
34	684F188	Screw, FHUM-PH-TITE #8-32 x 3/8"	Yes
		Spacer, Hub	
∆ 35	684F119	Lever	Yes
	853F089	Knob	
36	684F129	Spacer, Lever Return Spring	Yes
37	684F067	Screw, Stop	Yes
44	700F957	Spring, Cylinder Latch Lever	Yes
See page 53	624F49 FIN*	Armored Front	Yes
See page 52	236L72018	Std. Strike	Yes
See page 74	429F41 FIN*	Mortise Lock Mounting Packet	Yes

*Specify finish

The warranty on Corbin Russwin products becomes void if the product is modified in any way, regardless of whether the modifications causes or contributes to any alleged defect. If a Corbin Russwin product is modified it may no longer meet industry certification and quality control standards applicable to the original product and is no longer a genuine Corbin Russwin product.



Storeroom or Closet



O Parts common to both lever and knob trim designs.

Parts for lever trim designs only.

 \triangle Lever and knob trim designs utilize different part numbers. See table.

The warranty on Corbin Russwin products becomes void if the product is modified in any way, regardless of whether the modifications causes or contribute Corbin Russwin product is modified it may no longer meet industry certification and quality control standards applicable to the original product and is no lo



Privacy

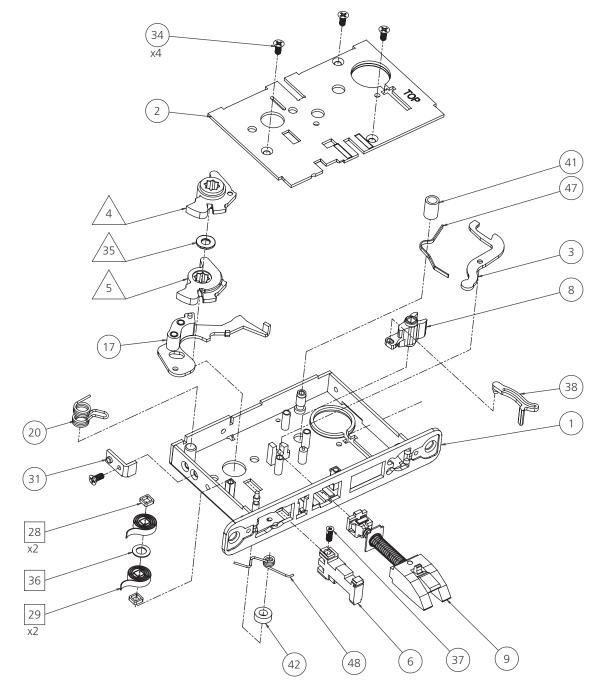
ITEM NO.	PART NUMBER	DESCRIPTION	SELLABLE
1	820F278	Case & Front SA, Func. 60/68	No
2	700F278	Cap, Case Standard	No
3	790F008	Lever, Stop	Yes
		Hub (Cap Side)	
∖ 4	820F068	Lever	Yes
	853F068	Knob	
		Hub (Case Side)	
\ 5	820F078	Lever	Yes
	853F078	Knob	
6	684F055	Stop	Yes
8	790F035	Hub, Turnpiece Func. 60/68	Yes
9	688F177	Latchbolt Sub-Assembly, Standard	Yes
17	820F148	Lever, Hub Assembly With Hook	Yes
20	820F048	Spring, Hub Lever	Yes
28	466F229	Spacer, Square	Yes
29	404F858	Spring, Lever Return	Yes
31	404F868	Bracket, Align	Yes
34	684F188	Screw, FHUM-PH-TITE #8-32 x 3/8"	Yes
		Spacer, Hub	
35	684F119	Lever	Yes
	853F089	Knob	
36	684F129	Spacer, Lever Return Spring	Yes
37	684F067	Screw, Stop	Yes
38	790F017	Lever, Kick-Off	Yes
41	624F439	Spacer, Tall	Yes
42	624F449	Spacer, Func. 60/69	Yes
47	790F027	Spring, Turn-Piece Hub	Yes
48	790F047	Spring, Auxiliary Stop	Yes
See page 53	423F55 FIN*	Armored Front	Yes
See page 52	236L72018	Std. Strike	Yes
See page 74	429F41 FIN*	Mortise Lock Mounting Packet	Yes

*Specify finish

The warranty on Corbin Russwin products becomes void if the product is modified in any way, regardless of whether the modifications causes or contributes to any alleged defect. If a Corbin Russwin product is modified it may no longer meet industry certification and quality control standards applicable to the original product and is no longer a genuine Corbin Russwin product.



Privacy



O Parts common to both lever and knob trim designs.

Parts for lever trim designs only.

 \triangle Lever and knob trim designs utilize different part numbers. See table.

The warranty on Corbin Russwin products becomes void if the product is modified in any way, regardless of whether the modifications causes or contributes to any alleged defect. If a Corbin Russwin product is modified it may no longer meet industry certification and quality control standards applicable to the original product and is no longer a genuine Corbin Russwin product.



Apartment or Dormitory

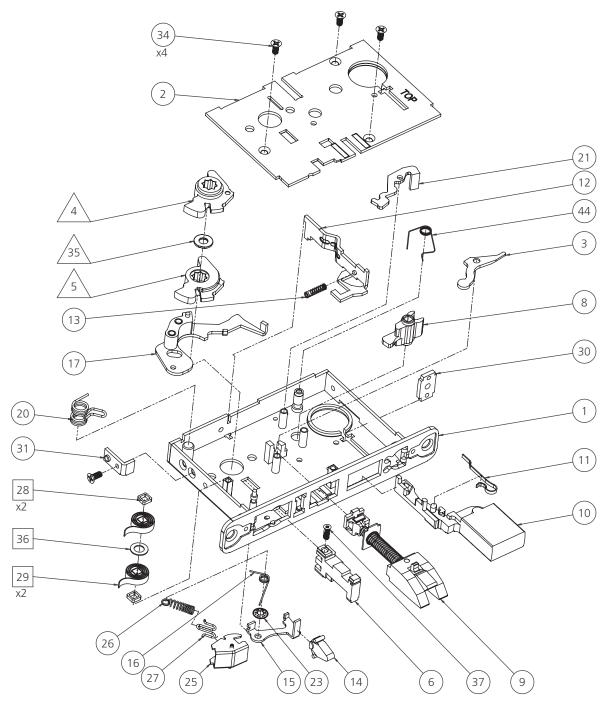
ITEM NO.	PART NUMBER	DESCRIPTION	SELLABLE
1	820F268	Case & Front SA, Standard	No
2	700F278	Cap, Case Standard	No
3	700F748	Lever, Stop	Yes
		Hub (Cap Side)	
∆ 4	820F068	Lever	Yes
	853F068	Knob	
		Hub (Case Side)	
Δ 5	820F078	Lever	Yes
	853F078	Knob	
6	684F055	Stop	Yes
8	813F505	Hub, Turnpiece Standard	Yes
9	688F177	Latchbolt Sub-Assembly, Standard	Yes
10	702F987	Deadbolt, Standard	Yes
11	701F228	Spring, Deadbolt	Yes
12	602F198	Lever, Deadlocking	Yes
13	700F907	Spring, Deadlocking Spring	Yes
14	403F677	Latch, Axuiliary	Yes
15	678F548	Lever, Auxiliary	Yes
16	678F677	Spring, Auxiliary Lever	Yes
17	820F148	Lever, Hub Assembly With Hook	Yes
20	820F048	Spring, Hub Lever	Yes
21	701F748	Lever, Cylinder Latch Lever	Yes
23	436F177	Ring, Retaining	Yes
25	461F012 - 26	Toggle Sub-Assembly	Yes
26	402F637	Spring, Toggle	Yes
27	402F617	Toggle Spring Seat	Yes
28	466F229	Spacer, Square	Yes
29	404F858	Spring, Lever Return	Yes
30	402F738	Bracket, Cylinder Set Screw	Yes
31	404F868	Bracket, Align	Yes
34	684F188	Screw, FHUM-PH-TITE #8-32 x 3/8"	Yes
		Spacer, Hub	
35	684F119	Lever	Yes
	853F089	Knob	
36	684F129	Spacer, Lever Return Spring	Yes
37	684F067	Screw, Stop	Yes
44	700F957	Spring, Cylinder Latch Lever	Yes
See page 53	402F29 FIN*	Armored Front	Yes
See page 52	236L72018	Std. Strike	Yes
See page 74	429F41 FIN*	Mortise Lock Mounting Packet	Yes

*Specify finish

The warranty on Corbin Russwin products becomes void if the product is modified in any way, regardless of whether the modifications causes or contributes to any alleged defect. If a Corbin Russwin product is modified it may no longer meet industry certification and quality control standards applicable to the original product and is no longer a genuine Corbin Russwin product.



Apartment or Dormitory



Parts common to both lever and knob trim designs.

Parts for lever trim designs only.

 \triangle Lever and knob trim designs utilize different part numbers. See table.

The warranty on Corbin Russwin products becomes void if the product is modified in any way, regardless of whether the modifications causes or contributes to any alleged defect. If a Corbin Russwin product is modified it may no longer meet industry certification and quality control standards applicable to the original product and is no longer a genuine Corbin Russwin product.



Privacy or Apartment

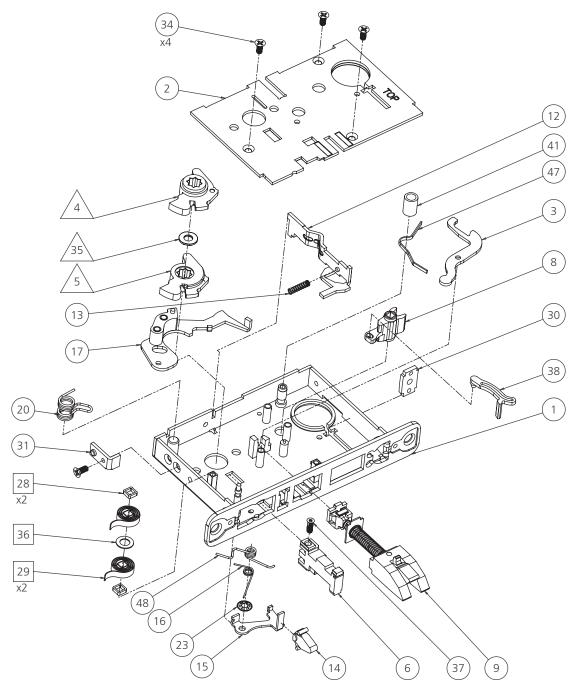
ITEM NO.	PART NUMBER	DESCRIPTION	SELLABLE
1	820F278	Case & Front SA, Func. 60/68	No
2	700F278	Cap, Case Standard	No
3	790F008	Lever, Stop	Yes
		Hub (Cap Side)	
∆ 4	820F068	Lever	Yes
	853F068	Knob	
		Hub (Case Side)	
5	820F078	Lever	Yes
	853F078	Knob	
6	684F055	Stop	Yes
8	790F035	Hub, Turnpiece Func. 60/68	Yes
9	688F177	Latchbolt Sub-Assembly, Standard	Yes
12	624F488	Lever, Deadlocking	Yes
13	700F907	Spring, Deadlocking Spring	Yes
14	403F677	Latch, Axuiliary	Yes
15	678F548	Lever, Auxiliary	Yes
16	678F677	Spring, Auxiliary Lever	Yes
17	820F148	Lever, Hub Assembly With Hook	Yes
20	820F048	Spring, Hub Lever	Yes
23	436F177	Ring, Retaining	Yes
28	466F229	Spacer, Square	Yes
29	404F858	Spring, Lever Return	Yes
30	402F738	Bracket, Cylinder Set Screw	Yes
31	404F868	Bracket, Align	Yes
34	684F188	Screw, FHUM-PH-TITE #8-32 x 3/8"	Yes
		Spacer, Hub	
35	684F119	Lever	Yes
	853F089	Knob	
36	684F129	Spacer, Lever Return Spring	Yes
37	684F067	Screw, Stop	Yes
38	790F017	Lever, Kick-Off	Yes
41	624F439	Spacer, Tall	Yes
47	790F027	Spring, Turn-Piece Hub	Yes
48	790F047	Spring, Auxiliary Stop	Yes
See page 53	624F49 FIN*	Armored Front	Yes
See page 52	236L72018	Std. Strike	Yes
See page 74	429F41 FIN*	Mortise Lock Mounting Packet	Yes

*Specify finish

The warranty on Corbin Russwin products becomes void if the product is modified in any way, regardless of whether the modifications causes or contributes to any alleged defect. If a Corbin Russwin product is modified it may no longer meet industry certification and quality control standards applicable to the original product and is no longer a genuine Corbin Russwin product.



Privacy or Apartment



Parts common to both lever and knob trim designs.

Parts for lever trim designs only.

 \triangle Lever and knob trim designs utilize different part numbers. See table.

The warranty on Corbin Russwin products becomes void if the product is modified in any way, regardless of whether the modifications causes or contributes to any alleged defect. If a Corbin Russwin product is modified it may no longer meet industry certification and quality control standards applicable to the original product and is no longer a genuine Corbin Russwin product.



Institutional Privacy

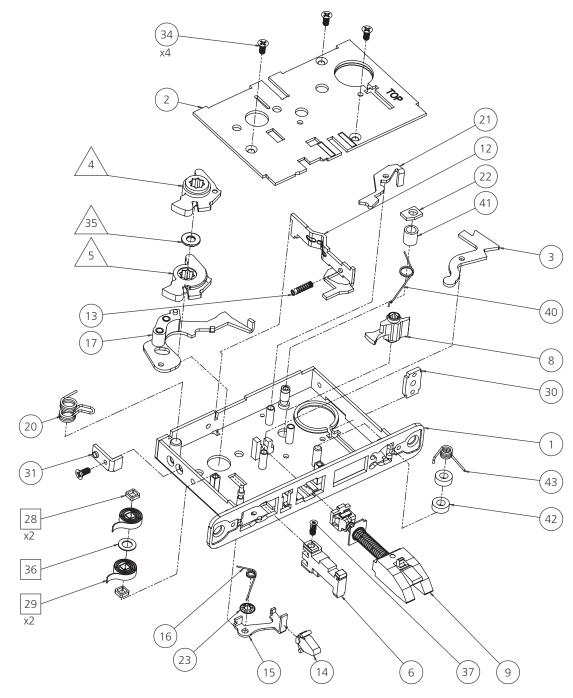
ITEM NO.	PART NUMBER	DESCRIPTION	SELLABLE
1	820F288	Case & Front SA, Func. 69	No
2	700F278	Cap, Case Standard	No
3	720F698	Lever, Stop	Yes
		Hub (Cap Side)	
4	820F068	Lever	Yes
	853F068	Knob	
		Hub (Case Side)	
5	820F078	Lever	Yes
	853F078	Knob	
6	684F055	Stop	Yes
8	624F455	Hub, Turnpiece Func. 69	Yes
9	688F177	Latchbolt Sub-Assembly, Standard	Yes
12	624F488	Lever, Deadlocking	Yes
13	700F907	Spring, Deadlocking Spring	Yes
14	403F677	Latch, Axuiliary	Yes
15	678F548	Lever, Auxiliary	Yes
16	678F677	Spring, Auxiliary Lever	Yes
17	820F148	Lever, Hub Assembly With Hook	Yes
20	820F048	Spring, Hub Lever	Yes
21	688F148	Lever, Cylinder Latch Func. 69	Yes
22	705F949	Stop, Cylinder Latch Lever	Yes
23	436F177	Ring, Retaining	Yes
28	466F229	Spacer, Square	Yes
29	404F858	Spring, Lever Return	Yes
30	402F738	Bracket, Cylinder Set Screw	Yes
31	404F868	Bracket, Align	Yes
34	684F188	Screw, FHUM-PH-TITE #8-32 x 3/8"	Yes
		Spacer, Hub	
35	684F119	Lever	Yes
	853F089	Knob	
36	684F129	Spacer, Lever Return Spring	Yes
37	684F067	Screw, Stop	Yes
40	624F427	Spring, Turnpiece Hub, Func. 69	Yes
41	723F599	Spacer, Short	Yes
42	624F449	Spacer, Func. 60/69	Yes
43	688F017	Spring, Kick-Off	Yes
See page 53	624F49 FIN*	Armored Front	Yes
See page 52	236L72018	Std. Strike	Yes
See page 74	429F41 FIN*	Mortise Lock Mounting Packet	Yes

*Specify finish

The warranty on Corbin Russwin products becomes void if the product is modified in any way, regardless of whether the modifications causes or contributes to any alleged defect. If a Corbin Russwin product is modified it may no longer meet industry certification and quality control standards applicable to the original product and is no longer a genuine Corbin Russwin product.



Institutional Privacy



O Parts common to both lever and knob trim designs.

Parts for lever trim designs only.

 \triangle Lever and knob trim designs utilize different part numbers. See table.

The warranty on Corbin Russwin products becomes void if the product is modified in any way, regardless of whether the modifications causes or contributes to any alleged defect. If a Corbin Russwin product is modified it may no longer meet industry certification and quality control standards applicable to the original product and is no longer a genuine Corbin Russwin product.



Classroom Intruder, Classroom Security, Security Entrance or Office

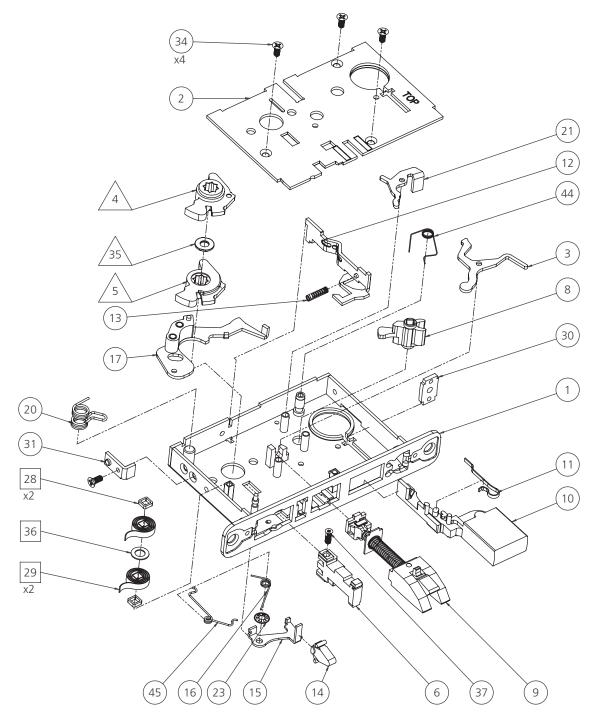
ITEM NO. PART NUMBER		R DESCRIPTION		
1	820F268	Case & Front SA, Standard	No	
2	700F278	Cap, Case Standard	No	
3	753F078	Lever, Stop	Yes	
		Hub (Cap Side)		
4	820F068	Lever	Yes	
	853F068	Knob		
		Hub (Case Side)		
5	820F078	Lever	Yes	
7	853F078	Knob		
6	684F055	Stop	Yes	
8	813F505	Hub, Turnpiece Standard	Yes	
9	688F177	Latchbolt Sub-Assembly, Standard	Yes	
10	753F697	Deadbolt, Func. 72	Yes	
11	701F228	Spring, Deadbolt	Yes	
12	700F218	Lever, Deadlocking	Yes	
13	700F907	Spring, Deadlocking Spring	Yes	
14	403F677	Latch, Axuiliary	Yes	
15	678F548	Lever, Auxiliary	Yes	
16	678F677	Spring, Auxiliary Lever	Yes	
17	820F148	Lever, Hub Assembly With Hook	Yes	
20	820F048	Spring, Hub Lever	Yes	
21	753F092	Lever, Cylinder Latch Func. 72	Yes	
23	436F177	Ring, Retaining	Yes	
28	466F229	Spacer, Square	Yes	
29	404F858	Spring, Lever Return	Yes	
30	402F738	Bracket, Cylinder Set Screw	Yes	
31	404F868	Bracket, Align	Yes	
34	684F188	Screw, FHUM-PH-TITE #8-32 x 3/8"	Yes	
		Spacer, Hub		
35	684F119	Lever	Yes	
	853F089	Knob		
36	684F129	Spacer, Lever Return Spring	Yes	
37	684F067	Screw, Stop	Yes	
44	700F957	Spring, Cylinder Latch Lever	Yes	
45	703F997	Spring, Stop, Func. 72	Yes	
See page 53	402F30 FIN*	Armored Front	Yes	
See page 52	236L72018	Std. Strike	Yes	
	429F41 FIN*	Mortise Lock Mounting Packet		
See page 74		NOTE: For double cylinder functions an additional cylinder set screw is required.	Yes	
	488F088	Cylinder Set Screw		

*Specify finish

The warranty on Corbin Russwin products becomes void if the product is modified in any way, regardless of whether the modifications causes or contributes to any alleged defect. If a Corbin Russwin product is modified it may no longer meet industry certification and quality control standards applicable to the original product and is no longer a genuine Corbin Russwin product.



Classroom Intruder, Classroom Security, Security Entrance or Office



Parts common to both lever and knob trim designs.

Parts for lever trim designs only.

 \triangle Lever and knob trim designs utilize different part numbers. See table.

The warranty on Corbin Russwin products becomes void if the product is modified in any way, regardless of whether the modifications causes or contribute Corbin Russwin product is modified it may no longer meet industry certification and quality control standards applicable to the original product and is no lo



Half Active Dummy Trim

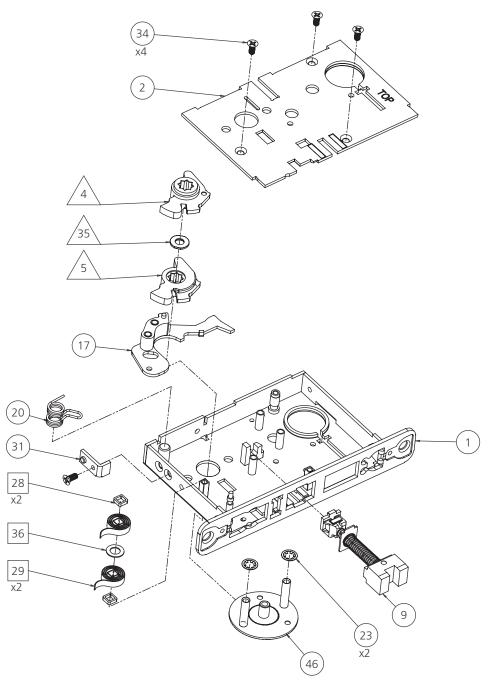
ITEM NO.	PART NUMBER	DESCRIPTION	SELLABLE
1	820F268	Case & Front SA, Standard	No
2	700F278	Cap, Case Standard	No
		Hub (Cap Side)	
△ 4	820F068	Lever	Yes
	853F068	Knob	
		Hub (Case Side)	
∆ 5	820F078	Lever	Yes
	853F078	Knob	
9	778F057	Latchbolt Sub-Assembly	Yes
17	820F008	Lever, Hub Assembly	Yes
20	820F048	Spring, Hub Lever	Yes
23	427F078	Ring, Retaining M30	Yes
28	466F229	Spacer, Square	Yes
29	404F858	Spring, Lever Return	Yes
31	404F868	Bracket, Align	Yes
34	684F188	Screw, FHUM-PH-TITE #8-32 x 3/8"	Yes
		Spacer, Hub	
35	684F119	Lever	Yes
	853F089	Knob	
36	684F129	Spacer, Lever Return Spring	Yes
46	488F278	M30 Adapter Plate	Yes
See page 53	720F43 FIN*	Armored Front	Yes
See page 52	236L72018	Std. Strike	Yes
See page 74	429F41 FIN*	Mortise Lock Mounting Packet	Yes

*Specify finish

The warranty on Corbin Russwin products becomes void if the product is modified in any way, regardless of whether the modifications causes or contributes to any alleged defect. If a Corbin Russwin product is modified it may no longer meet industry certification and quality control standards applicable to the original product and is no longer a genuine Corbin Russwin product.



Half Active Dummy Trim



O Parts common to both lever and knob trim designs.

Parts for lever trim designs only.

 \triangle Lever and knob trim designs utilize different part numbers. See table.

The warranty on Corbin Russwin products becomes void if the product is modified in any way, regardless of whether the modifications causes or contributes to any alleged defect. If a Corbin Russwin product is modified it may no longer meet industry certification and quality control standards applicable to the original product and is no longer a genuine Corbin Russwin product.



Dormitory or Exit

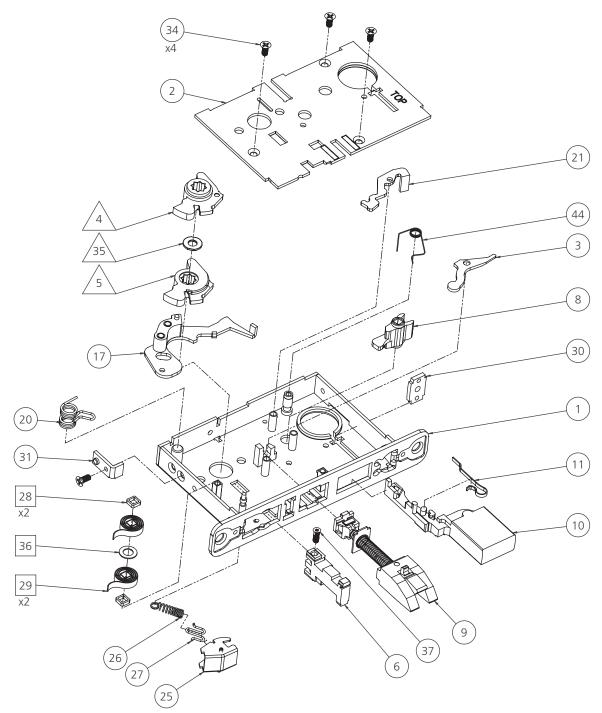
ITEM NO. PART NUMBER		PART NUMBER DESCRIPTION	
1	820F268	Case & Front SA, Standard	No
2	700F278	Cap, Case Standard	No
3	700F748	Lever, Stop	Yes
		Hub (Cap Side)	
△ 4	820F068	Lever	Yes
	853F068	Knob	
		Hub (Case Side)	
∧ 5	820F078	Lever	Yes
	853F078	Knob	
6	684F055	Stop	Yes
8	813F505	Hub, Turnpiece Standard	Yes
9	688F177	Latchbolt Sub-Assembly, Standard	Yes
10	702F987	Deadbolt, Standard	Yes
11	701F228	Spring, Deadbolt	Yes
17	820F148	Lever, Hub Assembly With Hook	Yes
20	820F048	Spring, Hub Lever	Yes
21	701F748	Lever, Cylinder Latch Lever	Yes
25	461F012 - 26	Toggle Sub-Assembly	Yes
26	402F637	Spring, Toggle	Yes
27	402F617	Toggle Spring Seat	Yes
28	466F229	Spacer, Square	Yes
29	404F858	Spring, Lever Return	Yes
30	402F738	Bracket, Cylinder Set Screw	Yes
31	404F868	Bracket, Align	Yes
34	684F188	Screw, FHUM-PH-TITE #8-32 x 3/8"	Yes
		Spacer, Hub	
∧ 35	684F119	Lever	Yes
	853F089	Knob	
36	684F129	Spacer, Lever Return Spring	Yes
37	684F067	Screw, Stop	Yes
44	700F957	Spring, Cylinder Latch Lever	Yes
See page 53	624F49 FIN*	Armored Front	Yes
See page 52	236L72018	Std. Strike	Yes
	429F41 FIN*	Mortise Lock Mounting Packet	
See page 74		NOTE: For double cylinder functions an additional cylinder set screw is required.	Yes
	488F088	Cylinder Set Screw	

*Specify finish

The warranty on Corbin Russwin products becomes void if the product is modified in any way, regardless of whether the modifications causes or contributes to any alleged defect. If a Corbin Russwin product is modified it may no longer meet industry certification and quality control standards applicable to the original product and is no longer a genuine Corbin Russwin product.



Dormitory or Exit



Parts common to both lever and knob trim designs.

Parts for lever trim designs only.

 \triangle Lever and knob trim designs utilize different part numbers. See table.

The warranty on Corbin Russwin products becomes void if the product is modified in any way, regardless of whether the modifications causes or contributes to any alleged defect. If a Corbin Russwin product is modified it may no longer meet industry certification and quality control standards applicable to the original product and is no longer a genuine Corbin Russwin product.



Security Vestibule

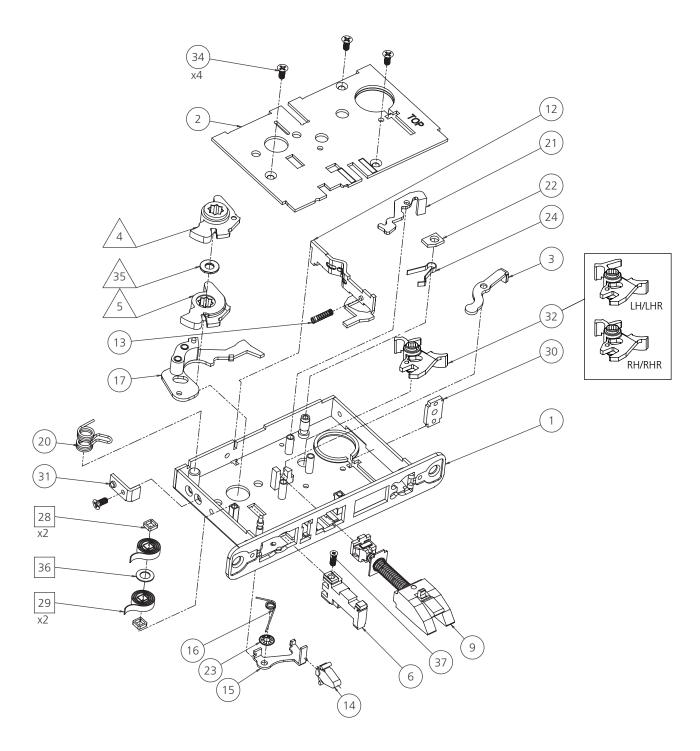
ITEM NO. PART NUMBER DESCRIPTION		SELLABLE	
1	820F268	Case & Front SA, Standard	No
2	700F278	Cap, Case Standard	No
3	681F448	Lever, Stop	Yes
		Hub (Cap Side)	
∖ 4	820F068	Lever	Yes
	853F068	Knob	
		Hub (Case Side)	
\ 5	820F078	Lever	Yes
_	853F078	Knob	
6	684F055	Stop	Yes
9	688F177	Latchbolt Sub-Assembly, Standard	Yes
12	624F488	Lever, Deadlocking	Yes
13	700F907	Spring, Deadlocking Spring	Yes
14	403F677	Latch, Axuiliary	Yes
15	678F548	Lever, Auxiliary	Yes
16	678F677	Spring, Auxiliary Lever	Yes
17	820F008	Lever, Hub Assembly	Yes
20	820F048	Spring, Hub Lever	Yes
21	701F748	Lever, Cylinder Latch Lever	Yes
22	705F959	Stop, Cylinder Latch Lever	Yes
23	436F177	Ring, Retaining	Yes
24	685F387	Spring, Stop	Yes
28	466F229	Spacer, Square	Yes
29	404F858	Spring, Lever Return	Yes
30	402F738	Bracket, Cylinder Set Screw	Yes
31	404F868	Bracket, Align	Yes
22	856F865	Hub, Turnpiece Large RH/RHR	N/
32	856F875	Hub, Turnpiece Large LH/LHR	Yes
34	684F188	Screw, FHUM-PH-TITE #8-32 x 3/8"	Yes
		Spacer, Hub	
35	684F119	Lever	Yes
_	853F089	Knob	
36	684F129	Spacer, Lever Return Spring	Yes
37	684F067	Screw, Stop	Yes
See page 53	624F49 FIN*	Armored Front	Yes
See page 52	236L72018	Std. Strike	Yes
	429F41 FIN*	Mortise Lock Mounting Packet	
See page 74		NOTE: For double cylinder functions an additional cylinder set screw is required.	Yes
	1		1

*Specify finish

The warranty on Corbin Russwin products becomes void if the product is modified in any way, regardless of whether the modifications causes or contributes to any alleged defect. If a Corbin Russwin product is modified it may no longer meet industry certification and quality control standards applicable to the original product and is no longer a genuine Corbin Russwin product.



Security Vestibule



Parts common to both lever and knob trim designs.

Parts for lever trim designs only.

 \triangle Lever and knob trim designs utilize different part numbers. See table.

The warranty on Corbin Russwin products becomes void if the product is modified in any way, regardless of whether the modifications causes or contributes to any alleged defect. If a Corbin Russwin product is modified it may no longer meet industry certification and quality control standards applicable to the original product and is no longer a genuine Corbin Russwin product.



Fully Active Dummy Trim

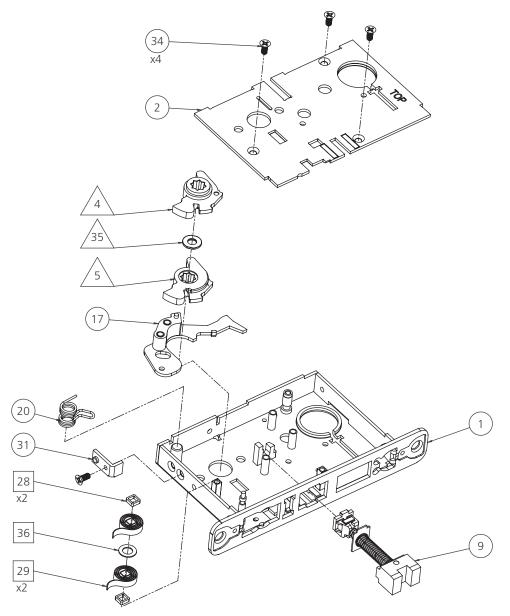
ITEM NO.	PART NUMBER	DESCRIPTION	SELLABLE
1	820F268	Case & Front SA, Standard	No
2	700F278	Cap, Case Standard	No
		Hub (Cap Side)	
\triangle 4	820F068	Lever	Yes
	853F068	Knob	
		Hub (Case Side)	
△ 5	820F078	Lever	Yes
	853F078	Knob	
9	778F057	Latchbolt Sub-Assembly	Yes
17	820F008	Lever, Hub Assembly	Yes
20	820F048	Spring, Hub Lever	Yes
28	466F229	Spacer, Square	Yes
29	404F858	Spring, Lever Return	Yes
31	404F868	Bracket, Align	Yes
34	684F188	Screw, FHUM-PH-TITE #8-32 x 3/8"	Yes
		Spacer, Hub	
△ 35	684F119	Lever	Yes
	853F089	Knob	
36	684F129	Spacer, Lever Return Spring	Yes
See page 53	720F43 FIN*	Armored Front	Yes
See page 52	236L72018	Std. Strike	Yes
See page 74	429F41 FIN*	Mortise Lock Mounting Packet	Yes

*Specify finish

The warranty on Corbin Russwin products becomes void if the product is modified in any way, regardless of whether the modifications causes or contributes to any alleged defect. If a Corbin Russwin product is modified it may no longer meet industry certification and quality control standards applicable to the original product and is no longer a genuine Corbin Russwin product.



Fully Active Dummy Trim



Parts common to both lever and knob trim designs.

Parts for lever trim designs only.

 \triangle Lever and knob trim designs utilize different part numbers. See table.

The warranty on Corbin Russwin products becomes void if the product is modified in any way, regardless of whether the modifications causes or contributes to any alleged defect. If a Corbin Russwin product is modified it may no longer meet industry certification and quality control standards applicable to the original product and is no longer a genuine Corbin Russwin product.



Security Institution or Utility

ITEM NO. PART NUMBER DES		DESCRIPTION	SELLABLE
1	820F268	Case & Front SA, Standard	No
2	700F278	Cap, Case Standard	No
		Hub (Cap Side)	
∖ 4	820F068	Lever	Yes
	853F068	Knob	
		Hub (Case Side)	
5	820F078	Lever	Yes
	853F078	Knob	
6	684F055	Stop	Yes
7	684F559	Stop, Fixed	Yes
8	813F505	Hub, Turnpiece Standard	Yes
9	688F177	Latchbolt Sub-Assembly, Standard	Yes
10	702F987	Deadbolt, Standard	Yes
11	701F228	Spring, Deadbolt	Yes
12	624F488	Lever, Deadlocking	Yes
13	700F907	Spring, Deadlocking Spring	Yes
14	403F677	Latch, Axuiliary	Yes
15	678F548	Lever, Auxiliary	Yes
16	678F677	Spring, Auxiliary Lever	Yes
17	820F008	Lever, Hub Assembly	Yes
20	820F048	Spring, Hub Lever	Yes
21	701F748	Lever, Cylinder Latch Lever	Yes
23	436F177	Ring, Retaining	Yes
28	466F229	Spacer, Square	Yes
29	404F858	Spring, Lever Return	Yes
30	402F738	Bracket, Cylinder Set Screw	Yes
31	404F868	Bracket, Align	Yes
34	684F188	Screw, FHUM-PH-TITE #8-32 x 3/8"	Yes
		Spacer, Hub	
35	684F119	Lever	Yes
	853F089	Knob	
36	684F129	Spacer, Lever Return Spring	Yes
37	684F067	Screw, Stop	Yes
44	700F957	Spring, Cylinder Latch Lever	Yes
See page 53	402F30 FIN*	Armored Front	Yes
See page 52	236L72018	Std. Strike	Yes
	429F41 FIN*	Mortise Lock Mounting Packet	
See page 74		NOTE: For double cylinder functions an additional cylinder set screw is required.	Yes

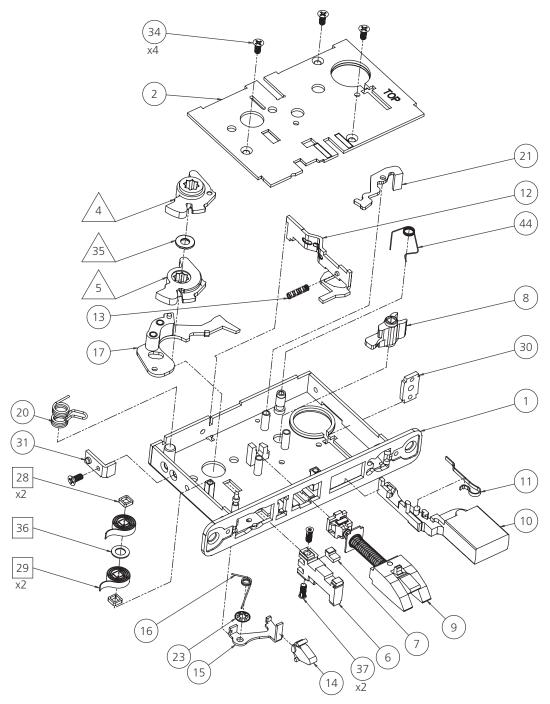
*Specify finish

The warranty on Corbin Russwin products becomes void if the product is modified in any way, regardless of whether the modifications causes or contributes to any alleged defect. If a Corbin Russwin product is modified it may no longer meet industry certification and quality control standards applicable to the original product and is no longer a genuine Corbin Russwin product.

Lorbin Russwin product is modified it may no longer meet industry certification and quality control standards applicable to the original product and is no longer a genuine Corbin Russwin product.



Security Institution or Utility



Parts common to both lever and knob trim designs.

Parts for lever trim designs only.

 \triangle Lever and knob trim designs utilize different part numbers. See table.

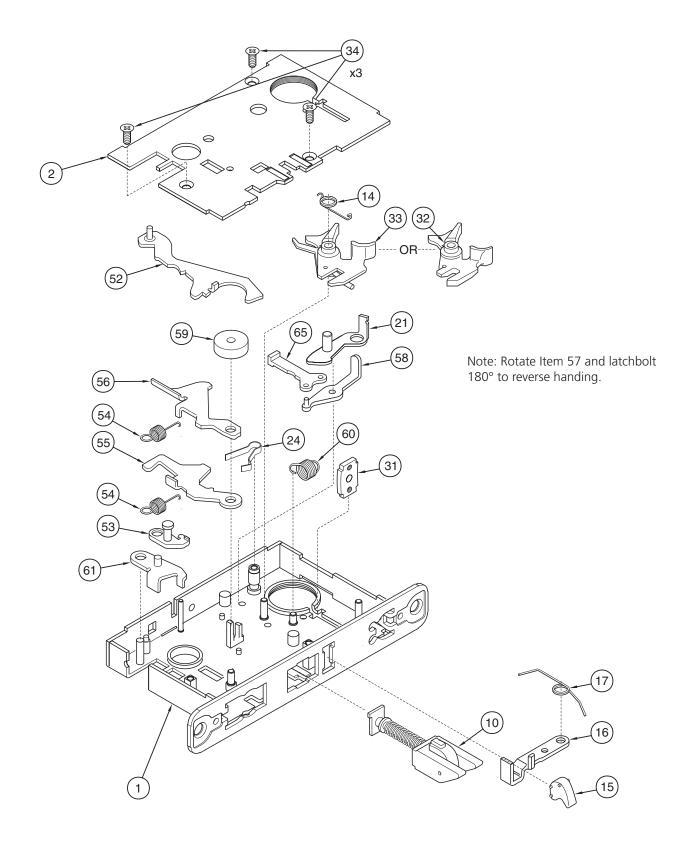
The warranty on Corbin Russwin products becomes void if the product is modified in any way, regardless of whether the modifications causes or contributes to any alleged defect. If a Corbin Russwin product is modified it may no longer meet industry certification and quality control standards applicable to the original product and is no longer a genuine Corbin Russwin product.



ltem	Part No.	Description
1	535F198	Case & Front Sub Assembly
2	424F368	Cap, Case
10	674F177	Latchbolt
14	236F178	Spring, Locking Lever
15	402F937	Latch, 5/16" Auxiliary
16	426F478	Lever, Auxiliary Latch
17	426F488	Spring, Auxiliary Latch Lever
21	362F068	Lever, Cylinder Latch
24	685F387	Spring, Stopworks
31	402F738	Bracket, Cylinder Set Screw
32	397F359	Lever, Cylinder Stop, for MLE09
33	398F149	Lever Hold Back, for MLE08
34	684F188	Screw, FHUM-PH-TITE #8-32 x 3/8"
See page 53	611F20 FIN*	Armored Front
See page 52	405L14 018	Std. Strike
See page 74	429F41 FIN*	Mortise Lock Mounting Packet
52	466F868	Lever, Locking
53	424F358	Lever, Latch
54	363F528	Spring, Thumbturn Lever
55	440F728	Lever, Bottom Thumbturn
56	440F738	Lever, Top Thumbturn
57	363F348	Lever, Thumbturn Latch
58	345F538	Lever, Connecting
59	424F138	Washer, Hold
60	132F893	Spring
61	424F328	Lever, Auxiliary

The warranty on Corbin Russwin products becomes void if the product is modified in any way, regardless of whether the modifications causes or contributes to any alleged defect. If a Corbin Russwin product is modified it may no longer meet industry certification and quality control standards applicable to the original product and is no longer a genuine Corbin Russwin product.





The warranty on Corbin Russwin products becomes void if the product is modified in any way, regardless of whether the modifications causes or contributes to any alleged defect. If a Corbin Russwin product is modified it may no longer meet industry certification and quality control standards applicable to the original product and is no longer a genuine Corbin Russwin product.



(Specify Finish)						
		Latchbolt & Deadbolt		Filler Plate		
			0			
Lip Length	Straight Lip	Curved Lip RH/LHR	Curved Lip LH/RHR	Straight Lip		
7/8"	236L72M014FIN					
1"	236L72M016FIN			236L70M016FIN		
1-1/8"	236L72M018FIN	340L60M018FIN	340L61M018FIN	236L70M018FIN		
1-1/4"	236L72M020FIN	340L60M020FIN	340L61M020FIN	236L70M020FIN		
1-3/8"	236L72M022FIN	340L60M022FIN	340L61M022FIN	236L70M022FIN		
1-1/2"	236L72M024FIN	340L60M024FIN	340L61M024FIN	236L70M024FIN		
1-3/4"	236L72M028FIN	340L60M028FIN	340L61M028FIN	236L70M028FIN		
2"	236L72M032FIN	340L60M032FIN	340L61M032FIN	236L70M032FIN		
2-1/4"	236L72M036FIN	340L60M036FIN	340L61M036FIN	236L70M036FIN		
2-1/2"	236L72M040FIN	340L60M040FIN	340L61M040FIN	236L70M040FIN		
2-3/4"	236L72M044FIN	340L60M044FIN	340L61M044FIN	236L70M044FIN		
3"	236L72M048FIN	340L60M048FIN	340L61M048FIN	236L70M048FIN		

NOTE: On Curved Lip Strikes, the lip length will always be 1/8" longer than the lip length of Straight Lip Strikes for the same door thickness. Example: for 1-3/4" door thickness order Straight Lip Strike in 1-1/8" lip length (236L72M018FIN) or Curved Lip Strike in 1-1/4" lip length (340L60M020FIN). Specify finish.

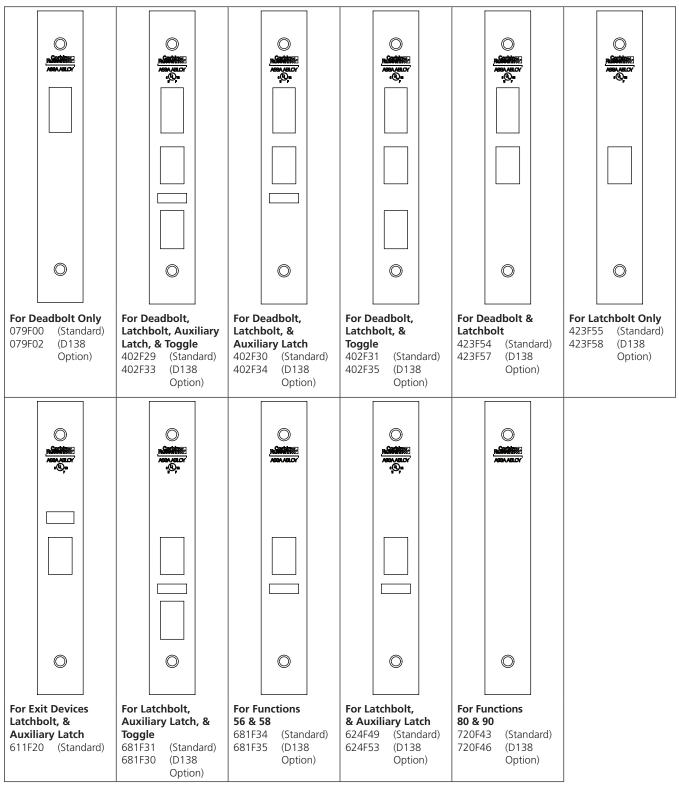
	Open back Strik	e	Exit Device Strike			Wrought Box
			5			
Door Thickness	LHR	RHR	Lip Length	LHR	RHR	Wrought Box
1-3/4" (016)	411L62M016FIN	411L63M016FIN	1-1/8"	405L138M018FIN	405L148M018FIN	is available for all ANSI
2" (018)	411L62M018FIN	411L63M018FIN	1-1/4"	405L138M020FIN	405L148M020FIN	standardized strikes.
2-1/4" (020)	411L62M020FIN	411L63M020FIN	1-3/8"	405L138M022FIN	405L148M022FIN	Part No.: 120F76

The warranty on Corbin Russwin products becomes void if the product is modified in any way, regardless of whether the modifications causes or contributes to any alleged defect. If a Corbin Russwin product is modified it may no longer meet industry certification and quality control standards applicable to the original product and is no longer a genuine Corbin Russwin product.



Armored Fronts

Specify Finish

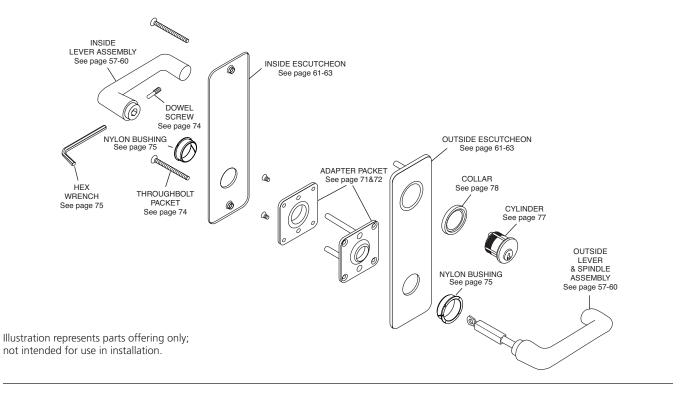


The warranty on Corbin Russwin products becomes void if the product is modified in any way, regardless of whether the modifications causes or contributes to any alleged defect. If a

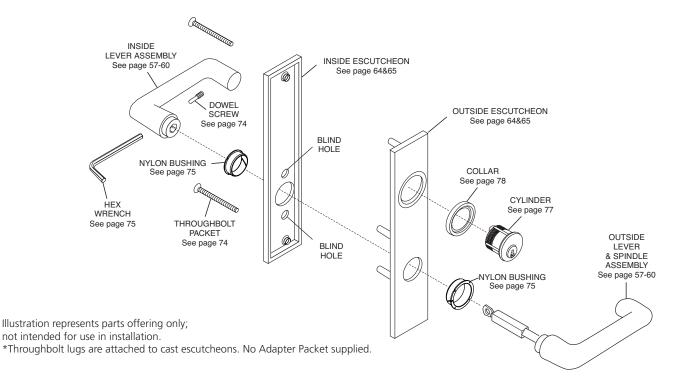
Corbin Russwin product is modified it may no longer meet industry certification and quality control standards applicable to the original product and is no longer a genuine Corbin Russwin product.



Lever or Knob x Wrought Escutcheon



Lever or Knob x Cast Escutcheon*



The warranty on Corbin Russwin products becomes void if the product is modified in any way, regardless of whether the modifications causes or contributes to any alleged defect. If a Corbin Russwin product is modified it may no longer meet industry certification and quality control standards applicable to the original product and is no longer a genuine Corbin Russwin product.



Vandal Resistant Lever Trim Cast Lever x Cast Escutcheon*

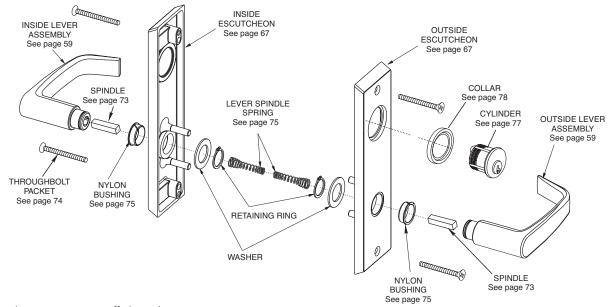


Illustration represents parts offering only;

not intended for use in installation.

*Throughbolt lugs are attached to cast escutcheons. No Adapter Packet supplied.

Lever or Knob x Rose

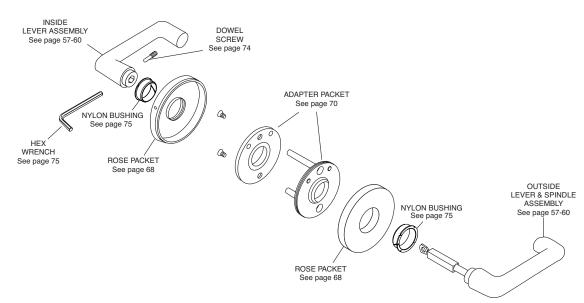
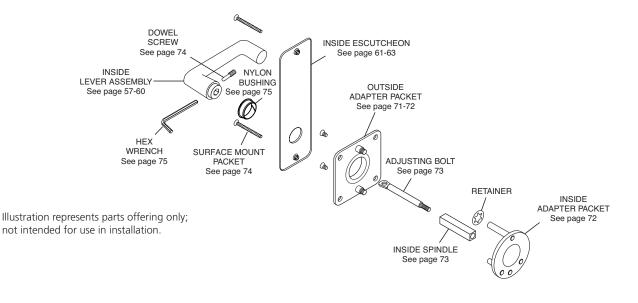


Illustration represents parts offering only; not intended for use in installation.

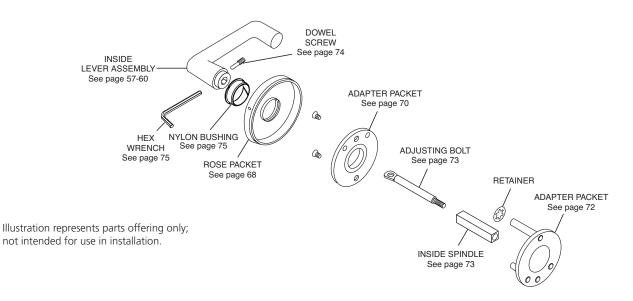
The warranty on Corbin Russwin products becomes void if the product is modified in any way, regardless of whether the modifications causes or contributes to any alleged defect. If a Corbin Russwin product is modified it may no longer meet industry certification and quality control standards applicable to the original product and is no longer a genuine Corbin Russwin product.



Half Trim – Lever or Knob x Escutcheon



Half Trim – Lever or Knob x Rose

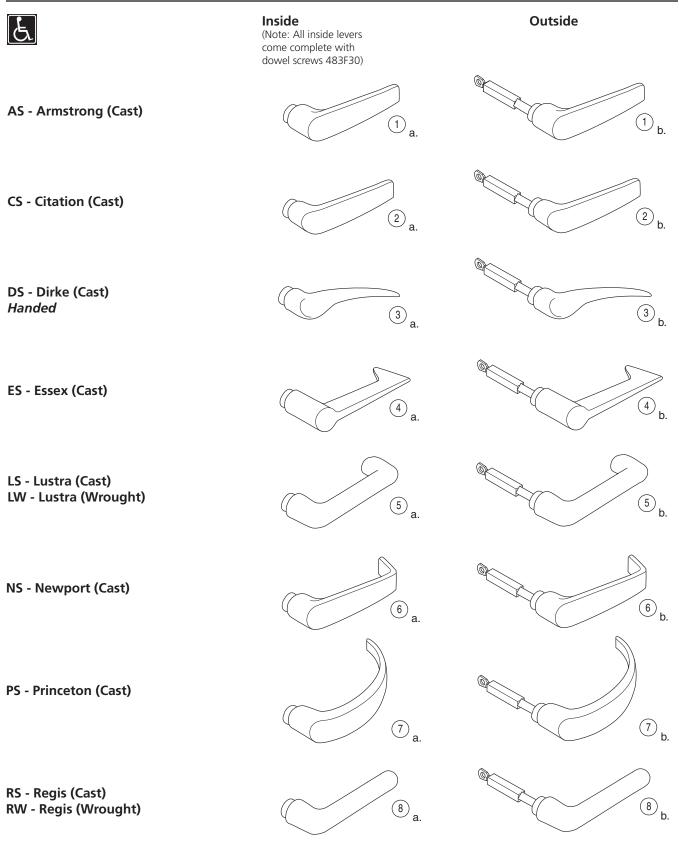


The warranty on Corbin Russwin products becomes void if the product is modified in any way, regardless of whether the modifications causes or contributes to any alleged defect. If a Corbin Russwin product is modified it may no longer meet industry certification and quality control standards applicable to the original product and is no longer a genuine Corbin Russwin product.



Inside Levers & Outside Lever & Spindle Assemblies

ML2000 Parts Manual



The warranty on Corbin Russwin products becomes void if the product is modified in any way, regardless of whether the modifications causes or contributes to any alleged defect. If a Corbin Russwin product is modified it may no longer meet industry certification and quality control standards applicable to the original product and is no longer a genuine Corbin Russwin product.





(Specify Finish)			
ltem	Part No.	Description	
1		AS - Armstrong (Cast)	
А	670F37	Inside Lever	
В		Outside Lever & Spindle Assembly	
	670F64	for 1-3/8" Door	
	670F73	for 1-3/4" Door	
	671F09	for 2-1/4" Door	
2		CS - Citation (Cast)	
А	670F30	Inside Lever	
В		Outside Lever & Spindle Assembly	
	670F57	for 1-3/8" Door	
	670F66	for 1-3/4" Door	
	670F02	for 2-1/4" Door	
3		DS - Dirke (Cast)	
А		Inside Lever for	
	670F32	LH/LHR	
	670F31	RH/RHR	
В		Outside Lever & Spindle Assembly	
	670F59	for 1-3/8" Door - RH/RHR	
	670F58	for 1-3/8" Door - LH/LHR	
	670F68	for 1-3/4" Door - RH/RHR	
	670F67	for 1-3/4" Door - LH/LHR	
	671F04	for 2-1/4" Door - RH/RHR	
	671F03	for 2-1/4" Door - LH/LHR	
4		ES - Essex (Cast)	
А	670F33	Inside Lever	
В		Outside Lever & Spindle Assembly	
	670F60	for 1-3/8" Door	
	670F69	for 1-3/4" Door	
	671F05	for 2-1/4" Door	

Itom	Part No.	Description
Item 5	Part No.	Description
-	670524	LS - Lustra (Cast)
A	670F34	Inside Lever
	402524	LW - Lustra (Wrought)
	493F31	Inside Lever
D		LS - Lustra (Cast)
В	670564	Outside Lever & Spindle Assembly
	670F61	for 1-3/8" Door
	670F70	for 1-3/4" Door
	671F06	for 2-1/4" Door
		LW - Lustra (Wrought)
		Outside Lever & Spindle Assembly
	483F79	for 1-3/8" Door
	483F80	for 1-3/4" Door
	483F81	for 2-1/4" Door
6		NS - Newport (Cast)
А	670F36	Inside Lever
В		Outside Lever & Spindle Assembly
	670F63	for 1-3/8" Door
	670F72	for 1-3/4" Door
	671F08	for 2-1/4" Door
7		PS - Princeton (Cast)
А	670F38	Inside Lever
В		Outside Lever & Spindle Assembly
	670F65	for 1-3/8" Door
	670F74	for 1-3/4" Door
	671F10	for 2-1/4" Door
8		RS - Regis (Cast)
А	670F35	Inside Lever
		RW - Regis (Wrought)
	493F34	Inside Lever
		RS - Regis (Cast)
В		Outside Lever & Spindle Assembly
	670F62	for 1-3/8" Door
	670F71	for 1-3/4" Door
	671F07	for 2-1/4" Door
		RW - Regis (Wrought)
		Outside Lever & Spindle Assembly
	483F82	for 1-3/8" Door
	483F83	for 1-3/4" Door
	483F84	for 2-1/4" Door

The warranty on Corbin Russwin products becomes void if the product is modified in any way, regardless of whether the modifications causes or contributes to any alleged defect. If a Corbin Russwin product is modified it may no longer meet industry certification and quality control standards applicable to the original product and is no longer a genuine Corbin Russwin product.



Inside Levers & Outside Lever & Spindle Assemblies



(Note: All inside levers come complete with

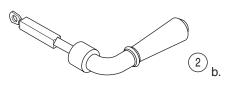
ML2000 Parts Manual

Outside

dowel screws 483F30)

Inside









NS - Newport (Cast stainless steel) (Vandal Resistant)

Z - Zinfandel (Cast)

F - Frascati (Cast)

M - Merlot (Cast)

CS - Citation (Cast stainless steel) (Vandal Resistant) 5

Item	Part No.	Description	Item	Pa
1		FS - Frascati (Cast)	3	
А		Inside Lever for	А	
	692F63	LH/LHR Door		69
	692F64	RH/RHR Door		69
		Outside Lever & Spindle Assembly	В	
	692F75	for 1-3/4" Door - RH/RHR Door		69
	692F76	for 1-3/4" Door - LH/LHR Door		69
В	692F69	for 1-3/8" Door - RH/RHR Door		69
	692F70	for 1-3/8" Door - LH/LHR Door		69
	692F35	for 2-1/4" Door - RH/RHR Door		69
	692F36	for 2-1/4" Door - LH/LHR Door		69
2		MS - Merlot (Cast)	4	
А	692F65	Inside Lever	4	
		Outside Lever & Spindle Assembly		70
D	692F93	for 1-3/4" Door		
В	692F71	for 1-3/8" Door	5	
	692F37	for 2-1/4" Door	-	
				70

(Constitute Timista)

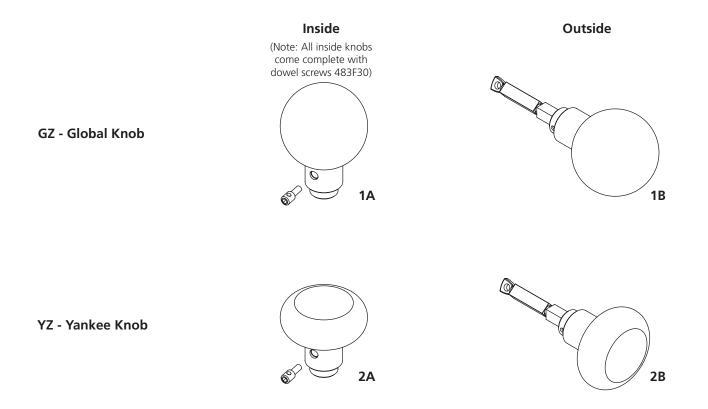
	(Specify Finish)				
Item	Part No.	Description			
3		ZS - Zinfandel (Cast)			
А		Inside Lever for			
	692F66	LH/LHR Door			
	692F67	RH/RHR Door			
В		Outside Lever & Spindle Assembly			
	692F94	for 1-3/4" Door - RH/RHR Door			
	692F95	for 1-3/4" Door - LH/LHR Door			
	692F72	for 1-3/8" Door - RH/RHR Door			
	692F73	for 1-3/8" Door - LH/LHR Door			
	692F38	for 2-1/4" Door - RH/RHR Door			
	692F39	for 2-1/4" Door - LH/LHR Door			
4		NS - Newport Vandal Resistant (Cast Stainless Steel)			
	700F55	Inside & Outside Lever for			
		1 3/4 - 2 1/4" Door			
5		CS - Citation Vandal Resistant (Cast Stainless Steel)			
	700F59	Inside & Outside Lever for			
		1 3/4 - 2 1/4" Door			

(4)

(Cnacify Einich)

The warranty on Corbin Russwin products becomes void if the product is modified in any way, regardless of whether the modifications causes or contributes to any alleged defect. If a Corbin Russwin product is modified it may no longer meet industry certification and quality control standards applicable to the original product and is no longer a genuine Corbin Russwin product.





		(Specify Finish)			(Specify Finish)
ITEM	PART NO.	NO. DESCRIPTION		PART NO.	DESCRIPTION
1		GZ - Global	2		YZ - Yankee
А	854F04	Inside Knob Assembly	А	854F09	Inside Knob Assembly
В		Outside Knob & Spindle Assembly	В		Outside Knob & Spindle Assembly
	854F00	for 1-3/8" Door		854F05	for 1-3/8" Door
	854F01	for 1-3/4" Door		854F06	for 1-3/4" Door
	854F03	for 2-1/4" Door	_	854F08	for 2-1/4" Door

The warranty on Corbin Russwin products becomes void if the product is modified in any way, regardless of whether the modifications causes or contributes to any alleged defect. If a Corbin Russwin product is modified it may no longer meet industry certification and quality control standards applicable to the original product and is no longer a genuine Corbin Russwin product.

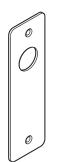


M Escutcheon

ML2000 Parts Manual



Inside Blank

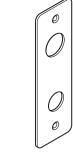


2 Inside For Cylinder Only

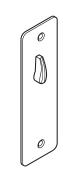


0

0



4 Inside For Cylinder & Grip



5 Inside For **Thumbturn Lever** Only

0

6 Inside For **Thumbturn Lever** & Grip

б

0

 \mathbb{J}



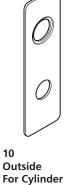
8

7 Outside Blank

9 Outside Outside For Cylinder Only For Grip Only

7-1/2" x 2-1/4" Wrought (Specify Finish)

Item	Part No.	Description		
1	545F45	Inside - Blank		
2	545F00	Inside - for Cylinder Only		
3	544F95	Inside - for Grip Only		
4	544F96	Inside - for Cylinder and Grip		
5		Inside - for Thumbturn Lever Only		
	545F42	for 1-3/8" Door		
	545F43	for 1-3/4" Door		
	545F44	for 2-1/4" Door		
	707F79	for 1-3/8" Door (M34 Option)		
	707F80	for 1-3/4" - 2" Door (M34 Option)		
	707F81	for 2-1/4" Door (M34 Option)		



& Grip



Outside For Grip & **Emergency Key**



12 **Outside For** Cylinder, Grip & Indicator

7-1/2" x 2-1/4" Wrought (Specify Finish)

Item	Part No.	Description
6		Inside - for Thumbturn Lever & Grip
	544F97	for 1-3/8" Door
	544F98	for 1-3/4" Door
	544F99	for 2-1/4" Door
	707F74	for 1-3/8" Door (M34 Option)
	707F75	for 1-3/4" - 2" Door (M34 Option)
	707F76	for 2-1/4" Door (M34 Option)
7	383F82	Outside - Blank
8	488F07	Outside - for Cylinders Only
9	488F04	Outside - for Grip Only
10	488F05	Outside - for Cylinder and Grip
11	544F94	Outside - for Grip & Emergency Key
12		Outside - for Cylinder, Grip & Indicator
	433F48	for 1-3/8" Door
	433F49	for 1-3/4" Door
	484F90	for 2-1/4" Door

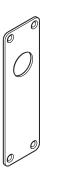
The warranty on Corbin Russwin products becomes void if the product is modified in any way, regardless of whether the modifications causes or contributes to any alleged defect. If a Corbin Russwin product is modified it may no longer meet industry certification and quality control standards applicable to the original product and is no longer a genuine Corbin Russwin product.



ML2000 Parts Manual



1 Inside Blank



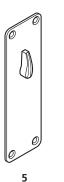
2 Inside or Outside For Cylinder Only



3 Inside or Outside For Grip Only



4 Inside or Outside For Cylinder & Grip

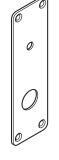




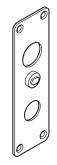
5 Inside For Thumbturn Lever Only

7-1/2" x 2-1/4" Wrought (Specify Finish)

6 Inside For Thumbturn Lever & Grip



7 Outside For Grip & Emergency Key



8 Outside For Cylinder, Grip & Indicator

7-1/2" x 2-1/4" Wrought (Specify Finish)

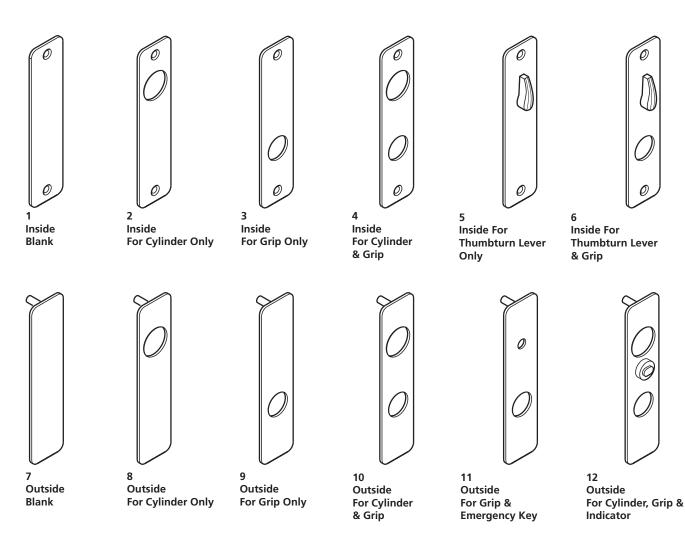
Item	Part No.	Description	Item	Part No.	Description
1	544F93	Inside or Outside - Blank	6		Inside - for Thumbturn Lever & Grip
2	544F80	Inside or Outside - for Cylinder Only	_	544F88	for 1-3/8" Door
3	544F76	Inside or Outside - for Grip Only	_	544F85	for 1-3/4" Door
4	544F77	Inside or Outside - for Cylinder and Grip	-	544F87	for 2-1/4" Door
5		Inside - for Thumbturn Lever Only	-	707F84	for 1-3/8" Door (M34 Option)
	544F92	for 1-3/8" Door		707F85	for 1-3/4" - 2" Door (M34 Option)
	544F89	for 1-3/4" Door		707F86	for 2-1/4" Door (M34 Option)
	544F91	for 2-1/4" Door	7	544F79	Outside - for Grip & Emergency Key
	707F89	for 1-3/8" Door (M34 Option)	8		Outside - for Cylinder, Grip & Indicator
	707F90	for 1-3/4" - 2" Door (M34 Option)		544F82	for 1-3/8" Door
	707F91	for 2-1/4" Door (M34 Option)		544F83	for 1-3/4" Door
			_	544F84	for 2-1/4" Door

The warranty on Corbin Russwin products becomes void if the product is modified in any way, regardless of whether the modifications causes or contributes to any alleged defect. If a Corbin Russwin product is modified it may no longer meet industry certification and quality control standards applicable to the original product and is no longer a genuine Corbin Russwin product.



P Escutcheon

ML2000 Parts Manual



7" x 1-5/8" Wrought (Specify Finish)

Item	Part No.	Description		
1	544F46	Inside - Blank		
2	544F43	Inside - for Cylinder Only		
3	544F39	Inside - for Grip Only		
4	544F40	Inside - for Cylinder and Grip		
5		Inside - for Thumbturn Lever Only		
	544F14	for 1-3/8" Door		
	544F45	for 1-3/4" Door		
	544F44	for 2-1/4" Door		
	709F05	for 1-3/8" Door (M34 Option)		
	709F06	for 1-3/4" - 2" Door (M34 Option)		
	709F07	for 2-1/4" Door (M34 Option)		
		·		

7" x 1-5/8" Wrought (Specify Finish)

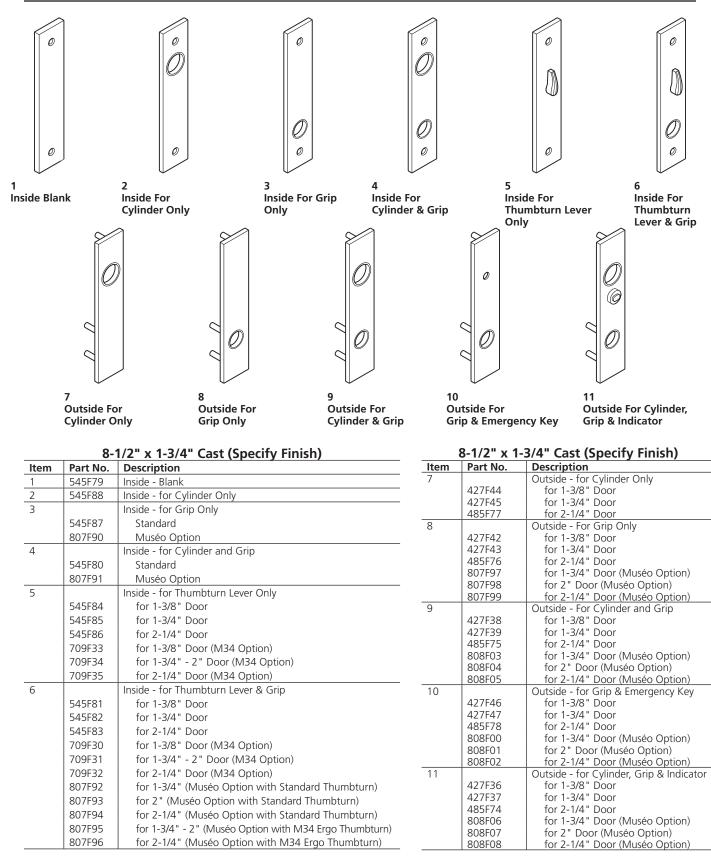
Item	Part No.	Description
6		Inside - for Thumbturn Lever & Grip
	544F13	for 1-3/8" Door
	544F42	for 1-3/4" Door
	544F41	for 2-1/4" Door
	709F00	for 1-3/8" Door (M34 Option)
	709F01	for 1-3/4" - 2" Door (M34 Option)
	709F02	for 2-1/4" Door (M34 Option)
7	384F11	Outside - Blank
8	488F03	Outside - for Cylinder Only
9	488F00	Outside - for Grip Only
10	488F01	Outside - for Cylinder & Grip
11	544F38	Outside - for Grip & Emergency Key
12		Outside - for Cylinder, Grip & Indicator
	430F47	for 1-3/8" Door
	435F00	for 1-3/4" Door
	484F76	for 2-1/4" Door

The warranty on Corbin Russwin products becomes void if the product is modified in any way, regardless of whether the modifications causes or contributes to any alleged defect. If a Corbin Russwin product is modified it may no longer meet industry certification and quality control standards applicable to the original product and is no longer a genuine Corbin Russwin product.



R Escutcheon

ML2000 Parts Manual

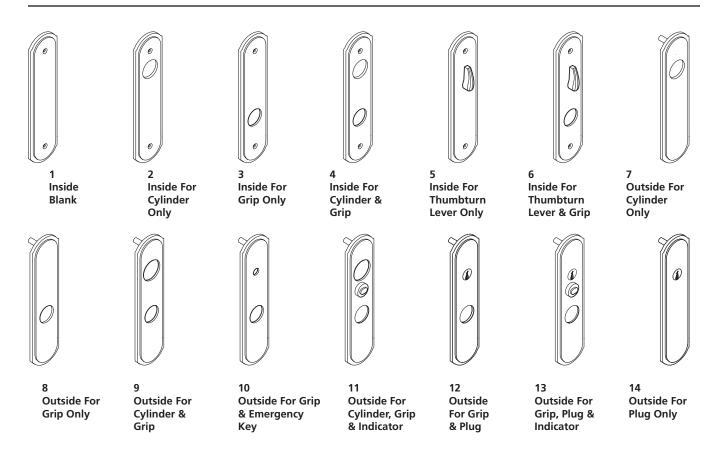


The warranty on Corbin Russwin products becomes void if the product is modified in any way, regardless of whether the modifications causes or contributes to any alleged defect. If a Corbin Russwin product is modified it may no longer meet industry certification and quality control standards applicable to the original product and is no longer a genuine Corbin Russwin product.



L Escutcheon

ML2000 Parts Manual



9-3/16" x 2-3/16" Cast (Specify Finish)

9-3/16" x 2-3/16" Cast (Specify Finish)

	in to case (specify finish)		5 57	To X 2-5/TO Cast (Specify Hillsh)
Part No.	Description	Item	Part No.	Description
692F86	Inside - Blank	6		Inside - for Thumbturn Lever & Grip
694F32	Inside - for Cylinder Only	-	694F38	for 1-3/8" Door
	Inside - for Grip Only	-	694F39	for 1-3/4" Door
694F31	Standard		694F40	for 2" Door
807F50	Muséo Option		694F41	for 2-1/4" Door
	Inside - for Cylinder and Grip	-	709F10	for 1-3/8" Door (M34 Option)
694F33	Standard		709F11	for 1-3/4" Door (M34 Option)
807F51	Muséo Option		709F12	for 2-1/4" Door (M34 Option)
	Inside - for Thumbturn Lever Only	-	807F52	for 1-3/4" (Muséo Option with Standard Thumbturn)
694F34	for 1-3/8" Door		807F53	for 2" (Muséo Option with Standard Thumbturn)
694F35	for 1-3/4" Door		807F54	for 2-1/4" (Muséo Option with Standard Thumbturn)
694F36	for 2" Door		807F55	for 1-3/4" - 2" (Muséo Option with M34 Ergo Thumbturn)
694F37	for 2-1/4" Door		807F56	for 2-1/4" (Muséo Option with M34 Ergo Thumbturn)
709F13	for 1-3/8" Door (M34 Option)	7		Outside - for Cylinder Only
709F14	for 1-3/4" Door (M34 Option)		694F51	for 1-3/8" Door
709F15	for 2-1/4" Door (M34 Option)		694F52	for 1-3/4" Door
		-	694F53	for 2" Door
			694F54	for 2-1/4" Door
	Part No. 692F86 694F32 694F31 807F50 694F33 807F51 694F34 694F35 694F36 694F37 709F13 709F14	Part No.Description692F86Inside - Blank694F32Inside - for Cylinder Only694F31Inside - for Grip Only694F31Standard807F50Muséo Option694F33Standard807F51Muséo Option694F33Standard807F51Muséo Option694F34for 1-3/8" Door694F35for 2" Door694F36for 2.1/4" Door694F37for 1-3/8" Door (M34 Option)709F14for 1-3/4" Door (M34 Option)	692F86Inside - Blank6694F32Inside - for Cylinder OnlyInside - for Grip Only694F31Standard807F50Muséo Option807F50Inside - for Cylinder and Grip694F33Standard807F51Muséo Option807F51Muséo Option94F34for 1-3/8" Door694F35for 1-3/4" Door694F36for 2 " Door694F37for 1-3/8" Door (M34 Option)709F14for 1-3/4" Door (M34 Option)	Part No. Description Item Part No. 692F86 Inside - Blank 6 694F32 694F32 Inside - for Cylinder Only 694F38 694F31 Standard 694F39 694F31 Standard 694F40 807F50 Muséo Option 694F41 1nside - for Cylinder and Grip 709F10 694F33 Standard 709F10 694F34 for 1-g/8" Door 807F52 694F35 for 1-3/8" Door 807F53 694F37 for 2" Door 807F55 694F37 for 1-3/8" Door (M34 Option) 7 709F13 for 1-3/8" Door (M34 Option) 7 709F14 for 1-3/4" Door (M34 Option) 7 709F15 for 2-1/4" Door (M34 Option) 7 709F14 for 2-1/4" Door (M34 Option) 694F52 694F53 for 2-1/4" Door (M34 Option) 694F52

The warranty on Corbin Russwin products becomes void if the product is modified in any way, regardless of whether the modifications causes or contributes to any alleged defect. If a Corbin Russwin product is modified it may no longer meet industry certification and quality control standards applicable to the original product and is no longer a genuine Corbin Russwin product.



9-3/16" x 2-3/16" Cast (Specify Finish)

ltem	Part No.	Description	Item	Part No.	Description
8		Outside - for Grip Only	11		Outside - for Cylinder, Grip & Indicator
	694F43	for 1-3/8" Door		694F59	for 1-3/8" Door
	694F44	for 1-3/4" Door		694F60	for 1-3/4" Door
	694F45	for 2" Door		694F61	for 2 " Door
	694F46	for 2-1/4" Door		694F62	for 2-1/4" Door
	807F57	for 1-3/4" Door (Muséo Option)		807F66	for 1-3/4" Door (Muséo Option)
	807F58	for 2 " Door (Muséo Option)		807F67	for 2" Door (Muséo Option)
	807F59	for 2-1/4" Door (Muséo Option)		807F68	for 2-1/4" Door (Muséo Option)
9		Outside - for Cylinder & Grip	12		Outside - for Grip & Plug
	694F55	for 1-3/8" Door	12	694F67	for 1-3/8" Door
	694F56	for 1-3/4" Door		694F68	for 1-3/4" Door
	694F57	for 2" Door			
	694F58	for 2-1/4" Door		694F69	for 2" Door
	807F63	for 1-3/4" Door (Muséo Option)		694F70	for 2-1/4" Door
	807F64	for 2 " Door (Muséo Option)	13		Outside - for Grip, Plug & Indicator
	807F65	for 2-1/4" Door (Muséo Option)		694F71	for 1-3/8" Door
10		Outside - for Grip & Emergency Key		694F72	for 1-3/4" Door
	694F47	for 1-3/8" Door		694F73	for 2" Door
	694F48	for 1-3/4" Door		694F74	for 2-1/4" Door
	694F49	for 2" Door	14		Outside - for Plug Only
	694F50	for 2-1/4" Door		694F63	for 1-3/8" Door
	807F60	for 1-3/4" Door (Muséo Option)		694F64	for 1-3/4" Door
	807F61	for 2" Door (Muséo Option)		694F65	for 2 " Door
	807F62	for 2-1/4" Door (Muséo Option)		694F66	for 2-1/4" Door

9-3/16" x 2-3/16" Cast (Specify Finish)

The warranty on Corbin Russwin products becomes void if the product is modified in any way, regardless of whether the modifications causes or contributes to any alleged defect. If a Corbin Russwin product is modified it may no longer meet industry certification and quality control standards applicable to the original product and is no longer a genuine Corbin Russwin product.



V Escutcheon

ML2000 Parts Manual





2

9

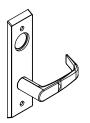
1 Inside Blank



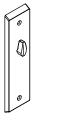
Inside For Cylinder Only



Inside For Grip Only



4 Inside For Cylinder & Grip



5 Inside For Thumbturn Lever Only




6 **Inside For** Thumbturn Lever & Grip



7 Inside For Cylinder, Grip & Indicator





8 Outside Blank

Outside For Cylinder Only

8-1/2" x 2-1/8" Cast (Specify Finish)

10

Outside For Grip Only



11 **Outside For** Cylinder & Grip

12

Grip &

Outside For

Emergency Key



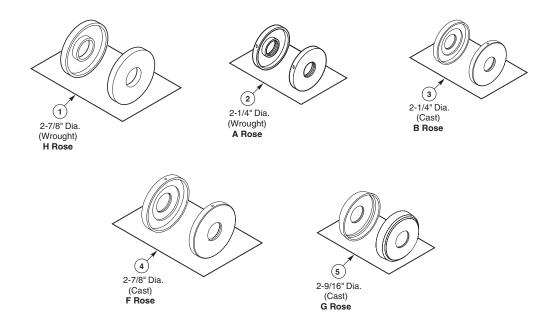
13 Outside For Cylinder, Grip & Indicator

8-1/2" x 2-1/8" Cast (Specify Finish)

ltem	Part No.	Description	Item	Part No.	Description
1	700F40	Inside - Blank			Inside - for Cylinder, Grip & Indicator
		Inside - for Cylinder Only	7	702F11	Newport Lever
2	702F06	Standard		707F12	Citation Lever
	702F17	7P & C6	8	700F80	Outside - Blank
		Inside - for Grip Only			Outside - for Cylinder Only
3	702F00	Newport Lever	9	702F24	Standard
	702F01	Citation Lever		702F31	7P & C6
		Inside - for Cylinder and Grip			Outside - for Grip Only
	702F03	Newport Lever	10	702F18	Newport Lever
4	702F04	Citation Lever		702F19	Citation Lever
	702F14	Newport Lever (7P & C6)			Outside - for Cylinder & Grip
	702F15	Citation Lever (7P & C6)		702F21	Newport Lever
		Inside - for Thumbturn Lever Only	11	702F22	Citation Lever
5	702F10	Standard		702F28	Newport Lever (7P & C6)
	707F71	M34 Option		702F29	Citation Lever (7P & C6)
		Inside - for Thumbturn Lever and Grip			Outside - for Grip & Emergency Key
	702F07	Newport Lever	12	702F59	Newport Lever
6	702F08	Citation Lever		702F60	Citation Lever
	707F69	Newport Lever (M34 Option)			Outside - for Cylinder, Grip & Indicator
	707F70	Citation Lever (M34 Option)	13	702F25	Newport Lever
				702F26	Citation Lever

The warranty on Corbin Russwin products becomes void if the product is modified in any way, regardless of whether the modifications causes or contributes to any alleged defect. If a Corbin Russwin product is modified it may no longer meet industry certification and quality control standards applicable to the original product and is no longer a genuine Corbin Russwin product.



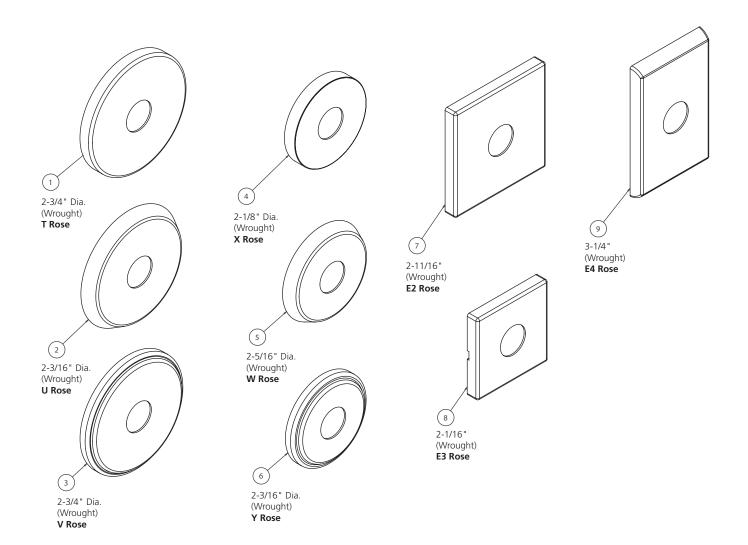


(Specify Finish)

Item	Part No.	Description
1	852F39	Wrought Rose Packet, containing: (Qty. 2) 2-7/8" Dia. Roses (H Roses)
2	487F08	Wrought Rose Packet, containing: (Qty. 2) 2-1/4" Dia. Roses (A Roses)
3	447F25	Cast Rose Packet, containing: (Qty. 2) 2-1/4" Dia. Roses (B Roses)
4	447F24	Cast Rose Packet, containing: (Qty. 2) 2-7/8" Dia. Roses (F Roses)
5	694F80	Cast Rose Packet, containing: (Qty. 2) 2-9/16" Dia. Vineyard Collection Roses (G Roses)

The warranty on Corbin Russwin products becomes void if the product is modified in any way, regardless of whether the modifications causes or contributes to any alleged defect. If a Corbin Russwin product is modified it may no longer meet industry certification and quality control standards applicable to the original product and is no longer a genuine Corbin Russwin product.





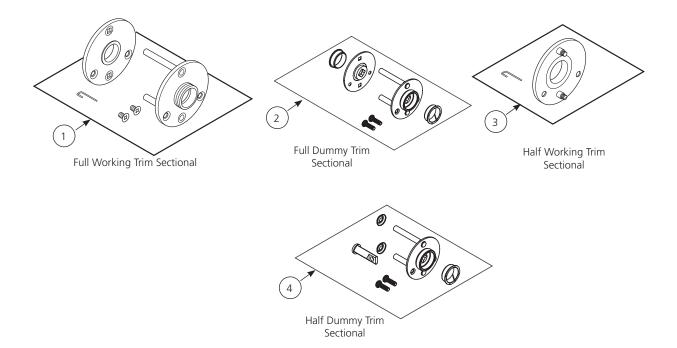
(Specify Finish)				
Item	Part No.	Description		
1	808F70	Wrought Rose Packet, containing: (Qty. 1) 2-3/4" Dia. Muséo Rose (T Rose)		
2	808F72	Wrought Rose Packet, containing: (Qty. 1) 2-3/16" Dia. Muséo Rose (U Rose)		
3	808F74	Wrought Rose Packet, containing: (Qty. 1) 2-3/4" Dia. Muséo Rose (V Rose)		
4	808F76	Wrought Rose Packet, containing: (Qty. 1) 2-1/8" Dia. Muséo Rose (X Rose)		
5	808F77	Wrought Rose Packet, containing: (Qty. 1) 2-5/16" Dia. Muséo Rose (W Rose)		

...

(Specify Finish)			
Item Part No. Description			
808F78	Wrought Rose Packet, containing: (Qty. 1) 2-3/16" Dia. Muséo Rose (Y Rose)		
811F14	Wrought Rose Packet, containing: (Qty. 1) 2-11/16" Dia. Muséo Rose (E2 Rose)		
811F13	Wrought Rose Packet, containing: (Qty. 1) 2-1/16" Dia. Muséo Rose (E3 Rose)		
819F82	Wrought Rose Packet, containing: (Qty. 1) 3-1/4" Dia. Muséo Rose (E4 Rose)		
	808F78 811F14 811F13		

The warranty on Corbin Russwin products becomes void if the product is modified in any way, regardless of whether the modifications causes or contributes to any alleged defect. If a Corbin Russwin product is modified it may no longer meet industry certification and quality control standards applicable to the original product and is no longer a genuine Corbin Russwin product.



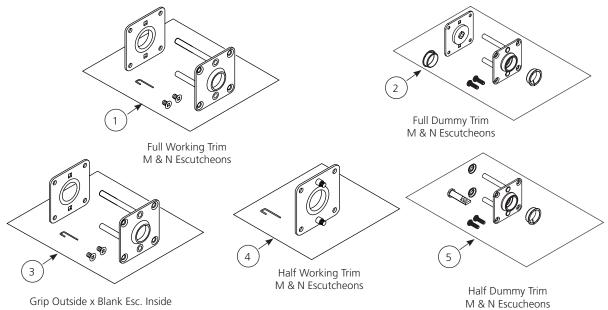


NOTE: Each adapter packet comes with appropriate size adapter plates & screws for door thickness as ordered.

Item	Part No.	Description	Item	Part No.	Description
1		Adapter Packet - Full Working Trim, containing:	3		Adapter Packet - Half Working Sectional Trim, containing:
		1 - Inside Adapter Plate			1 - Adapter Plate
		1 - Outside Adapter Plate			2 - #8-32 Phillips Flat Hd Undercut
		2 - #8-32 Phillips Flat Hd Undercut Machine Screws			Machine Screws 1 - Knob Release Tool
		1 - Knob Release Tool		437F40	for 1-3/8" Door
	466F40	for 1-3/8" Door		437F41	for 1-3/4" Door
	466F41	for 1-3/4" Door		437F42	for 2-1/4" Door
	466F42	for 2-1/4" Door	4		Adapter Plate Packet - Half Dummy Trim,
2		Adapter Plate Packet - Full Dummy Trim, containing:	·		containing: 1 - Adapter plate
		1 - Inside Adapter Plate			1 - Bushings
		1 - Outside Adapter plate			2 - #8-32 Philips Head Screws
		2 - Bushings			2 - Finish Washers
					1 - Half Dummy Spindle
		2 - #8-32 Philips Head Screws		854F22	for 1-3/8" Door
	854F10	for 1-3/8" Door		854F23	for 1-3/4" Door
	854F11	for 1-3/4" Door		854F25	for 2-1/4" Door
	854F13	for 2-1/4" Door			1

The warranty on Corbin Russwin products becomes void if the product is modified in any way, regardless of whether the modifications causes or contributes to any alleged defect. If a Corbin Russwin product is modified it may no longer meet industry certification and quality control standards applicable to the original product and is no longer a genuine Corbin Russwin product.





M & N Escutcheons

Part No.	Description	Item	Part No.	Description
	Adapter Packet - Full Working Trim,	4		Adapter Packet - Half Working Trim, containing
	5			1 - Adapter Plate
				2 - #8-32 Phillips Flat Hd Machine Screws
	1			
				1 - Knob Release Tool
166550			428F32	for 1-3/8" Door
			428F33	for 1-3/4" Door
			128531	for 2-1/4" Door
	Adapter Plate Packet - Full Dummy Trim,		420134	
	containing:	5		Adapter Plate Packet - Half Dummy Trim, containing:
	1 - Inside Adapter Plate			
	1 - Outside Adapter plate			1 - Adapter plates
	, , , , , , , , , , , , , , , , , , , ,			1 - Dummy Adapter Sleves
	5			1 - Bushings
054514				2 - #8-32 Philips Head Screws
				2 - Finish Washers
0.04110		_		1 - Half Dummy Spindle
	Escutcheon Inside, containing:		854F26	for 1-3/8" Door
	1 - Inside Adapter Plate		854F27	for 1-3/4" Door
	1- Outside Adapter Plate		054520	for 2-1/4" Door
			054729	101 2-174 0001
	Part No. 466F50 466F51 466F52 854F14 854F15 854F16 466F45 466F45 466F45	Adapter Packet - Full Working Trim, containing:1 - Inside Adapter Plate2 - #8-32 Phillips Flat Hd Screw1 - Knob Release Tool466F50for 1-3/8" Door466F51for 2-1/4" Door466F52for 2-1/4" DoorAdapter Plate Packet - Full Dummy Trim, containing:1 - Inside Adapter Plate2 - Dummy Adapter Plate2 - Dummy Adapter Sleves2 - #8-32 Philips Head Screws854F14for 1-3/4" Door854F15for 1-3/4" Door854F16for 2-1/4" Door854F17for 1-3/8" Door854F18for 1-3/8" Door854F16for 2-1/4" Door854F16for 2-1/4" Door854F16for 2-1/4" Door854F16for 1-3/8" Door854F16for 1-3/8" Door854F16for 2-1/4" Door854F16for 2-1/4" Door854F16for 2-1/4" Door854F16for 1-3/8" Door854F16for 1-3/8" Door1 - Inside Adapter Plate1 - Outside Adapter Plate2 - #8-32 Phillips Flat Hd Undercut Machine Screws1 - Knob Release Tool466F45for 1-3/8" Door466F46for 1-3/4" Door	Adapter Packet - Full Working Trim, containing:41 - Inside Adapter Plate1 - Outside Adapter Plate2 - #8-32 Phillips Flat Hd Screw1 - Knob Release Tool466F50for 1-3/8" Door466F51for 1-3/4" Door466F52for 2-1/4" DoorAdapter Plate Packet - Full Dummy Trim, containing:51 - Inside Adapter Plate2 - Dummy Adapter Plate2 - Dummy Adapter Sleves2 - #8-32 Philips Head Screws854F14for 1-3/8" Door854F15for 1-3/4" Door854F16for 2-1/4" Door854F16for 2-1/4" DoorAdapter Packet - Grip Outside x Blank Escutcheon Inside, containing:1 - Inside Adapter Plate2 - #8-32 Philips Flat Hd Undercut Machine Screws1 - Inside Adapter Plate1 - Outside Adapter Plate3466F45606F457 - 13/8" Door466F457 - 13/8" Door466F45466F457 - 13/8" Door	AdarterioDescriptionAdapter Packet - Full Working Trim, containing:41 - Inside Adapter Plate 2 - #8-32 Phillips Flat Hd Screw 1 - Knob Release Tool428F32466F50for 1-3/8" Door 428F32428F33466F52for 1-3/4" Door 428F32428F33466F52for 2-1/4" Door 4dapter Plate Packet - Full Dummy Trim, containing: 1 - Inside Adapter Plate 2 - Dummy Adapter Sleves

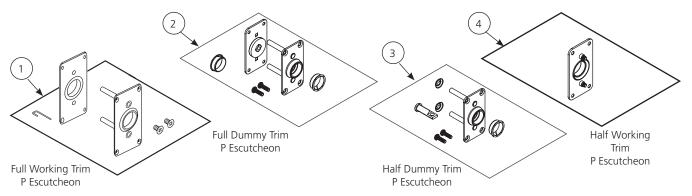
NOTE: Each adapter packet comes with appropriate size adapter plates & screws for door thickness as ordered.

The warranty on Corbin Russwin products becomes void if the product is modified in any way, regardless of whether the modifications causes or contributes to any alleged defect. If a Corbin Russwin product is modified it may no longer meet industry certification and quality control standards applicable to the original product and is no longer a genuine Corbin Russwin product.



Adapter Packets - P Escutcheon

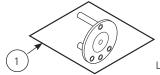
ML2000 Parts Manual



NOTE: Each adapter packet comes with appropriate size adapter plates & screws for door thickness as ordered.

Item	Part No.	Description	Item	Part No.	Description
1		Adapter Packet - Full Working Trim,	3		Adapter Plate Packet - Half Dummy Trim,
I		containing:	3		containing:
		1 - Inside Adapter Plate			1 - Adapter plates
		1 - Outside Adapter Plate			1 - Bushings
		2 - #8-32 Phillips Flat Hd			2 - #8-32 Philips Head Screws
		Undercut Machine Screws			2 - Finish Washers
		1 - Knob Release Tool			1 - Half Dummy Spindle
	466F73	for 1-3/8" Door		854F30	for 1-3/8" door
	466F74	for 1-3/4" Door		854F31	for 1-3/4" door
	466F75	for 2-1/4" Door		854F33	for 2-1/4" door
2		Adapter Plate Packet - Full Dummy Trim,	4		Adapter Packet - Half Working Trim,
		containing:			containing:
		1 - Inside Adapter Plate			1 - Adapter Plate
		1 - Outside Adapter plate			2 - #8-32 Phillips Flat Hd Undercut
		2 - Bushings			Machine Screws
		2 - #8-32 Philips Head Screws		439F25	for 1-3/8" Door
	854F18	for 1-3/8" door		439F26	for 1-3/4" Door
	854F19	for 1-3/4" door		439F27	for 2-1/4" Door
	854F21	for 2-1/4" door			·

Adapter Packets - All Escutcheons -Half Working Trim

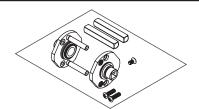


Lever Half Working Trim (Inside Adapter Only)

Item	Part No.	Description
1	488F27	Adapter Packet - Lever Half Working Trim, containing: 1 - Inside Adapter Plate

NOTE: Retainer 427F07-8 required for installation.

Muséo adapter plates

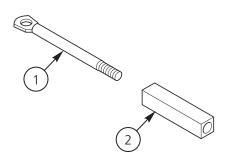


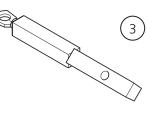
Item	Part No.	Description		
1		Muséo Adapter Plate Packet, containing		
		1 - Inside Adapter Plate		
		1 - Outside Adapter Plate		
		1 - Set Screw		
		2 - #8-32 Philips Head Screws		
		2 - Spindles		
	853F46	for 1-3/8" Doors		
	853F47	for 1-3/4" Doors		

The warranty on Corbin Russwin products becomes void if the product is modified in any way, regardless of whether the modifications causes or contributes to any alleged defect. If a Corbin Russwin product is modified it may no longer meet industry certification and quality control standards applicable to the original product and is no longer a genuine Corbin Russwin product.



ML2000 Parts Manual



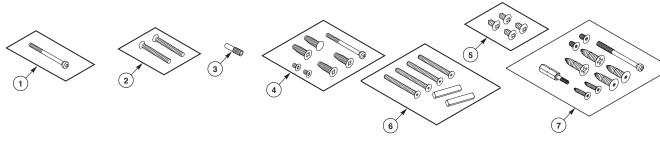




Item	Part No.	Description	Item	Part No.	Description
1		Adjusting Bolt for I/S Lever Trim for:	3		Spindle Assembly for:
	483F34-8	1-3/8" Door		499F82-8	1-3/8" Door
	483F35-8	1-3/4" Door		499F83-8	1-3/4" Door
	483F36-8	2-1/4" Door		499F84-8	2-1/4" Door
2		Inside Spindle for I/S Lever Trim for:		807F23-8	1-3/8" (M30)
	483F31-8	1-3/8" Door		808F84-8	1-3/4" (M30)
	680F35-8	1-3/4" Door		808F87-8	2-1/4" (M30)
	483F33-8	2-1/4" Door	4	700F38-8	Vandal Resistant Spindles

The warranty on Corbin Russwin products becomes void if the product is modified in any way, regardless of whether the modifications causes or contributes to any alleged defect. If a Corbin Russwin product is modified it may no longer meet industry certification and quality control standards applicable to the original product and is no longer a genuine Corbin Russwin product.





(Specify Finish)

(Specify Finish)

	1	(00000)			(Speeny minish)
ltem	Part No.	Description	Item	Part No.	Description
1		Cylinder Set Screw Packet for			Screw & Spindle Packet for VR Trim
	488F08	Standard	6		Containing:
	488F10	MR Option	-		4 - #10 - 24 x 2" FHUM Torx [®] Pin Screws
2		Throughbolt Packet for M & P			
-		Escutcheons, containing:			2 - Spindles
		2 - #8-32 Phillips Oval Hd Machine Screws		700F65	for 1-3/4" Door
	433F76	for 1-3/8" Door		700F66	for 2" Door
	433F77	for 1-3/4" Door		700F67	for 2-1/4" Door
	433F78	for 2-1/4" Door			
		Throughbolt Packet for R & L	7	616F12	Mortise Lock Mounting Packet, Torx [®] (M04) containing:
		Escutcheons, containing:			lorx* (1004) containing.
		2 - #10-24 Phillips Oval Hd Machine Screws		402F91	1- Cylinder Set Screw
	439F33	for 1-3/8" Door		383F34	2 - #12 Phillips FHU Combination Screws
	439F34	for 1-3/4" Door			2 - #12 x 1" FHU Torx® Pin
	439F35	for 2-1/4" Door	-	614F90	Combination Screw
3	483F30	Dowel Screw for Inside Lever Mortise Lock Mounting Packet, (Std.)	-	614F95	2 - #8-32 x 1/4" Torxy Pin FHMU Screw
4	429F41	containing:			
		1 - Cylinder Set Screw		688F07	2 - #6 x Torx [®] Pin Flat Head Screw
		4 - #12 Phillips Flat Head		616F07	1 - Torx [®] Pin Driver Bit
		Undercut Combination Screws		465F57	Mortise Lock Mounting Packet, HS & VR,
		2 - #8 x 1/4" Phillips Flat Head Undercut Machine Screws		405157	containing:
		Screw Packet for N Surface Mounted	-	402F91	1 - Cylinder Set Screw
5	429F31	Escutcheons, containing:		383F34	2 - #12 Phillips FHU Combination Screws
		4 - #6 x 1/2" Phillips Oval Head Type A			2 - #12 x 1" FHU Torx [®] Pin
		Tapping Screws	-	614F90	Combination Screw
		Screw Pack for VN Escutcheon used with V Series Indicators containing:		614F95	2 - #8-32 x 1/4" Torx® Pin FHMU Screw
		2 - #8-32 Phillips Oval Head Machine Screws		688F07	2 - #6 x Torx [®] Pin Flat Head Screw
Not	858F50M	for 1-3/8" Door		616F07	1 - Torx [®] Pin Driver Bit
Shown	858F517	for 1-3/4" Door		010F07	
	858F52M	for 2" Door		488F09	Mortise Lock Mounting Packet, MR,
	858F53M	for 2-1/4" Door			containing:
	858F55M	over 2-1/4" Door	_	488F10	1 - Cylinder Set Screw
		Screw Pack for V Series Indicators for Sectional Trim		383F34	2 - #12 Phillips FHU Combination Screws
		containing: 1 - #8-32 x 5/8" Phillips Oval Head Machine Screw		221F51	2 - #8-32 x 1/4" Phillips Flat Head
Not		1 - #8-32 x 3/8" Phillips Oval Head Machine Screw		221551	Undercut Machine Screws
Shown		1 - #8-32 x 5/8 " Torx [®] Pin Oval Head Machine Screw			
		1 - #8-32 x 3/8 " Torx [®] Pin Oval Head Machine Screw			
		4 - #6 x 3/8" Phillips Pan Head Sheet Metal Screws			
	858F497	for all doors			
	0001497		_		

The warranty on Corbin Russwin products becomes void if the product is modified in any way, regardless of whether the modifications causes or contributes to any alleged defect. If a Corbin Russwin product is modified it may no longer meet industry certification and quality control standards applicable to the original product and is no longer a genuine Corbin Russwin product.



Item	Part No.	Description	Item	Part No.	Description
1	Specify Finish	Thumbturn Lever Packet, containing:	2	Specify Finish	
		1 - Thumbturn Lever			Key Plate Packet, containing:
		2 - #6 x 1/2" Phillips Oval Head, Type		438F90	1 - Key Plate
		A Screws			2 - #6 x 1/2" Oval Truss Hd. Screws
	519F09	for 1-3/8" Door	3	300F68-8	Thimble/Rose Wrench
	519F10	for 1-3/4" Door	4	264F69-8	Hex Wrench
	519F11	for 2-1/4" Door		264F29-8	5/64" Hex Wrench
	519F12	for up to 3" Door		264F69-8	1/8" Hex Wrench
	581F96	for up to 4" Door		288F71-8	1/16" Hex Wrench
		Thumbturn Lever MT1: (round plate)		288F72-8	3/16" Hex Wrench
	723F70	for 1-3/8" Door		309F81-8	7/64" Hex Wrench
	723F76	for 1-3/4" Door		330F10-8	3/32" Hex Wrench
	723F88	for 2-1/4" Door		385F33-8	5/32" Hex Wrench
	723F82	for up to 4" Door	5	605F42-8	Emergency Key for Privacy Function
		Thumbturn Lever MT1: (square plate)	6	698F229	Nylon Bushing for all Adapters & Cast
	723F71	for 1-3/8" Door			Escutcheons
	723F77	for 1-3/4" Door	7	700F36-7	Lever Spindle Spring for VR Trim
	723F89	for 2-1/4" Door		805F01-7	Lever Spindle Spring for Muséo
	723F83	for up to 4" Door	8		Sectional Trim Hotel Occupancy Indicato Packet, containing
		Thumbturn Lever MT2: (round plate)			1 - Indicator Assembly
	723F72	for 1-3/8" Door			1 - Indicator Assembly
	723F78	for 1-3/4" Door			1 - #6 x 1/2" Phillips Oval Head
	723F90	for 2-1/4" Door			Tapping Screw
	723F84	for up to 4" Door		429F08	for 1-3/8" Door
		Thumbturn Lever MT2: (square plate)		416F84	for 1-3/4" Door
	723F73	for 1-3/8" Door		484F74	for 2-1/4" Door
	723F79	for 1-3/4" Door	9		Ergonomic Turn-piece:
	723F91	for 2-1/4" Door	-	707F57	1-3/8" Door
	723F85	for up to 4" Door		707F58	1-3/4" – 2" Door
		Thumbturn Lever MT3: (round plate)		707F59	2-1/4" Door
	723F74	for 1-3/8" Door		707F60	3" Door
	723F80	for 1-3/4" Door		707F70	4" Door
	723F92	for 2-1/4" Door	10	700F37-8	Washer for VR Trim
	723F86	for up to 4" Door	11	700F16-8	Retaining Ring for VR Trim
		Thumbturn Lever MT3: (square plate)		7.00110-0	
	723F75	for 1-3/8" Door			
	723F81	for 1-3/4" Door			
	723F93	for 2-1/4" Door			
	723F87	for up to 4" Door			
	12310/				

1. Thumbturn Lever MT1 Round

MT2 Square

MT3 Round

2. Key Plate Packet

3. Thimble/Rose Wrench

4. Hex Wrench





5. Emergency Key





















8. Sectional Occupancy Indicator Pkt.











9. Ergonomic Turn-Piece







The warranty on Corbin Russwin products becomes void if the product is modified in any way, regardless of whether the modifications causes or contributes to any alleged defect. If a Corbin Russwin product is modified it may no longer meet industry certification and quality control standards applicable to the original product and is no longer a genuine Corbin Russwin product.



Item	Part No.	Description
1	855F638	Indicator Escutcheon Backing Plate (used with VN Escutcheon only)
2	856F049	Indicator Window
3	858F241	Indicator Display Assembly - Green Unlocked / Red Locked
	858F251	Indicator Display Assembly - Green Vacant / Red Occupied
	858F261	Indicator Display Assembly - Green Unlocked Icon / Red Locked Icon
	858F271	Indicator Display Assembly - White Unlocked / Red Locked
	858F281	Indicator Display Assembly - White Vacant / Red Occupied
	858F291	Indicator Display Assembly - White Unlocked Icon / Red Locked Icon
4	855F619	Indicator Spindle Cam - Thumb Turn
5	855F707*	Indicator Spindle Cam - Cylinder / No Input / Blank
6	855F747*	Indicator Spindle Cam - Coin Turn
7	855F649	Indicator Retaining Pad (used with Sectional Indicator Only)
8	855F658	Sectional Indicator Mounting Plate (used with Sectional Indicator Only)

* These parts are for 1-3/4" standard thickness doors. For other thicknesses, please contact factory.

1. Indicator Escutcheon Backing Plate 2. Indicator Window

3. Indicator Display Assembly

4. Indicator Spindle Cam -Thumb Turn



5. Indicator Spindle Cam -Cylinder / No Input / Blank





6. Indicator Spindle Cam - Coin 7. In Turn

7. Indicator Retaining Pad

8. Sectional Indicator Mounting Plate









The warranty on Corbin Russwin products becomes void if the product is modified in any way, regardless of whether the modifications causes or contributes to any alleged defect. If a Corbin Russwin product is modified it may no longer meet industry certification and quality control standards applicable to the original product and is no longer a genuine Corbin Russwin product.



Cylinders

Conventional (standard for ML2000) Security (optional) Pyramid (optional) IC 2 nickel silver keys Finishes: See Key Systems and Pyramid catalogs.

Pyramid (Fixed Core)





Conventional

Interchangeable Core (I.C.)

Pyramid Shown

Mo	ortise Cylinder Type	Hotel Function	55, 69* & (Inside) Func- tion	All Other Keyed Functions
VR	Access 3® Patented	1501-114-A01	1500-114-A02	1500-114-A01
VR	Access 3® Security	1601-114-A01	1600-114-A02	1600-114-A01
VR	Access 3® High Security	1701-114-A01	1700-114-A02	1700-114-A01
VR	Access 3 [®] Patented IC	N/A	1580-114-A02	1580-114-A01
VR	Access 3® Security IC	N/A	1680-114-A02	1680-114-A01
VR	Access 3® High Security IC	N/A	1788-114-A02	1788-114-A01
VR	Pyramid HS	N/A	1020-114-A02	1020-114-A01
VR	Pyramid HS IC	N/A	1030-114-A02	1030-114-A01
VR	Pyramid Security	N/A	1027-114-A02	1027-114-A01
VR	Pyramid Security IC	N/A	1037-114-A02	1037-114-A01
VR	Conventional 6-pin	1001-114-A01	1000-118-A02	1000-118-A01
VR	Conventional 7-pin	N/A	1000-114-A02-7	1000-114-A01-7
VR	6-pin IC	1081-138-A01	1080-114-A02	1080-114-A01
VR	7-pin IC	N/A	1080-112-A02-7	1080-112-A01-7
VR	Security IC	1091-138-A01	1090-114-A02	1090-114-A01
VR	Security	1011-114-A01	1010-118-A02	1010-118-A01
	Flex Head 6-pin	1101-118-A01	1100-100-A02	1100-100-A01
	Flex head 7-pin	N/A	1100-118-A02-7	1100-118-A01-7
	Master ring	N/A	1060-118-A02-7	1060-118-A65**
	Master ring flex head	N/A	1160-100-A62	1060-100-A65**
	Plug only to show 6-pin (concealed shell)	1201-114-A01	1200-118-A02	1200-118-A01
	Plug only to show 7-pin (concealed shell)	N/A	1200-114-A02-7	1200-114-A01-7

To order cylinder separately, specify Part No. x Keyway x Finish (e.g. 1000-118-A01 x L4 x 626).

VR Indicates function is available with ML2000VR lockset.

*69 function is not offered with ML2000VR.

**Deadbolt function require A61 cam.

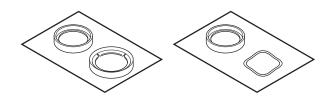
The warranty on Corbin Russwin products becomes void if the product is modified in any way, regardless of whether the modifications causes or contributes to any alleged defect. If a Corbin Russwin product is modified it may no longer meet industry certification and quality control standards applicable to the original product and is no longer a genuine Corbin Russwin product.



For Standard Cylinder in ML2000 Series Locksets and Mortise Exit Devices with Sectional Trim

NOTES

- There is no Corbin Russwin configuration which requires 1-3/8" cylinders in a double cylinder function. Collars for this combination are shaded and are referenced only for other manufacturer's cylinders.
- 2. The V-escutcheon is not available for 1-3/8" doors, so that configuration is not in this table.
- 3. Double cylinder functions use the same collar on both sides, unless otherwise specified.



Application		Cylinder					
Door	Function	Trim	1" 5-Pin	1-1/8" 6-Pin Standard	1-1/4″ 6-Pin IC, 7-Pin, Hotel	1-3/8" Hotel IC	1-1/2" 7-Pin IC
		Sectional	253F97	605F43	447F43	609F36	609F37
		N escutcheon	253F97	253F97	605F43	605F43	609F37
		P escutcheon	253F97	610F01	447F43	609F36	609F37
		M escutcheon	253F97	253F97	605F43	609F36	609F37
	Single Cylinder	R escutcheon	none	447F42	610F01	447F43	609F36
		L escutcheon	none	447F42	610F01	447F43	609F37
1-3/8"		with V series indicator*	not available	none	447F41	447F41	447F42
Door		Sectional	605F43	609F36	609F37	609F38	609F38
		N escutcheon	605F43	447F43	609F36	609F37	609F37
		P escutcheon	610F01	447F43	609F36	609F37	609F37
		M escutcheon	610F01	447F43	609F36	609F37	609F37
	Double Cylinder	R escutcheon	610F01	447F43	609F36	609F37	609F37
		L escutcheon	610F01	447F43	609F36	609F37	609F37
		with V series indicator*	not available	447F41	447F42	610F01	447F43

*Used with both sectional and escutcheon trim

The warranty on Corbin Russwin products becomes void if the product is modified in any way, regardless of whether the modifications causes or contributes to any alleged defect. If a Corbin Russwin product is modified it may no longer meet industry certification and quality control standards applicable to the original product and is no longer a genuine Corbin Russwin product.



Application		Cylinder					
Door	Function	Trim	1" 5-Pin	1-1/8" 6-Pin Standard	1-1/4" 6-Pin IC, 7-Pin, Hotel	1-3/8" Hotel IC	1-1/2" 7-Pin IC
		Sectional	253F97	253F97	605F43	605F43	609F36
		N escutcheon	253F97	253F97	253F97	605F43	605F43
		P escutcheon	use longer cylinder	253F97	253F98	610F01	447F43
		M escutcheon	use longer cylinder	253F97	253F97	605F43	447F43
		R escutcheon	none	none	447F41	447F42	610F02
	Single Cylinder	T escutcheon	none	none	none	447F41	447F42
	Cymrucr	L escutcheon	none	none	447F41	447F42	610F02
		V escutcheon	none	none	none	700F53	700F53
		with V series indicator*	not available	none	none	none	447F41
1-3/4"		Sectional	253F97	610F01	447F43	609F37	609F37
Door		N escutcheon	253F97	253F97	605F43	447F43	609F36
		P escutcheon	447F41 x none	447F42	610F02	447F43	609F36
		M escutcheon	253F97 x none	253F97	605F43	447F43	609F36
		R escutcheon	197F34 x none	447F41	447F42	610F02	447F43
	Double Cylinder	T escutcheon	none	447F41	447F42	610F02	609F36
	Cylinder	L escutcheon	197F34 x none	447F42	610F01	447F43	609F36
		V escutcheon	none	none	700F53	700F53	705F92
		with V series indicator*	not available	none	447F41	447F41	447F42
		Sectional	253F97	253F97	253F97	605F43	605F43
		N escutcheon	use longer cylinder	253F97	253F97	253F97	605F43
		P escutcheon	none	use longer cyl.	253F97	447F42	610F01
		M escutcheon	none	use longer cyl.	253F97	253F97	605F43
		R escutcheon	none	none	none	447F41	447F42
	Single Cylinder	T escutcheon	use longer cylinder	use longer cyl.	none	none	447F41
	Cynnaer	L escutcheon	none	none	none	447F41	447F42
		V escutcheon	not available	none	none	none	700F53
2"		with V series indicator*	not available	use longer cyl.	none	none	447F41
2 Door		Sectional	447F41	253F97	605F43	447F43	609F36
		N escutcheon	447F41	253F97	253F97	605F43	447F43
		P escutcheon	447F41 x none	447F41 x none	447F42	610F02	447F43
		M escutcheon	253F97 x none	253F97 x none	253F97	605F43	447F43
		R escutcheon	none	197F34 x none	447F42	610F02	447F43
	Double Cylinder	T escutcheon	use longer cylinder	none	447F41	447F42	610F02
	Cymluel	L escutcheon	none	197F34 x none	447F42	610F02	447F43
		V escutcheon	not available	not available	none	not available	700F53
		with V series indicator*	not available	use longer cyl.	none	447F41	447F41

*Used with both sectional and escutcheon trim

The warranty on Corbin Russwin products becomes void if the product is modified in any way, regardless of whether the modifications causes or contributes to any alleged defect. If a Corbin Russwin product is modified it may no longer meet industry certification and quality control standards applicable to the original product and is no longer a genuine Corbin Russwin product.



Cylinders Collars - Standard

	Applica	ation			Cylinder		·
Door	Function	Trim	1" 5-Pin	1-1/8" 6-Pin Standard	1-1/4" 6-Pin IC, 7-Pin, Hotel	1-3/8" Hotel IC	1-1/2" 7-Pin IC
		Sectional	use longer cylinder	253F97	253F97	253F97	605F43
		N escutcheon	use longer cylinder	253F97	253F97	253F97	253F97
		P escutcheon	use longer cylinder	use longer cyl.	use longer cyl.	253F97	253F98
		M escutcheon	use longer cylinder	use longer cyl.	use longer cyl.	253F97	253F97
		R escutcheon	use longer cylinder	use longer cyl.	none	none	447F41
	Single Cylinder	T escutcheon	use longer cylinder	use longer cyl.	use longer cyl.	none	none
	Cymraer	L escutcheon	use longer cylinder	use longer cyl.	none	none	447F41
		V escutcheon	none	none	none	none	none
2-1/4"		with V series indicator*	not available	use longer cyl.	use longer cyl.	none	none
Door		Sectional	447F41	447F41	253F97	605F43	447F43
		N escutcheon	use longer cylinder	447F41	253F97	253F97	605F43
		P escutcheon	use longer cylinder	447F41 x none	447F41 x none	447F42	610F02
		M escutcheon	use longer cylinder	253F97 x none	253F97 x none	253F97	605F43
	Double	R escutcheon	use longer cylinder	none	197F34 x none	447F42	610F02
	Cylinder	T escutcheon	use longer cylinder	none	none	447F41	447F42
		L escutcheon	use longer cylinder	none	197F34 x none	447F42	610F02
		V escutcheon	none	none	none	none	none
		with V series indicator*	not available	use longer cyl.	use longer cyl.	none	447F41

*Used with both sectional and escutcheon trim

The warranty on Corbin Russwin products becomes void if the product is modified in any way, regardless of whether the modifications causes or contributes to any alleged defect. If a Corbin Russwin product is modified it may no longer meet industry certification and quality control standards applicable to the original product and is no longer a genuine Corbin Russwin product.



Master Ring Collars for Master Ring Cylinders in ML2000 Series Locksets

Application			Cylinder				
Door	Function	Trim	1-1/8" Standard	1-1/4"	1-3/8" 7-Pin		
		Sectional	447F46	447F46	not avail.		
	Single Cylinder	N escutcheon	447F45*	447F46	447F46		
	Single Cylinder	M escutcheon	447F45*	447F46	not avail.		
1-3/8"		Sectional	not avail.				
	Double Cylinder	N escutcheon	447F46	use shorter cylinder	not avail.		
	Double Cylinder	M escutcheon	447F46				
		Sectional	447F45*	447F45*	447F46		
	Single Cylinder	N escutcheon	447F44*	447F44*	447F45*		
	Single Cylinder	M escutcheon	447F44*	447F44*	447F45*		
1-3/4"		Sectional	447F46	use shorter cylinder	not avail.		
	Double Cylinder	N escutcheon	447F45*	447F46	447F46		
	Double Cylinder	M escutcheon	447F45*	447F46	not avail.		
		Sectional	447F44	447F45*	447F45*		
	Single Cylinder	N escutcheon	447F44	447F44*	447F44*		
	Single Cylinder	M escutcheon	none	447F44*	447F44*		
2"		Sectional	447F45*	447F46	not avail.		
	Double Cylinder	N escutcheon	447F44	447F45*	447F46		
	Double Cylinder	M escutcheon	447F44 x none	447F45*	447F46		
		Sectional	447F44	447F44	447F45*		
	Single Cylinder	N escutcheon	use longer cylinder	447F44	447F44*		
	Single Cylinder	M escutcheon	use longer cylinder	none	447F44*		
2-1/4"		Sectional	447F44	447F45*	447F46		
	Deviale Culieda	N escutcheon	447F44	447F44	447F45*		
	Double Cylinder	M escutcheon	447F44 x none	447F44 x none	447F45*		

*ML2042 and ML2055 require 447F46

The warranty on Corbin Russwin products becomes void if the product is modified in any way, regardless of whether the modifications causes or contributes to any alleged defect. If a Corbin Russwin product is modified it may no longer meet industry certification and quality control standards applicable to the original product and is no longer a genuine Corbin Russwin product.



Conventional Cylinder

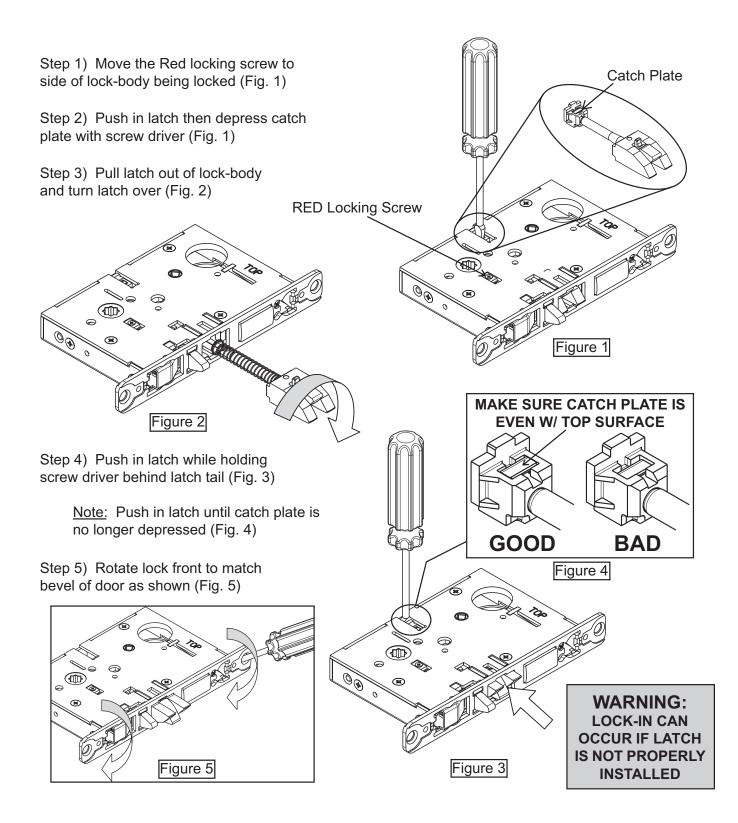
Application		Cylinder			
Door	Function	1" 6-Pin std.	1-1/8" 7-Pin Std.	1-1/4"	
1-3/8"	Single Cylinder	370F29	252F82	Use Shorter Cylinder	
1 7/4 1	Single Cylinder	none	370F29	370F31	
1-3/4"	Double Cylinder	370F31	252F82	Use Shorter Cylinder	
2.1	Single Cylinder	none	none	370F29	
2"	Double Cylinder	none	370F31	252F82	
2 1 / 4 11	Single Cylinder	Use Longer Cylinder	none	none	
2-1/4"	Double Cylinder	none	none	370F31	

Master Ring

Application		Cylinder			
Door	Function	1" 6-Pin std.	1-1/8" 7-Pin Std.	1-1/4"	
1-3/8"	Single Cylinder	370F35	370F35	Use Shorter Cylinder	
	Single Cylinder	none	370F33	370F35	
1-3/4″	Double Cylinder	370F35	370F35	Use Shorter Cylinder	
2."	Single Cylinder	none	none	370F33	
2″	Double Cylinder	370F33	370F35	370F35	
2-1/4"	Single Cylinder	Use Longer Cylinder	none	none	
	Double Cylinder	none	370F33	370F35	

The warranty on Corbin Russwin products becomes void if the product is modified in any way, regardless of whether the modifications causes or contributes to any alleged defect. If a Corbin Russwin product is modified it may no longer meet industry certification and quality control standards applicable to the original product and is no longer a genuine Corbin Russwin product.





The warranty on Corbin Russwin products becomes void if the product is modified in any way, regardless of whether the modifications causes or contributes to any alleged defect. If a Corbin Russwin product is modified it may no longer meet industry certification and quality control standards applicable to the original product and is no longer a genuine Corbin Russwin product.



The ASSA ABLOY Group is the global leader in access solutions. Every day, we help billions of people experience a more open world.

ASSA ABLOY Opening Solutions leads the development within door openings and products for access solutions in homes, businesses and institutions. Our offering includes doors, frames, door and window hardware, locks, perimeter fencing, access control and service.



ASSA ABLOY

For additional information, contact your ASSA ABLOY Door Security Solutions sales consultant or visit **www.corbinrusswin.com.**

In U.S.

Corbin Russwin Architectural Hardware 225 Episcopal Road Berlin, CT 06037 Phone: 800-543-3658 Fax: 800-447-6714 www.corbinrusswin.com

In Canada

ASSA ABLOY Door Security Solutions Canada 160 Four Valley Drive Vaughan, Ontario Canada L4K 4T9 Phone: 800-461-3007 Fax: 800-461-8989 www.assaabloydss.ca



MicroShield[®]

As part of their promise to provide innovative solutions to their customers, certain ASSA ABLOY Group brands offer the MicroShield* technology, registered with the EPA and FDA. MicroShield* is a silver-based antimicrobial coating designed to inhibit the growth of bacteria. MicroShield* is a registered trademark of Yale Security Inc., an ASSA ABLOY Group company.

Corbin Russwin is a brand associated with ASSA ABLOY Access and Egress Hardware Group, Inc., an ASSA ABLOY Group company. Copyright © 2000-2019, ASSA ABLOY Access and Egress Hardware Group, Inc. All rights reserved. Reproduction in whole or in part without the express written permission of ASSA ABLOY Access and Egress Hardware Group, Inc. is prohibited. Patent pending and/or patent www.assaabloydss.com/patents.