
## **Long Range Proximity Sensor**



Note: The product images shown may change over time as products are updated.

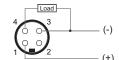
# Part Number LCM2-3040P-BRU4

### Features

Inductive Proximity Sensors are used in a wide variety of manufacturing operations where a metal target needs to be sensed. HTM Sensors inductive proximity sensors have a Lifetime Warranty, a CSA or UL approval, and a huge inventory for sameday shipping. For tougher applications where the sensors need more range to stay out of harm's way, or to withstand high temperatures, weld spatter, chemical exposure, oil or other rough environments, HTM Sensors has the widest range of proximity sensors on the market.

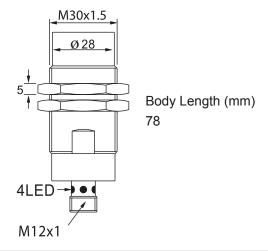
#### Connection

- 1 Brown 2 - Not Used 3 - Blue
- 3 Blue 4 - Black





#### **Dimensions**



_			
	hn	100	ししつきつ
166		ıva	l Data

	Tooliilloai Bata		
	Body Style	Cylindrical	
	Sensor Housing Material	Chrome Plated Brass	
	Sensor Face Material	PBT Plastic	
	Mounting Style	Unshielded	
	Diameter	30 mm Threaded	
	Sensing Range:	40 mm Range	
	Output Type:	PNP Output	
	Output Function	Normally Closed Output	
	Connection	4-Pin Connector	
	Connector Type	M12x1 Quick-Connect	
	Operating Voltage	10-30 VDC	
	Switching Frequency	100 Hz	
	Operating Temperature	-25 °C – +70 °C	
	Current Consumption	<10 mA	
	IP Rating:	IP67	
	EMC Rating	RFI>3V/m / EFT>1kV / ESD>4Kv (contact)	
	Shock Rating:	IEC 60497-5-2 Part 7.4.1&7.4.2	
	Short Circuit Protected	Yes	
	Reverse Polarity Protected	Yes	
	Max Current	200 mA	
	Leakage Current	<0.01 mA	
	Surge Current	-	
	Response Time	1 ms/1 ms	
	Hysteresis	<15%(Sr)	
	Overload Trip Point	≥220 mA	
	Weld Field Immune	No	
	Weld Spatter Resistant	No	
	Body Length (mm)	78	

