
## **Inductive Proximity Sensor**



Note: The product images shown may change over time as products are updated.

# **Part Number**

#### **FCM1-1805C-BRU4Y**

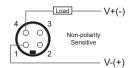
#### **Features**

Inductive Proximity Sensors are used in a wide variety of manufacturing operations where a metal target needs to be sensed. HTM Sensors inductive proximity sensors have a Lifetime Warranty, a CSA or UL approval, and a huge inventory for sameday shipping. For tougher applications where the sensors need more range to stay out of harm's way, or to withstand high temperatures, weld spatter, chemical exposure, oil or other rough environments, HTM Sensors has the widest range of proximity sensors on the market.

#### Connection

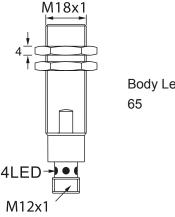
- 1 Brown
- 3 Not Used







### **Dimensions**



Body Length (mm)

		_ =		 - 1 -
-	cn	nı	$\sim$	)ata

	Tooliilloai Bata	
	Body Style	Cylindrical
	Sensor Housing Material	Chrome Plated Brass
	Sensor Face Material	PBT Plastic
	Mounting Style	Shielded
	Diameter	18 mm Threaded
	Sensing Range:	5 mm Range
	Output Type:	DC 2-Wire Output
	Output Function	Normally Closed Output
	Connection	4-Pin Connector
	Connector Type	M12x1 Quick-Connect
	Operating Voltage	10-60 VDC
	Switching Frequency	1 KHz
	Operating Temperature	-25 °C – +70 °C
	Current Consumption	-
	IP Rating:	IP67
	EMC Rating	RFI>3V/m / EFT>1kV / ESD>4Kv (contact)
	Shock Rating:	IEC 60497-5-2 Part 7.4.1&7.4.2
	Short Circuit Protected	Yes
	Reverse Polarity Protected	Yes
	Max Current	100 mA
	Leakage Current	<0.8 mA
	Surge Current	-
	Response Time	0.2 ms/0.2 ms
	Hysteresis	<15%(Sr)
(	Overload Trip Point	>120 mA
	Weld Field Immune	No
	Weld Spatter Resistant	No
	Body Length (mm)	65

