
### **Extended Range MetalHead™ Proximity** Sensor



Note: The product images shown may change over time as products are updated.

# **Part Number**

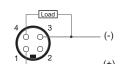
## ECS2-3025P-BRU4

#### **Features**

Inductive Proximity Sensors are used in a wide variety of manufacturing operations where a metal target needs to be sensed. HTM Sensors inductive proximity sensors have a Lifetime Warranty, a CSA or UL approval, and a huge inventory for sameday shipping. For tougher applications where the sensors need more range to stay out of harm's way, or to withstand high temperatures, weld spatter, chemical exposure, oil or other rough environments, HTM Sensors has the widest range of proximity sensors on the market.

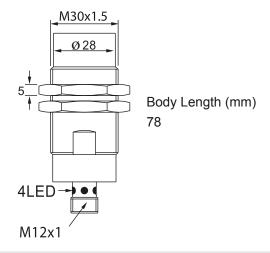
#### Connection

- 1 Brown
- 2 Not Used 3 Blue 4 - Black





#### **Dimensions**



Ted			

Body Style	Cylindrical		
Sensor Housing Material	Stainless Steel SUS303		
Sensor Face Material	1-Piece Stainless Steel		
Mounting Style	Unshielded		
Diameter	30 mm Threaded		
Sensing Range:	25 mm Range		
Output Type:	PNP Output		
Output Function	Normally Closed Output		
Connection	4-Pin Connector		
Connector Type	M12x1 Quick-Connect		
Operating Voltage	10-30 VDC		
Switching Frequency	100 Hz		
Operating Temperature	-25 °C – +70 °C		
Current Consumption	<10 mA		
IP Rating:	IP68		
EMC Rating	RFI>3V/m / EFT>1kV / ESD>4Kv (contact)		
Shock Rating:	IEC 60497-5-2 Part 7.4.1&7.4.2		
Short Circuit Protected	Yes		
Reverse Polarity Protected	Yes		
Max Current	200 mA		
Leakage Current	<0.01 mA		
Surge Current	-		
Response Time	1 ms/1 ms		
Hysteresis	<15%(Sr)		
Overload Trip Point	≥220 mA		
Weld Field Immune	No		
Weld Spatter Resistant	No		
Body Length (mm)	78		

