
Extended Range MetalHead™ Proximity Sensor



Note: The product images shown may change over time as products are updated.

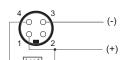
Part Number ECS2-0804N-ARU4-PTFE-100C

Features

Inductive Proximity Sensors are used in a wide variety of manufacturing operations where a metal target needs to be sensed. HTM Sensors inductive proximity sensors have a Lifetime Warranty, a CSA or UL approval, and a huge inventory for sameday shipping. For tougher applications where the sensors need more range to stay out of harm's way, or to withstand high temperatures, weld spatter, chemical exposure, oil or other rough environments, HTM Sensors has the widest range of proximity sensors on the market.

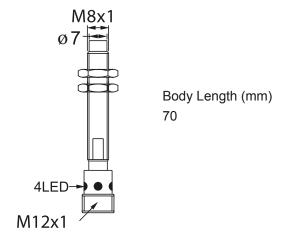
Connection

- 1 Brown 2 - Not Used
- 3 Blue 4 - Black





Dimensions



T-	_ _	:-		Da	4_
10	rn	nıc	ובי	112	тэ

	recilinear Bata			
	Body Style	Cylindrical		
	Sensor Housing Material	Stainless Steel SUS303		
	Sensor Face Material	1-Piece Stainless Steel		
	Mounting Style	Unshielded		
	Diameter	8 mm Threaded		
	Sensing Range:	4 mm Range		
	Output Type:	NPN Output		
	Output Function	Normally Open Output		
	Connection	4-Pin Connector		
	Connector Type	M12x1 Quick-Connect		
	Operating Voltage	10-30 VDC		
	Switching Frequency	1 KHz		
	Operating Temperature	-20 °C - +100 °C		
	Current Consumption	<10 mA		
IF	IP Rating:	IP68		
	EMC Rating	RFI>3V/m / EFT>1kV / ESD>4Kv (contact)		
	Shock Rating:	IEC 60497-5-2 Part 7.4.1&7.4.2		
	Short Circuit Protected	Yes		
	Reverse Polarity Protected	Yes		
L	Max Current	200 mA		
	Leakage Current	<0.01 mA		
	Surge Current	-		
	Response Time	0.2 ms/0.2 ms		
	Hysteresis	<15%(Sr)		
C	Overload Trip Point	≥220 mA		
	Weld Field Immune	No		
	Weld Spatter Resistant	Yes - SpatterGuard™ Coated		
	Body Length (mm)	70		

