
# Extended Range MetalHead™ Proximity Sensor



Note: The product images shown may change over time as products are updated.

## **Part Number**

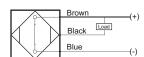
#### ECS1-0802N-B3S2

#### **Features**

Inductive Proximity Sensors are used in a wide variety of manufacturing operations where a metal target needs to be sensed. HTM Sensors inductive proximity sensors have a Lifetime Warranty, a CSA or UL approval, and a huge inventory for sameday shipping. For tougher applications where the sensors need more range to stay out of harm's way, or to withstand high temperatures, weld spatter, chemical exposure, oil or other rough environments, HTM Sensors has the widest range of proximity sensors on the market.

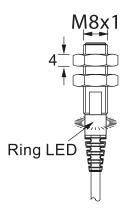
#### Connection

#### **NPN Normally Closed**





### **Dimensions**



Body Length (mm) 30

# **Technical Data**

Cylindrical
Stainless Steel SUS303
1-Piece Stainless Steel
Shielded
8 mm Threaded
2 mm Range
NPN Output
Normally Closed Output
Pre-Three Wired Cable Connect
Cable
10-30 VDC
2 KHz
-25 °C – +70 °C
<10 mA
IP68
RFI>3V/m / EFT>1kV / ESD>4Kv (contact)
IEC 60497-5-2 Part 7.4.1&7.4.2
Yes
Yes
200 mA
<0.01 mA
-
0.1 ms/0.1 ms
<15%(Sr)
≥220 mA
No
No